

MATS CENTRE FOR OPEN & DISTANCE EDUCATION

Nutrition for Health

Bachelor of Science Semester - 1





GEC

Nutrition for Health MATS University

Nutrition for Health CODE:ODL/MSS/BSCB/107

	Page No.	
М	ODULE I: BASIC CONCEPTS IN FOOD AND NUTRITION	
Unit 1	Basic Terms Used in Study of Food and Nutrition	1
Unit 2	Understanding Relationship Between Food, Nutrition	9
	and Health	
	MODULE II: NUTRIENTS	
Unit 3	Lipids, Carbohydrates, and Proteins: Comprehensive	20
	Overview	
Unit 4	Milk & Milk products and Food Groups	33
Unit 5	Metabolic Syndrome: Understanding Metabolic	38
	Complexity	
Unit 6	Vitamins and Their Types	54
	Minerals: Calcium, Iron, Iodine and Zinc	81
	MODULE III: FOOD ADULTERATION	
Unit 7	PFA Definition of Food Adulteration	115
Unit 8	Food Laws, Regulations and Standards Disorders	138
	through Repetitive DNA Variations	
MODUL	LE IV: NUTRITIONAL PROBLEMS, AND RELATED	
	NUTRITION PROGRAMMES	
Unit 9	Definition of Aetiology	152
Unit 10	National Nutrition Policy and Programmes	198
Reference	199-200	

COURSE DEVELOPMENT EXPERT COMMITTEE

- 1. Prof. (Dr.) Vishwaprakash Roy, School of Sciences, MATS University, Raipur, Chhattisgarh
- 2. Dr. Prashant Mundeja, Professor, School of Sciences, MATS University, Raipur, Chhattisgarh
- 3. Dr. Sandhyarani Panda, Professor, School of Sciences, MATS University, Raipur, Chhattisgarh
- 4. Mr. Y. C. Rao, Company Secretary, Godavari Group, Raipur, Chhattisgarh

COURSE COORDINATOR

Dr. Prashant Mundeja, Professor, School of Sciences MATS University, Raipur, Chhattisgarh

COURSE / BLOCK PREPARATION

Dr. Siddhartha Kumar, Assistant Professor, School of Sciences, MATS University, Raipur, Chhattisgarh

March, 2025

FIRST EDITION: 2025 ISBN: 978-93-49916-35-7

@MATS Centre for Distance and Online Education, MATS University, Village- Gullu, Aarang, Raipur- (Chhattisgarh)

All rights reserved. No part of this work may be reproduced or transmitted or utilized or stored in any form, by mimeograph or any other means, without permission in writing from MATS University, Village- Gullu, Aarang, Raipur-(Chhattisgarh)

Printed & Published on behalf of MATS University, Village-Gullu, Aarang, Raipur by Mr. Meghanadhudu Katabathuni, Facilities & Operations, MATS University, Raipur (C.G.)

Disclaimer-Publisher of this printing material is not responsible for any error or dispute from contents of this course material, this completely depends on AUTHOR'S MANUSCRIPT. Printed at: The Digital Press, Krishna Complex, Raipur-492001(Chhattisgarh)

COURSE DEVELOPMENT EXPERT COMMITTEE

- 1. Prof. (Dr.) Ashish Saraf, HoD, School of Sciences, MATS University, Raipur, Chhattisgarh
- 2. Prof. (Dr.) Vishwaprakash Roy, School of Sciences, MATS University, Raipur, Chhattisgarh
- 3. Dr. Prashant Mundeja, Professor, School of Sciences, MATS University, Raipur, Chhattisgarh
- 4. Dr. Sandhyarani Panda, Professor, School of Sciences, MATS University, Raipur, Chhattisgarh
- 5. Mr. Y. C. Rao, Company Secretary, Godavari Group, Raipur, Chhattisgarh

COURSE COORDINATOR

Dr. Prashant Mundeja, Professor, School of Sciences, MATS University, Raipur, Chhattisgarh

COURSE / BLOCK PREPARATION

Dr. Siddhartha Kumar, Assistant Professor, School of Sciences, MATS University, Raipur, Chhattisgarh

March, 2025

FIRST EDITION: 2025 ISBN: 978-93-49916-35-7

@MATS Centre for Distance and Online Education, MATS University, Village-Gullu, Aarang, Raipur- (Chhattissgarh)

All rights reserved. No part of this work may be reproduced or transmitted or utilized or stored in any form, by mimeograph or any other means, without permission in writing from MATS University, Village- Gullu, Aarang, Raipur-(Chhattisgarh)

Printed & published on behalf of MATS University, Village-Gullu, Aarang, Raipur by Mr. Meghanadhudu Katabathuni, Facilities & Operations, MATS University, Raipur (C.G.)

Disclaimer-Publisher of this printing material is not responsible for any error or dispute from contents of thiscourse material, this is completely depends on AUTHOR'S MANUSCRIPT. Printed at: The Digital Press, Krishna Complex, Raipur-492001(Chhattisgarh).

Acknowledgements

The material (pictures and passages) we have used is purely for educational purposes. Every effort has been made to trace the copyright holders of material reproduced in this book. Should any infringement have occurred, the publishers and editors apologize and will be pleased to make the necessary corrections in future editions of this book.

MODULE INTRODUCTION

Course has four modules. Under this theme we have covered the following topics:

topies.		
S. No.	Module No.	Unit No.
01	Module 01	BASIC CONCEPTS IN FOOD AND NUTRITION
02	Module 02	NUTRIENTS
03	Module 03	FOOD ADULTERATION
04	Module 04	NUTRITIONAL PROBLEMS, AND RELATED NUTRITION PROGRAMMES

These themes of the Book discuss about Nutrition for health, explored concepts like food, nutrients, health, nutrients related diseases, and health programs. This book is designed to help you think about the topic of the particular CHAPTER.

We suggest you do all the activities in the CHAPTERs, even those which you find relatively easy. This will reinforce your earlier learning.

Notes

MODULE-1

BASIC CONCEPTS IN FOOD AND NUTRITION

1.0 OBJECTIVES

- To explain the different types and functions of food, including psychological, socio-cultural, and physiological roles.
- To differentiate between normal nutrition and malnutrition and understand their effects.

UNIT 01. Basic terms used in study of food and nutrition

Food is the complex web of biology, culture and human experience that goes well beyond the mere consumption of nutrients. From the earliest days of human civilization to the intricate global culinary tapestry of the modern world, food has played a vital role in human survival, social interaction, and cultural identity. Food is a poetic science and a scientific poetry, both the substance of biological imperative and an ever-changing medium for creative expression, social connective tissue, and personal, interpersonal and collective narrative. Food, at its most primal biological form, functions as a vital driving force behind survival. When it comes to nutrition, every living organism needs an ongoing supply of not the same nutrients, but a set of nutrients to keep cells running, to keep generating energy, to sustain growth, to replace tissues, and ultimately to keep alive. The human body is a highly sophisticated system that requires various macro and micro-nutrients from what we consume. Proteins create components of cells and enzymes, carbohydrates yield fast and easy energy stores, while fats have a range of vital roles from hormone synthesis to cellular membrane maintenance and storing long-term energy reserves. Vitamins and minerals as micro-nutrients are just as important in their roles supporting metabolism, immune function, and physiological homeostasis.

Our evolutionary history with nutrition attests to the incredible adaptability of our species. These are not what humans are built to eat, but our body allows us to eat these things, and it is this dietary **flexibility-that bascheen a key advantage/insurvival**,

BASIC CONCEPTS IN FOOD AND NUTRITION

1



enabling human populations to flourish under extreme environmental conditions, from arctic tundras to tropical rainforests. Hunter-gatherer societies had highly developed knowledge about local ecosystems, including what plants were safe to eat, what animals could be hunted, and how to prepare and store food to See, the thing is that by domesticated plants, by survive lean times. domestication of live stock, human societies could set up a muchmore stable system of food production, support much larger population densities, create much more complicated social structures. Wheat, rice, and corn grew to be essential to human civilization, leading to the establishment of permanent settlements, a greater concentration of specialized labor, and more complex cultural and technical development. The other important aspect of human nutritional evolution is the preparation and cooking of food. By gaining controlled use of fire and developing cooking techniques, human dietary possibilities were greatly expanded. Getting us access to nutrients is just one of the many functions of cooking. For one, heat treatment can neutralize potentially harmful microorganisms, as well as break down complex molecular structures to make certain foods easier to digest and, in some cases, generate entirely new flavor profiles and sensory experiences. Cooking essentially changed foods from raw forms into products with more nutrition and, related to that, safer, and it gave a major evolutionary advantage to human populations."

Food traditions are perhaps one of the liveliest expressions of cultural diversity. Regardless of context, all human societies have developed unique ways of growing, preparing, consuming, and disposing of food that address local environmental conditions, historical experiences, religious beliefs, and social values. Cuisines are dynamic archives of cultural knowledge materializing within complex intersections between human societies and their local ecologies. Conventional food practices frequently embedded sophisticated nature knowledge of local botanicals, animal behavior, seasonal rhythms, and sustainable resource management. Psychological and emotional aspects of food are so much more complex than replenishing nutrient pools. Eating is an intensely sensory and emotional experience that activates complex neurological and hormonal responses. Sensations of deliciousness are evolutionary adaptations that reward eating food rich in what your body craves to promote survival when food was scarce. Comfort foods, for example, can be tied to intense emotional memories and act as a form of psychological comfort, linking people to their own and society's history. There is a strong connection between socializing and eating. Shared meals are one of the most basic mechanisms for developing and sustaining social bonds throughout human societies. Whether at small family dinners or large ceremonial feasts, communal eating practices provide a vehicle for communication, reinforcement of social hierarchies, occasions for life milestones and platform for cultural transmission. Food sharing is not simply an act of providing nourishment; it is one expression of an innate need for hospitality and kinship. Food relationships have been profoundly transformed by globalization over the past century. With advances in transportation, agricultural technology, and global trade, there are opportunities for culinary exchange and diversity the like of which has never been seen before in human history. With easy access to food ingredients and culinary techniques from all corners of the world, exciting fusion cuisines and culinary crossbreed innovations abound. On the other hand, this globalization can come with a few issue, from the homogenization of food cultures to the disruption of traditional agriculture.

The modern food landscape is a full-sensory experience of astounding contradictions. Tightly mechanized systems of industrial food production (Katz & Lichtenstein 2016) have vastly expanded availability of food around the world at the same time as population growth has accrued at duration and scale never seen before (BPS 2020). Modern agricultural technologies such as genetic modification, precision agriculture and complex irrigation techniques have allowed humans to produce food in quantities that were not previously possible. But these very systems pose important ethical, environmental and health questions about sustainability, ecological effects and nutritional value. The science of nutrition is still refining our understanding of the role food plays in human health. Research





increasingly shows the strong relationships between dietary patterns and physiological outcomes over time. Chronic diseases like obesity, hypertension, diabetes, cardiovascular disorders, and certain cancers were previously thought to only have a connection with nutrition. This realization has triggered world wide discussions on dietary guidelines, population health policies, and personaldietary decisions. The relevance of food systems to environmental sustainability is being examined in this modern era. Other approaches such as regenerative agriculture, permaculture and local food production aim to forge more environmentally harmonious food systems that sustain both human nourishment and ecological well-being. These approaches treat food production as an active engagement of human societies with wider networks of ecology. Food of the Future Tech Innovations and changing environmental conditions will shape what we grow and eat. Technologies such as cellular agriculture, vertical farming, plant-based protein substitutes, and precision nutrition could shape the future of global food security. These innovations are embodiments of human creativity, finding alternative ways to satisfy our food-related needs as we addressfundamental global challenges.

Indigenous food systems have incredible wisdom to offer when it comes to sustainable and holistic systems of nutrition. Many traditional cultures have developed elaborate knowledge systems that frame food not as a commodity, but as a sacred relationship between humans, plants, animals and larger ecological systems. These ways of knowing offer more than alternatives to the industrial food paradigm of extraction; they are rather epistemologies of reciprocity, respect, and persistence of relation — even at the potential cosmic expense of humans. Food inequity is still a major global challenge. In a world with never before witnessed capability for food production, hundreds of millions suffer from chronic malnutrition and food insecurity. Such inequalities mirror the underlying socio-economic systems, politics, environment, and history which have led to these disparities. Solutions to food injustice require systemic solutions

rather than quick fix approaches to food and nutrition. The experience of food is sensory in nature, and taste does not tell the entire story. The holistic experience of taste goes beyond organoleptic perceptions and includes smell, texture, visual and auditory presentation. We just have a bunch of neurons sitting there in places they have not evolved to and when they say 'food' we have a multi-sensory experience and Neurophysiology is already complex enough and amply respects the interactions of individual sensory inputs, but it hits you only with primitive orientations for taste, touch and smell; the neuroscientific aspect is one and a very small part of a bigger picture where culture already conditioned our values and scopes on environmental variety. Food's transcendent potential has long been a part of religious and spiritual traditions. Indeed, numerous spiritual practices include elaborate dietary customs, fasting traditions, and ritualistic food preparation techniques. These practices typically enact complex structures for nurturing mindfulness, selfdiscipline, and community spiritual identity. Food as a medium for expressing deep philosophical, and metaphysical perspectives. Culinary arts are a most impressive area of human creativity. Innovations also take place through the ongoing processes of making engendered by professional chefs, home cooks, and others inspired by diverse cultural traditions, personal experiences, and the possibilities of technology. Through intricate dishes, cooking transcends the mere act of preparing food and becomes an act of artistry, a medium of intercession whereby one conveys cultural backgrounds, personal stories, and aesthetic dispositions.

To comprehend food, one must recognize its foundational position in the human experience. It is at once a biological imperative, a cultural product, a form of social signaling, an economic commodity and a source of visceral personal pleasure and connection. Our relationship with food will remain ever-evolving as long as human societies adapt to different environmental, technological, and social landscapes. Food Classification: There are multiple approaches to classifying food. Scientific way, foods are usually grouped

Notes



according to their nutritional content, their source, and their chemical structure. Common food groups are: carbohydrates, proteins, fats, fruits, vegetables, grains, dairy, and protein sources diverse in plant and animal origins. Fats often get a bad rap but are vital in hormone production, cell membrane structure and energy storage. Botanically, food is classified into fruits, vegetables, grains, legumes, nuts and seeds. Each and diminished psychological resilience.

Socio-Cultural Functions

Food estimation goes well beyond the only dietary capacity as it is a significant methods for social correspondence, social articulation and merciless production. Each culture forms its own culinary tradition that reflects historical experiences, geographical limitations, available resources and shared values. It is said that meals aren't just the simple digestion of nutrients; they are complex social rituals that promote bonding, communication, and community integration. Food preparations that carry different symbolic meanings will invariably play a part in cultural celebrations and ceremonies. Distinctive culinary traditions around weddings, religious festivals, harvest celebrations and familial gatherings often reinforce social ties and pass cultural knowledge across generations. The act of preparing, sharing, and consuming food itself becomes through-line for narratives in which communities preserve and transmit collective memory and heritage. Food doubles as a marker of class, economic development and personal identity. Food choices can also represent religious identity, economic status, ethical beliefs and personal values. Vegetarianism, for example, can be viewed as having symbolic meaning representing beliefs about animal rights, environmental conservation, or religious values. Luxury ingredients and elaborate meal preparations have historically signaled wealth and social standing, while simple, locally sourced ingredients reflected economic constraints and regional characteristics. Globalization of food system have also complicated socio-cultural food functions. Today, we live in such unprecedented culinary variety, with global traditions accessible for adoption by individuals. This cross-cultural sharing of food challenges conventional enclosures and enriches individual and collective experiences, shaping new hybrid identities that speak to an ever more mobile and interrelated world.



Physiological Functions

Food performs vital physiological functions critical for human survival and proper functioning at its most basic level. Food supplies the energy required to sustain physical activity through macronutrients(fats, proteins, carbohydrates). These nutrients are metabolized to produce adenosine triphosphate (ATP), the cellular energy currency that fuels almost all biological processes. Dietary protein sources provide us with essential amino acids, which are required for growth, cellular regeneration, and proper immune function. Adequate protein intake is essential for the body to synthesize proteins, in repairing damaged tissue and generating protective immune responses.

Vitamins aid in enzymatic reactions, support metabolic pathways, and help maintain normal cellular functions. Relevant minerals include calcium, iron and zinc, all of which are vital to the health of our bones, transportation of oxygen and activation of enzymes needed in flight, as well as countless metabolic regulations. Deficiency or insufficient intake of these micronutrients can result in severe physiological disturbances and health issues. Water is oftentaken for granted as a nutrient, yet it plays many vital physiological roles.

Connotation of Nutrition / Definition of Nutrition

Nutrition is a broad field of science that studies the relationship between diet, physiology, and health. Its scope includes the study of nutrients, metabolic pathways, their interactions, and effects on individuals and populations. Nutrition deals not just with food intake but with how dietary components are absorbed, used and transformed into energy and structural components of living organisms. Nutrition is not just a science of nutrient, it is the incorporation of what we eat into life. Nutritions and dieticians examine food not only for its chemical structure but for its systemic effects on human growth, development, disease prevention and general wellbeing.

Modern nutritional science takes a holistic view, acknowledging that maintaining optimal nutrition is about more than just taking in enough nutrients. It take into account personal differences in metabolism, genetic factors, personal habits, and



various external factors that affect nutrition needs and the way nutrients produce their effects. Currently, personalized nutrition is an emerging novel field focusing on developing tailored dietary recommendations that take into consideration an individual's genetic profile, metabolic features, as well as personal health issues.

Normal Nutrition vs Malnutrition

Normal nutrition is a condition where an individual constantly takes adequate food that provides all the vital nutrients. This includes adequate intakes of macronutrients and micronutrients that enable optimal physiological and psychological functioning. Adequate energy intake, growth and development, immune system resistance, and homeostasis are ensured by normal nutrition. A healthy diet in general means a combination of different food groups in the right proportions to fulfill dietary requirements. These guidelines take into account common variables such as age, sex, physical activity participation and the presence of particular physiological states (e.g. pregnancy or chronic disease). For example, while quantitative nutrient intake is important, balanced nutrition involves qualitative considerations of food sources, preparation methods, and individual metabolic responses. Malnutrition is a complicated nutritional disorder, which can be defined as an incomplete or imbalanced nutrient intake with impairment of physiological functions. This pathology appears as multiple forms too; undernutrition (i.e. deficient caloric and qualitative nutriments intake) or overnutrition (i.e. excessive intake giving rise to obesity and related metabolic diseases). Undernutrition mostly affects the population with food insecurity, poverty, and lack of access to nutritional resources. It results in growth stunting, compromised immune systems, cognitive deficits, and greater susceptibility to infectious illness.

On the contrary, overnutrition is an increasingly complex global health concern linked to a high-calorie consumption diet that consists predominantly of highly (ultra)processed and high-fat components. Interventions targeting only one part of the supply chain—dietary solutions—will not lead to sustainable outcome changes in malnutrition. You need to also address socioeconomic conditions, farming methods, food distribution systems, community education and traditional dietary cultures. Sustainable nutrition means ensuring the availability of diverse, nutrient-dense food sources and encouraging informed dietary choices within different environments. Modern nutritional studies are

ever more focused on prevention, with research dedicated towards exploring how beneficial eating patterns may also help to reduce disease risk and ensure optimal health over a lifetime of usage. Cutting-edge areas of research such as nutrigenomics developed into the complex interplay between specific nutrients and gene expression, paving the way for potentially tailored dietary approaches toboth enhance health and mitigate disease risk.

Food and nutrition is an ever-evolving, interdisciplinary science that breaks the mold of traditional scientific studies. Understanding food in this way will reveal the vast, intricate, and multi-dimensional functions of food for humans when observed psychologically, socio-culturally, and physiologically. Comprehending nutrition is more than biological necessity — one sees the power of food in connection to self, in connection to culture, in connection to the human experience as a whole.

UNIT 02. Understanding relationship between food, nutrition and health

Nutrition would be the basic pillar of human health and the comprehensive bridge between food and the physiology of the human body. Whether it comes from a plant or an animal, every morsel of food we consume holds a complex cocktail of macronutrients, micro nutrients and bio-active entities that engage in cross talkwith our cellular architecture, affecting everything from our short-term energylevel to our long-a delicate balance of nutrients to perform at its best. These nutrients are not simply absorbed and inert particles, but active members in anever-ongoing conversation between what we eat and how our bodies function. As the building blocks for tissues, enzymes, and hormones, proteins play an elemental role, while carbohydrates fuel energy for cellular functions. Ourphysiological systems utilize vitamins and minerals as acts of catalyst regulatorsand protective agents. Vitamin D, for example, is important for helping the bodyabsorb calcium and maintaining bone health, but it also helps to regulate theimmune system. Minerals such as zinc help with immune response, wound healing a nd DNA synthesis. Needless to say that balanced and intelligent micro-nutrient ingredients are so-essential and play a key role in each part of this multiple complex enter For Distance & Online Education, MATS University





wheal of life and Bharat Bhumi – the land of light, energy, and vitality that can live, and ignite life, unleash exponentially billions of life force with full potential — for abundant supreme prosperity and happiness or a dark abyss of destruction.

However, modern scientific investigations increasingly unveil the complex and significant relationships between what we eat and our health, reminding us that what we ingest has consequences beyond satiety. Numerous epidemiological and longitudinal studies reinforce the indispensable role that nutrition has in preventing chronic disease, maintaining chronic disease health status, and in modulating our genetic expression through epigenetic phenomena. Nutrigenomics, a relatively new field, studies how certain nutrients can act differently based on our genomic profiles; as we learn more about this topic, companionship nutrition plans personalized to individual goals may become more and more advanced.

Nutrition has gone from focusing on calories and certain food groups to a more thorough understanding of various metabolic pathways and their obverse interactions with one another. The notion of food as medicine has gained a lot of traction, with researchers and health care professionals recognizing that interventions through diet can be just as impactful as pharmaceutical medications at treating and preventing health conditions. Numerous chronic diseases like diabetes, cardiovascular diseases, and specific types of cancer, have significant connections to nutrition, highlighting the disease-preventing capabilities of smart food choices.

It notes that factors affecting individual health are a web of genetic predispositions, exposures, choices, psychological states, and social interactions. For one thing, modern health paradigms focused on holistic wellness have long understood the interrelated nature of various dimensions of health. Nutrition serves as a fundamental mechanism through which these various health dimensions can support and connect each other in this holistic framework.

Physical Health: Nutritional Integrity in Physical Form

The physical health dimension is the most well-known aspect of human well-being, in which the body is functioning at total capacity, free of disease and capable of performing

at a high level. At the most basic level, nutrition is the number one component of physical health as it provides the building blocks you need for cellular upkeep, immune activity, metabolism, and all the functions necessary for physiological resurrection. The composition and quality of our diet dictate the structural integrity, energy, and ability of our body to thwart and fight various health challenges. One of those complex metabolic processes in the body well illustrates how this interplay between nutrition and physical health works. Macronutrients such as proteins are needed in the reconstruction of muscles, tissues, and the production of enzymes. Carbs are the predominant source of energy for cellular function and fats are necessary for hormone production, the structure of cellular membranes and energy storage. Micronutrients like vitamins and minerals serve as vital cofactors in countless biochemical reactions, promoting everything from bone density to immune system functionality. Well nourished bodies are better able to mount vigorous immune responses, recover from illness more quickly, and maintain general physiological resilience.

Mental Health: Nutritional Foundations of Cognitive and Emotional Well-Being

Maintaining mental health reflects a complex mechanism of interactions between psychological, neurologic, and biochemical processes, which are significantly altered by nutritional determinants. In recent years, new evidence on nutritional psychiatry has emerged illuminating a strong association between dietary patterns and mental health outcomes, in line with recent moves away from the orthodoxy of treating mental and physical health as separate entities. As one of our most energy-consuming organs, the brain depends on a calibrated nutrient supply for its cognitive performance, emotional regulation, and neuroplasticity. Certain nutrients have been recognized as crucial for brain health and cognitive function. Among other things, omega-3 fatty acids — especially docosahexaenoic acid (DHA) — are crucial for neuronal membrane structure and have also been linked to lower depression and cognitive decline risk. Folate, vitamin B12, B6, etc., are among the B-complex vitamins that are essential for neurobiological functions such as neurotransmitter synthesis and myelin formation, which directly impact your mood and cognition. Minerals like magnesium and zinc have been associated with the modulation of the stress response system and

Notes



neurological function. More significantly, though, the gut-brain axis is an intriguing neuronal communication channel that clarifies the intricate connection between mental health, digestive health, and nutrition. Trillions of bacteria make up the human microbiome, which mostly resides in the digestive tract and has a role in immunological response, inflammation, and neurotransmitter synthesis. By reducing the risk of anxiety, sadness, and other mental diseases, eating a diet that supports a diverse and healthy microbiota can also improve mental health. Conversely, healthful dietary patterns featuring whole foods, fruits and vegetables, lean proteins, and healthful fats have been associated with improved psychological health, decreased inflammation, and increased psychological resilience.

Social Health: Nutrition as a Shared and Cultural Experience

With food we do not only fulfill a biological need for nourishment, we also create a very potent social and cultural construct that allows us to connect, communicate and share experiences with others. Eating habits embody cultural identities, social customs, and a sense of common values, and function as the building blocks of unities of people and integration. Food security or nutritional equity are essential elements of social health, which is far more than individual eating. Access to healthy food is a necessary human right that has a real impact on community health, education and economic development. By doing so, you can help prevent malnutrition and food insecurity not only within certain groups but also among entire populations, and in doing so, intervene in the cycle where poverty is created, lost potential, and widespread health inequalities result from poverty-induced malnutrition — in turn leading to more poverty. The social life of food: Cultural approaches to nutrition provide valuable perspectives. Eating traditions and culinary practices are powerful tools for the preservation of culture and social cohesion. Far from being merely nutritional, these practices create a cultural transmission, a social atmosphere, and forge a collective identity. Food sharing is more profound than just sharing food, it is an essential human interaction that fosters emotional welfare and ties communities together. The new globalization of modernity has dramatically changed nutritional landscapes and has brought new challenges and new opportunities for better social



health. More food interconnections have broadened diets and provided access to nutritional wealth based on traditions from multiple corners of the earth. Nevertheless, it has also contributed to the global dissemination of processed foods, homogenized diets, and a potential loss of traditional nutritional practices, calling for a careful strategy to preserve nutritional culture.

Holistic Nutrition and Spiritual Wellness

effects on the human body and physical functioning are not simple. A balanced diet is a key pillar of human health, and gives the necessary building blocks needed for cell function, metabolism, energy, and sustaining the rest of body health. This complex interplay of nutrients, in harmony with the other systems and cycles within our anatomy, determines not only our well-being, but the overall quality of life we lead, across generations, conditions and lifestyle situations. Over time and with the progress of nutrition knowledge, more and more light has been shed by science on the astonishing complexity of nutritional needs that humans experience, with evidence mounting that the nutritional needs of Homo sapiens are not static, one-size-fits-all, but instead flow with the currents of a variety of different interacting factors.

Making Sense of Diet: Understanding Its Spectrum

Diet in current nutritional science is a complex term referring to the usual food and beverage that an individual or a community consumes. Food is more than nutrition; it has cultural, social, economic, and personal aspects that drive food choices and nutritional habits. The premise of eating in the modern world is one of a structured system of sustenance that adequately nourishes the body and aides in the maintenance of health over time. It recognizes that diet is multihierarchical, encompassing the complex interactions between food intake, genetics, environment, and health goals prescriptive to the individual. A healthy diet isn't based simply on calories-in-calories-out; it incorporates both qualitative aspects of nutrition, appreciating how the nutrient density, diversity and balance of one's diet can contribute to holistic well-being.



Guide to Nutrient Classification - A Step by Step Process

Nutrients are the fundamental chemical compounds that are needed by humans to survive, grow and maintain most bodily functions. Nutritional science broadly divides nutrients into macronutrients and micronutrients. This categorization relies on quantitative as well as qualitative aspects regarding these nutritional constituents in human dietary consumption.

The Structural and Energy-Providing Components: Macronutrients

Macronutrients are the building blocks of energy and structure for the human body. These nutrients are needed in relatively large amounts and fall into three main categories: carbohydrates, proteins and lipids (fats) Different macronutrients have their own specific and important functions in human physiology related to energy, hormones, metabolism and cell structure, among many others. Simple sugars—they break down into glucose and fructose—give you rapid energy, while complex carbohydrates provide sustained energy release and promote digestive health. Fiber is a non-digestible carbohydrate that regulates the integrity of the digestive system, maintains blood sugar levels, controls cholesterol levels, and can reduce cardiovascular disease..Lipids (fats) have many other critical roles in the body other than energy storage. These large molecules play crucial roles in building cell membranes, making hormones, providing thermoregulation, and helping with the absorption of fat-soluble vitamins.

Micronutrients: The Control and Protective Elements

While needed in smaller amounts, micronutrients are also essential to good health. These nutrients, primarily presented as vitamins and minerals, serve as catalysts, regulators, and protective agents in hundreds of physiological events. Fat-soluble vitamins have storage in body tissue, while water-soluble vitamins are rapidly metabolized and excreted. Each vitamin serves a specific purpose, whether that's in aiding vision, promoting bone health, facilitating energy metabolism, or enhancing immune responses.



The Functions of Nutrients

Production and metabolism of energy

Nutrients are our primary energy producers and metabolic helpers. Carbohydrates generate adenosine triphosphate (ATP) through glycolysis and cellular respiration, ATP being the universal currency of energy in cellular systems. The macronutrients fats and proteins can also be metabolized to generate energy, highlighting the dynamic nature of the human body in maintaining energetic homeostasis.

Structural Development & Maintenance

Micronutrients are crucial mediators for multiple physiological processes. NGS-Metabolism of vitamins and minerals and their function as cofactors in enzyme catalytic reactions. The immune system relies on minerals like zinc and selenium to effectively function, allowing the body to increase its defenses.

Hormonal and Neurological Management

Specific nutrients are directly involved in hormonal production and neurological functioning. Minerals such as iodine are required to produce thyroid hormone (which governs metabolic rate and energy expenditure).

Immunological Defense

Immunological responses depend fundamentally on nutrition. Proteins supply amino acids needed for antibody production, and vitamins and minerals help regulate immune cell activity. Vitamin D, for example, stimulates the differentiation of immune cells and dampens inflammatory responses. Knowledge of what you eat and the nutrients you consume are not as simple as black and white. It is the result of an intricate, evolving interplay among dietary consumption, personal physiology, and environmental factors. Such a diet also requires extensive knowledge, personalization and is subject to constant dynamic variations, as our physiological needs adapt. The science of nutritional value is constantly evolving, and the layers of knowledge about how our organs respond to different dietary components and how it all affects human health are becoming more complex. Personalized nutrition MATS Center For Distance & Online Education, MATS University



represents the way forward, focusing on precision-based solutions based on an individual's unique genetics, a range of metabolic variability, lifestyle factors, and specific health goals.

Nutrition for Health

SELFASSESSMENT QUESTIONS

Multiple Choice Questions (MCQs):

- 1. Which of the following is NOT a function of food?
- a) Physiological function
- b) Psychological function
- c) Socio-cultural function
- d) Mechanical function
- 2. What is the primary role of nutrition in the human body?
- a) Enhancing physical appearance
- b) Providing energy and supporting bodily functions
- c) Only controlling weight
- d) Improving taste perception
- 3. Which of the following best defines a balanced diet?
- a) Eating only plant-based foods
- b) Consuming an adequate amount of all essential nutrients in proper proportions
- c) Eating high-calorie foods frequently
- d) Avoiding all types of fats
- 4. Which of the following is a macronutrient?

a) Vitamins

b) Minerals

c) Proteins

d) Fiber

- 5. What is malnutrition?
- a) Eating too much junk food
- b) An imbalance in nutrient intake, leading to deficiencies or excesses
- c)Avoiding protein-rich foods
- d)A diet without carbohydrates
- 6. Which of the following is NOT a component of health?
- a) Physical health
- b) Economic health
- c) Mental health
- d) Social health
- 7. Which of the following nutrients provides the highest amount of energy per processes and promoting growth
- c) Repairing tissues
- d) Storing excess nutrients
- 9. What is the major function of proteins in the body?
- a) Providing energy
- b) Building and repairing body tissues

Notes



d) Hydrating cells

- 10. What is the definition of nutrition?
- a) The process of preparing food for consumption
- b) The process by which the body uses food for growth, maintenance, and energy
- c) A diet focused only on weight loss
- d) The science of cooking techniques

Short Answer Type Questions:

- 1. Define food and mention its types.
- 2. What are the three main functions of food?
- 3. Explain the concept of normal nutrition and malnutrition.
- 4. How does food contribute to psychological well-being?
- 5. What are the different dimensions of health?
- 6. How are nutrition and health interrelated?
- 7. Define a balanced diet and explain its importance.
- 8. What are macronutrients? Give examples.
- 9. What are micronutrients? Why are they important?
- 10. How does diet affect mental health?

Long Answer Type Questions:

1. Define food and explain its different functions, including psychological, sociocultural, and physiological aspects.



- 2. Discuss the relationship between food, nutrition, and health, highlighting their interdependence.
- 3. Explain the concept of health and describe its different components (physical, mental, social, and spiritual health).
- 4. What is malnutrition? Discuss its types, causes, and effects on human health.
- Define a balanced diet and discuss the essential components required for maintaining good health.
- 6. Differentiate between macronutrients and micronutrients, and explain their functions in the body.
- 7. How does poor nutrition impact physical and mental health? Provide examples.
- 8. Explain the role of proteins, carbohydrates, and fats in human nutrition.
- 9. Describe the importance of vitamins and minerals in maintaining overall health.
- Discuss the significance of a well-balanced diet in the prevention of lifestyle-related diseases.



20

MODULE-2

NUTRIENTS

2.0 OBJECTIVES

- To understand the functions, dietary sources, and health implications of lipids, carbohydrates, and proteins.
- To explore the nutritional significance of milk, milk products, and various food groups.
- To study essential minerals like calcium, iron, iodine, and zinc, including their dietary sources and health impacts.

Nutrients are essential chemical compounds that living organisms require for growth, maintenance, and various physiological functions. These critical components of nutrition play fundamental roles in human metabolism, cellular processes, energy production, and overall health maintenance. The three primary macronutrients - lipids, carbohydrates, and proteins - represent cornerstone elements of human nutrition, each possessing unique characteristics, functions, and metabolic pathways that are crucial for sustaining life.

UNIT 03. Lipids, Carbohydrates, and Proteins: Comprehensive Overview

Fundamental Functions of Lipids

These compounds serve multiple essential functions within the human body, extending far beyond mere energy storage. The primary physiological roles of lipids encompass energy preservation, structural integrity of cellular membranes, hormone production, thermal insulation, and protection of vital organs.

Energy Storage and Metabolism: Adipose tissue, composed primarily of triglycerides, serves as a long-term energy storage mechanism, enabling humans to maintain metabolic functions during periods of nutritional scarcity. During prolonged

fasting or intense physical activity, stored lipids are catabolized through betaoxidation, generating ATP and supporting continuous energy requirements.

Cellular Membrane Structure: Phospholipids constitute critical components of cellular membranes, forming bilayer structures that define cellular boundaries and regulate molecular transport. These specialized lipid molecules possess hydrophilic phosphate heads and hydrophobic fatty acid tails, creating a selectively permeable barrier that controls the passage of nutrients, waste products, and signaling molecules. The fluidity and integrity of cellular membranes depend significantly on lipid composition and configuration.

Hormone and Signaling Molecule Synthesis: Certain lipid classes, particularly sterols like cholesterol, serve as precursors for steroid hormone production. These hormones, including testosterone, estrogen, cortisol, and aldosterone, regulate numerous physiological processes such as metabolism, sexual development, stress response, and electrolyte balance. Eicosanoids, derived from essential fatty acids, function as potent signaling molecules involved in inflammatory responses, immune system modulation, and cardiovascular regulation.

Thermal Insulation and Organ Protection

Subcutaneous adipose tissue provides crucial thermal insulation, helping maintain consistent body temperature and preventing excessive heat loss. Additionally, strategically deposited fat layers surrounding vital organs offer mechanical protection, cushioning against physical trauma and mechanical stress.

Dietary Sources of Lipids

Lipids are obtained through diverse dietary sources, categorized into animalbased and plant-based origins. Understanding these sources helps individuals make informed nutritional choices and maintain balanced lipid intake.

Animal-Based Lipid Sources



NUTRIENTS



- Fish and seafood
- Whole milk
- Cheese
- Butter
- Eggs
- 2. Marine-Derived Lipids
 - Fatty fish (salmon, mackerel, sardines)
 - Fishoils
 - Marine algae

Plant-Based Lipid Sources

- 1. Nuts and Seeds
 - Almonds
 - Walnuts
 - Chia seeds
 - Flaxseeds
 - Sunflower seeds
 - Pumpkin seeds
- 2. Vegetable Oils
 - Olive oil
 - Coconut oil
 - Avocado oil

- Canola oil
- Sunflower oil
- 3. Plant-Based Whole Foods
 - Avocados
 - Olives
 - Coconut
 - Dark chocolate

Clinical Manifestations of Lipid Deficiency

Lipid deficiencies can manifest through various physiological and clinical symptoms, reflecting the multifaceted roles of these essential nutrients.

Hormonal Disruptions: Insufficient lipid intake can compromise steroid hormone production, potentially leading to:

- Reproductive system dysfunction
- Impaired sexual development
- Menstrual irregularities
- Reduced fertility
- Compromised stress response mechanisms

Immune System Complications

Inadequate essential fatty acid consumption may result in:

- Weakened immune responses
- Increased susceptibility to infections

Notes

NUTRIENTS



- Nutrition for Health
- Prolonged inflammatory reactions
- Reduced wound healing capacity

Neurological and Cognitive Impairments

Lipid deficiencies, particularly omega-3 fatty acids, can contribute to:

- Diminished cognitive function
- Increased risk of neurodegenerative disorders
- Potential mood disorders
- Reduced neural communication efficiency

Dermatological and Metabolic Manifestations

Insufficient lipid intake might present through:

- Dry, scaly skin
- Impaired skin barrier function
- Reduced hair and nail quality
- Slower metabolism
- Difficulty maintaining body temperature

Lipid Efficiency and Metabolic Considerations

Efficient lipid metabolism involves complex biochemical processes that transform dietary lipids into usable energy and functional compounds. Optimal lipid utilization depends on multiple factors, including genetic predisposition, overall diet, physical activity, and metabolic health.

2.2 Carbohydrates: Comprehensive Exploration

Fundamental Functions of Carbohydrates

Notes

Carbohydrates represent the body's primary and preferred energy source, playing pivotal roles in metabolic processes, cellular function, and physiological maintenance.

Primary Energy Provision: Carbohydrates serve as the most readily available energy substrate, rapidly converting into glucose to fuel cellular activities. During physical exertion, muscles preferentially utilize carbohydrate-derived glucose for immediate energy production.

Glycogen Storage and Metabolic Regulation: The liver and muscle tissues store excess glucose as glycogen, a complex polysaccharide that functions as a short-term energy reserve. This storage mechanism enables rapid glucose mobilization during increased metabolic demands, such as intense physical activity or prolonged fasting.

Protein Sparing and Metabolic Efficiency: Adequate carbohydrate consumption prevents protein catabolism for energy production. By providing sufficient glucose, carbohydrates allow proteins to perform their primary functions of tissue repair, enzyme production, and cellular structure maintenance.

Digestive and Immune System Support

Certain carbohydrate forms, particularly dietary fibers, contribute to:

- Maintaining gut microbiome health
- Promoting regular bowel movements
- Supporting immune system function
- Reducing inflammation
- Modulating cholesterol levels

Dietary Sources of Carbohydrates

NUTRIENTS



Carbohydrates are obtained from a wide range of food sources, categorized into simple and complex classifications based on their molecular structure and metabolic processing.

Simple Carbohydrate Sources

- 1. Fruits
 - Bananas
 - Apples
 - Berries
 - Oranges
 - Grapes
- 2. Dairy Products
 - Milk
 - Yogurt
 - Certain cheeses
- 3. Processed Foods
 - Table sugar
 - Honey
 - Maple syrup
 - Candies
 - Soft drinks

Complex Carbohydrate Sources

1. Whole Grains

- Brown rice
- Quinoa
- Oats
- Whole wheat
- Barley
- 2. Legumes
 - Beans
 - Lentils
 - Chickpeas
 - Peas
- 3. Starchy Vegetables
 - Potatoes
 - Sweet potatoes
 - Corn
 - Squash
- 4. Fiber-Rich Foods
 - Broccoli
 - Spinach
 - Brussels sprouts
 - Cauliflower

Notes

NUTRIENTS



Clinical Manifestations of Carbohydrate Deficiency

Insufficient carbohydrate intake can precipitate numerous physiological disruptions across multiple bodily systems.

Metabolic Complications

- Ketosis
- Reduced metabolic efficiency
- Impaired glucose regulation
- Potential insulin resistance
- Compromised energy production

Neurological Implications

- Cognitive function decline
- Reduced mental clarity
- Potential mood disorders
- Increased stress sensitivity
- Diminished concentration capabilities

Muscular and Physical Performance

- Muscle protein breakdown
- Reduced exercise endurance
- Slower recovery mechanisms
- Decreased strength and stamina
- Compromised athletic performance

Hormonal and Endocrine Disruptions

- Altered thyroid function
- Potential reproductive system complications
- Disrupted stress hormone production
- Compromised metabolic adaptability

Carbohydrate Efficiency and Metabolic Considerations

Efficient carbohydrate metabolism involves intricate biochemical pathways converting dietary carbohydrates into glucose, glycogen, and other essential metabolic intermediates. Optimal carbohydrate utilization depends on individual metabolic characteristics, insulin sensitivity, and overall nutritional balance.

2.3 Proteins: Comprehensive Analysis

Proteins represent complex macromolecules composed of amino acid chains, serving as fundamental building blocks for cellular structures, enzymatic processes, and numerous physiological functions. These versatile molecules play critical roles in virtually every biological mechanism within living organisms.

Structural Component Formation

Proteins constitute primary structural elements of cellular frameworks, contributing to:

- Muscle tissue development
- Connective tissue formation
- Cellular membrane composition
- Bone and cartilage structure
- Hair, skin, and nail construction

NUTRIENTS



Enzymatic and Catalytic Processes: Proteins function as biological catalysts, facilitating countless biochemical reactions essential for metabolism, digestion, and cellular communication. Enzymes, specialized protein molecules, accelerate chemical transformations while maintaining precise metabolic regulations.

Immune System Functionality: Antibodies, specialized protein molecules, form crucial components of the immune defense mechanism. These proteins recognize, neutralize, and eliminate potential pathogens, providing adaptive immunity against various infectious agents.

Hormone and Signaling Molecule Production: Many hormones represent protein or peptide structures responsible for intercellular communication and physiological regulation. These molecular messengers coordinate complex bodily functions, including metabolism, growth, reproduction, and stress response.

Transport and Storage Mechanisms: Certain proteins facilitate molecular transportation across cellular membranes and throughout physiological systems. Hemoglobin, a renowned protein, enables oxygen transport within red blood cells, while albumin helps transport various molecules through bloodstream circulation.

Dietary Sources of Proteins

Proteins are obtained from diverse dietary sources, categorized into complete and incomplete protein classifications based on their amino acid composition.

Complete Protein Sources

- 1. Animal-Based Proteins
 - Poultry
 - Fish
 - Eggs
 - Dairy products

Notes

- Seafood
- 2. Animal-Derived Protein Supplements
 - Casein protein
 - Egg protein powders

Incomplete Protein Sources

- 1. Plant-Based Proteins
 - Lentils
 - Chickpeas
 - Tofu
 - Tempeh
- 2. Nuts and Seeds
 - Almonds
 - Walnuts
 - Chia seeds
 - Hemp seeds
 - Pumpkin seeds
- 3. Whole Grains
 - Quinoa
 - Brown rice
 - Oats
 - Wheat



Clinical Manifestations of Protein Deficiency

Insufficient protein intake can precipitate numerous physiological complications across multiple bodily systems.

Muscular Degradation

- Muscle mass reduction
- Decreased muscle strength
- Impaired muscle repair mechanisms
- Compromised physical performance
- Slower wound healing processes
- Immune System Compromise
- Reduced antibody production
- Increased infection susceptibility
- Prolonged inflammatory responses
- Diminished immune cell generation
- Slower pathogen neutralization

Nutritional and Metabolic Disruptions

- Edema
- Compromised liver function
- Reduced metabolic efficiency
- Altered hormone production
- Potential growth retardation

Neurological and Cognitive Implications

- Reduced neurotransmitter synthesis
- Cognitive function decline
- Potential mood disorders
- Impaired neural communication
- Decreased mental resilience

Protein Efficiency and Metabolic Considerations: Efficient protein metabolism involves intricate biochemical processes converting dietary proteins into amino acids, facilitating protein synthesis, energy production, and numerous physiological functions. Optimal protein utilization depends on individual metabolic characteristics, overall nutritional intake, and specific physiological demands.

Conclusion: Nutritional Interplay and Holistic Health

The complex interactions between lipids, carbohydrates, and proteins underscore the intricate nature of human nutrition. These macronutrients do not function in isolation but collaborate synergistically to maintain physiological homeostasis. A balanced, diverse diet incorporating appropriate proportions of these nutrients remains fundamental to optimal health, supporting metabolic efficiency, cellular function, and overall well-being. Comprehensive nutritional strategies should emphasize dietary diversity, quality of nutrient sources, and individual metabolic requirements.

2.2 Milk & Milk products and Food Groups

Milk is one of the most basic and nutritionally complex food substances in the human dietary past. For centuries, milk has been a vital source of nutrients and has shaped human nutrition, agriculture, and culturology of civilizations. This evolution of milk and its derivative products, which also provides a staple source of global nutrition and cuisine, can be traced back from the earliest days of how we began to domesticate animals through to industrial dairy production today.

Notes



Milk is an incredibly complex fluid, made up of a diverse array of water, protein, fat, carbohydrate, vitamins, and minerals. These elements combine to create a complete nutrient profile that promotes growth, development, and well-being. The main building blocks of milk comprise casein proteins, whey proteins, lactose, milk fat, and various micronutrients adding to its high nutritional value. Milk composition varies among different mammalian species, depending on their evolutionary adaptations and biological needs. There are different nutritional values, flavors, and possible uses in food production for each milk type.

Milk: Nutritional Composition

Milk's nutritional profile is one of nature's great intellectual accomplishments, produced to help young mammals grow and develop swiftly. About 80% of milk protein consists of casein proteins, which supply essential amino acids and and play a role in milk's structure features. Whey proteins account for 20% of the total proteins and provide additional nutritional value, such as immunoglobulins and enzymatic proteins that facilitate metabolic processes.

These fatty acids play a role in energy metabolism, cellular functioning, hormone synthesis and nervous system development. Milk fat is complex not only as an energy source but also with potential protective bioactive compounds. Lactose, the main type of carbohydrate in milk, is a special sugar molecule that offers available energy. Lactose is a complex sugar with specific enzymatic breakdown requirements, which is why its enzymatic breakdown, through the very specific lactase enzyme, is common in infant systems. Lactose break down capability differs extremely between human populations, with hereditary changes deciding lactose resilience and potential stomach related difficulties.

Milk Processing and Manufacturing Technologies

The current milk production process is a highly advanced convergence of agricultural science, technological innovation, and rigorous quality control systems. Milk passes through numerous stages of handling from the farm to processing facility, each one serving to establish safety and quality while maintaining nutritional value. Such milk

Notes

first undergoes milking protocols under stringent control measures for animal welfare, hygiene as well as product integrity. Among them, pasteurization, a process of inactivating pathogenic microorganism by controlled heating, is a crucial processing method, which allows to inactivate potential pathogenic microorganisms while still keeping milk's nutrients. These advances in milk tech have played a role in making milk safe to drink and transport around he world for long (not in a chicken sense) periods of time. Another fundamental milk processing technique is homogenization; mechanical disruption of fat globules prevents two layers from forming and ensures that the end product is evenly distributed. This process improves the properties of milk with regard to its visual appeal and mouth-feel without compromising itsnutritional content. Homogenization illustrates the advanced technological complexity of emerging scientific understanding in the manufacture of modern dairy products. Milk fractionation technologies opened up new application opportunities for milkparts and made it possible to extract and concentrate specific proteins, fats, andbioactive compounds. Membrane filtration, chromatographic separation and enzymatic modification have enabled the development of specialized dairyingredients suitable for dietary supplements, functional food and pharmaceuticalutilization.

Dairy Products and Subsequent Food Innovations

The sheer variety of milk-based products is a tribute to human culinary ingenuity and nutritional invention. The grandest dairy food: each lustrous block or wheel or wedge of cheese is the product of thousands of its own variety whose individual characteristics are defined by specific production techniques, microbial cultures, aging processes and regional traditions. Cheese comes in many different forms, including but not limited to soft fresh, semi-hard, hard aged, and aged varieties. Another incredibly vital milk product is yogurt — a product that once again, with the presence of bacteria as a fermenter, is responsible for the conversion of milk to its new compositional structure. During yogurt production, probiotic cultures are added, which are living microorganisms known to promote digestive health by helping regulate gut flora, in addition to other health benefits such as immune function



support and metabolic modulation. The nutritional versatility and cultural importance of yogurt spread its global popularity across several dietary traditions. Butter and cream are concentrated milk fat that has unique culinary and nutrition characteristics. These give butter a distinctive flavor and functional properties that make it a fundamental ingredient in global cuisine, and cream adds a luxurious texture and nutritional density. The technological processes involved in their production reveal a sophisticated knowledge of the physical and chemical properties of milk. Milk protein concentrates and isolates have gained share and prominence in the nutraceutical and sports supplement market. These properties provide specialized diet-specific protein ingredients along with specific amino acid profiles necessary to support increased muscle growth, recovery, and metabolic processes. The advanced technological capabilities needed to create these concentrated protein fractions illustrates the nutritional creativity of dairy science.

Nutrition Guidelines and Dietary Thoughts

From a nutrition science perspective, the question of whether milk belongs in dietary recommendations has always been a moving target. Traditional dietary recommendations emphasised milk as an essential source of calcium and protein, particularly for growing children and adolescents. However, modern nutritional science offers a broader understanding, recognizing the diversity in lactose intolerance and the availability of alternative nutritional pathways. Lactose intolerance is an important dietary consideration for many people worldwide. Individual differences in the ability to efficiently digest milk are based on genetic variations that influence lactase enzyme production. This biodiversity has driven the creation of lactosereduced and lactose-free milk products, alongside plant-based milk alternatives to meet various nutrition requirements and preferences. Nutritionally engineered drinks made from nuts, seeds, legumes, and grains have emerged as perhaps the most important dietary innovation in this area: These products are a response to shifting consumer preferences, environmental concerns and changing dietary philosophies. Eating less-meat and its alternatives, from organic to grass-fed, are gaining popularity as consumers are becoming more conscious of agricultural sustainability, animal



welfare, and nutritional differences. These types of productions focus on more natural feed, less chemicals, and potentially more nutritional benefits. This emerging market of specialized milk products shows that consumers are becoming more aware and nutrition-savvy.

Milk in Global Food Systems and Dietary Profiles

In dietary classification systems, milk and milk products are unique across protein, calcium and fat food groups. Dairy has a recognised place in a balanced diet by nutritional frameworks around the world including the USDA Myplate and global dietary guidelines that define quantities to be consumed per day based on a persons age, gender, and metabolic needs. Eating protein foods, including milk and milk products, is one of the key groups of human nutrition that brings up varied sources of protein. This group is primarily made up of dairy, but nutrition advice has broadened this with a focus on variety, including plant proteins, lean meats, legumes, and alternative protein sources. The complexity of human nutritional requirements and individual dietary preferences is recognized by this approach. Cultural usages of milk both vary widely from one dietary tradition to another and reflect local agricultural practices, environmental conditions, and historical developments. Kefir and kumis are key foods for some cultures, but whether you use milk in multiple dishes or consume fresh milk, many groups utilize that which is readily available. These varied methods highlight milk's adaptability across global nutritional backgrounds.

Milk Research: Technological and Scientific Frontiers

Today, dairy science has been advancing to higher echelons of technology and science, expanding your knowledge of nutrients and product development. Phenotyping required for genomic research on dairy cattle breeding focuses on quality of milk, efficiency of production, and animal health. Precision breeding methods and genetic mapping offer never-before-seen glimpses of milk's biological potential.

Nanotechnology is an innovative area in dairy processing as well as nutrition enhancement. Innovative approaches such as nano-encapsulation may allow for



targeted delivery of bioactive compounds, reducing nutrient loss, and formulating tailored functional foods. These technological advancements demonstrate that nutritional science, biotechnology, and food engineering are continuing to converge. Milk production and processing becomes important for sustainability in modern times. Research efforts are targeted at minimizing environmental impact, optimizing farm efficiency, and creating more sustainable dairy production practices. These strategies can involve feed optimization for cattle, improved waste management practices, or newer technologies for milk production.

Conclusion: The Changing Story of Milk

The tale of milk through our human history is a complex one, a narrative of nutritional adaptation, technological innovation, and cultural transformation. Milk has undergone a transformation from its rudimentary historical role as a life-sustaining handmaiden to one of the most complicated, scientifically engineered nutritional products, available in everything from powdered to homogenized form. The potential future of dairy and dairy products will be ever more personalized, technologically innovative and carried out in a holistic approach to nutrition with consideration that there is considerable metabolic diversity between individuals. The rapidly evolving science of milk will yield many more discoveries about its remarkable complexity and dynamic potential as a culinary and medicinal resource. As dietary consumption patterns around the world change and more nutrition data becomes available, milk will, of course, continue to play a vital role in human nutrition, while also continuing to evolve based on new scientific knowledge and shifting consumer demands.

2.3 Type 2 Diabetes

Metabolic Syndrome

Understanding Metabolic Complexity

These interfacing disorders however are no longer just individual medical conditions; but rather a much more complex system of disorder across several pathways and biological systems that reshapes human health at cellular, physiological and holistic



levels. Infectious and non-communicable diseases and their interplay present a difficult scenario for medical professionals, researchers, and patients, requiring thorough knowledge and potential management strategies.

Modern medical research increasingly understands these conditions as manifestations of underlying metabolic dysfunction rather than separate diseases. The complex interplay of insulin resistance, inflammatory processes, cardiovascular dynamics, and metabolic adaptations renders a multi-dimensional health challenge that crosses conventional diagnostic borders.

Being Metabolically–Unhealthy is Paradigm Shift for Type 2 Diabetes

Pathophysiological Foundations

This condition can be thought of as developing from multiple different influences, including genetic, environmental, and lifestyle factors, that lead to complex biological mechanisms that fundamentally change the way a human uses an energy substrate.

Insulin is normally produced in the pancreatic beta cells, and these cells gradually lose their functional capacity over time and secrete less insulin, losing their ability to regulate glucose levels. Progressive impairment of sunset metabolism develops via several mechanisms, including chronic inflammation, oxidative stress, lipotoxicity, and genetic variations affecting metabolic pathways within cells. Over time, insulin resistance develops, inhibiting glucose uptake in certain tissues, and results in increased glucose levels in the blood, and a multitude of metabolic aberrations.

Cellular Mechanisms and Inflammatory Processes

Emerging data is now proving that Type 2 Diabetes not only involves glucose homeostasis but is also a system inflammatory process of various cellular signal network.

Mitochondrial dysfunction contributing to impaired energy metabolism and reactive



oxygen species (ROS) generation creates a hostile environment in the diabetic cell which is a key mechanism in diabetic pathogenesis. These metabolic changes induce epigenetic alterations that can further decrease cellular insulin sensitivity and metabolic efficiency, leading to a self-reinforcing cycle of dysfunction.

Systemic Implications

Type 2 Diabetes affects multiple physiologic systems beyond dysregulation of glucose metabolism. Hyperglycemia over a prolonged period results in the glycation of proteins, which subsequently alters their structure and functionality in many tissues.

Hypertension: The Cardiovascular Killing You without A Sound

Pathogenic Mechanisms

Endothelial dysfunction plays a pivotal role in the pathogenesis of hypertension. It is increasingly appreciated that the vascular endothelium, previously thought of as merely a passive barrier, plays an active role in cardiovascular homeostasis. Endothelial nitric oxide generation is impaired, while oxidative stress and inflammatory processes increase, resulting in vasoconstriction, reduced vascular compliance, and progressive vascular remodeling.

Neurohormonal Regulation

And the neural systems and hormonal systems of these complex interplays form an intricate regulatory network that governs blood pressure dynamics. The role of increased sympathetic nervous outflow, increased catecholamines and increased vascular reactivity resulting in increased vascular tone and sufficient angiotensin II activity, in these sustained hypertensive states is essential.

Bacterial Pathway in Molecular Inflammation

Inflammatory processes are a key element in the pathogenesis of hypertension. An environment permissive to vascular dysfunction is thus established by chronic lowgrade inflammation with the production of elevated pro-inflammatory cytokines, oxidative stress, and an increase in immune cell activation. Infiltration of macrophages



and activation of endothelium lead to chronic inflammation and complex immune responses inducing arterial wall remodeling and persistent cardiovascular risk.

Obesity: A Disease of Multisystem Dysfunction

Adipose Tissue Biology

Obesity is not merely an imbalance in energy; it is a complex metabolic disease that manifests through nuanced interplay between inherent genetic susceptibilities, environmental conditions, and complex regulatory pathways in physiology. Abnormally regulated production of adipokines drives systemic metabolic dysfunction, resulting in a milieu conducive to insulin resistance, chronic tissue inflammation and progressive metabolic decline.

Neuroendocrine Regulation

The regulation of energy balance and appetite represents one of the most complex and finely tuned systems in human physiology. At the center of this regulatory network is the hypothalamus, a small but critical brain region that integrates numerous peripheral signals to coordinate feeding behavior and energy expenditure. In obesity, this intricate system becomes dysregulated, leading to persistent weight gain and metabolic disturbances. This disruption involves multiple interconnected pathways, including altered hypothalamic sensitivity to hormonal signals, changes in gut microbiota composition, and modifications in neural circuitry.

Hypothalamic Regulation of Energy Balance

The arcuate nucleus (ARC) is the main integration center in the hypothalamus, one of several nuclei that are essential for maintaining energy balance. Neuropeptide Y/agouti-related peptide (NPY/AgRP) neurons and proopiomelanocortin/cocaineand amphetamine-regulated transcript (POMC/CART) neurons are the two primary neuronal populations in the ARC that have opposing impacts on food intake. The paraventricular nucleus (PVN), lateral hypothalamic area (LHA), and ventromedial hypothalamus (VMH) are among the secondary hypothalamic nuclei to which these neurons project. These nuclei then process and transmit these signals. These



hypothalamic circuits react dynamically to external cues that indicate energy status in normal physiology. Anorexigenic (appetite-suppressing) signals are more prevalent when energy stores are plentiful, whereas orexigenic (appetite-stimulating) signals are more prevalent when energy stores are low. This well-balanced mechanism guarantees that food intake is suitable in relation to energy requirements.

Leptin Resistance:

Leptin, produced primarily by adipose tissue, represents a critical hormone in energy balance regulation. Its production is proportional to fat mass, making it a key indicator of energy reserves. In obesity, despite elevated circulating leptin levels (reflecting increased adipose tissue), the hypothalamus becomes resistant to leptin's effects. This leptin resistance manifests through several mechanisms:

1. **Impaired blood-brain barrier transport:** Obesity reduces the efficiency of leptin transport across the blood-brain barrier, limiting its access to hypothalamic targets.

2. **Receptor desensitization:** Prolonged exposure to high leptin levels downregulates leptin receptors and attenuates their signaling capacity.

4. **Endoplasmic reticulum stress:** Cellular stress in hypothalamic neurons impairs proper protein folding and signal transduction, contributing to leptin resistance.

5. **Neuroinflammation:** Obesity induces low-grade inflammation in the hypothalamus, disrupting normal neuronal function and leptin sensitivity.

The resultant leptin resistance prevents the brain from properly recognizing satiety signals, leading to continued food intake despite adequate or excess energy stores. This creates a vicious cycle where increased adiposity further exacerbates leptin resistance, promoting additional weight gain.

While leptin resistance represents a central feature of obesity-related neuroendocrine dysregulation, multiple other hormonal systems become perturbed:

Insulin: Similar to leptin, insulin acts on hypothalamic neurons to reduce food



intake. Obesity induces central insulin resistance, impairing this anorexigenic effect while preserving insulin's lipogenic actions, further promoting fat storage.

Ghrelin: This "hunger hormone," primarily produced by the stomach, normally stimulates appetite through activation of NPY/AgRP neurons. Though fasting ghrelin levels are typically lower in obesity, dysregulated ghrelin signaling and altered meal-related suppression contribute to disrupted appetite regulation.

Peptide YY (PYY): Another gut-derived satiety signal whose action becomes attenuated in obesity, preventing appropriate meal termination.

Cholecystokinin (CCK): This intestinal peptide that normally induces satiety shows reduced efficacy in obesity, contributing to increased meal sizes.

This multi-hormonal dysregulation creates a neuroendocrine environment that favors continued food intake and weight gain, even as energy stores increase. Recent research has highlighted the profound influence of gut microbiota on energy balance and hypothalamic function. The trillions of microorganisms inhabiting the gastrointestinal tract participate in bidirectional communication with the brain via several mechanisms:

1. Microbial metabolites: Gut bacteria produce numerous bioactive compounds, including short-chain fatty acids (SCFAs) that influence intestinal barrier function, hormone secretion, and directly signal to the brain.

2. Modification of bile acids: Microbiota transform primary bile acids into secondary forms that act as signaling molecules affecting energy metabolism.

4. Immune system modulation: Microbiota shape intestinal and systemic inflammation, which in turn affects hypothalamic function.

Obesity is characterized by altered gut microbiota composition (dysbiosis), typically featuring reduced bacterial diversity and altered proportions of specific bacterial phyla. These changes contribute to obesity pathophysiology through multiple mechanisms:



- Increased energy harvest from diet through enhanced caloric extraction
- Altered SCFA production affecting energy expenditure and fat storage
- Disrupted intestinal barrier function leading to increased inflammatory tone
- Modified bile acid profiles affecting metabolic signaling
- Altered gut hormone secretion disrupting satiety signals

The mesolimbic dopamine system, integral to processing food reward, undergoes significant alterations in obesity. These include reduced dopamine receptor density and altered dopamine release patterns, potentially enhancing food's motivational value and promoting continued consumption despite reduced hedonic experience ("reward deficiency syndrome"). Executive control networks: Prefrontal cortical regions involved in decision-making and impulse control show structural and functional changes in obesity, potentially impairing the ability to resist palatable food cues. Neural systems that process internal sensations, including those related to hunger and satiety, show altered function in obesity, potentially contributing to disrupted meal initiation and termination. Autonomic regulation: Obesity affects autonomic nervous system balance, typically shifting toward increased sympathetic and decreased parasympathetic tone, with implications for energy expenditure and metabolic function. These neural adaptations, combined with neuroendocrine changes, create a brain state that defends the higher body weight, making weight loss physiologically challenging beyond simple willpower considerations. This inflammatory state creates a feed-forward cycle, as inflammation itself can induce insulin and leptin resistance, which in turn promotes further weight gain and inflammation. Understanding the complex neuroendocrine disruptions in obesity has significant implications for treatment approaches:

- 1. Anti-obesity medications: Many effective pharmacotherapies target specific components of the neuroendocrine system, such as GLP-1 receptor agonists that enhance satiety signaling.
- 2. Bariatric surgery: Procedures like gastric bypass rapidly alter gut hormone

profiles and microbiota composition, contributing to their weight-reducing effects beyond simple restriction and malabsorption.

- 3. Microbiota-targeted interventions: Emerging approaches include prebiotics, probiotics, and fecal microbiota transplantation to normalize gut microbiota composition and function.
- 4. Anti-inflammatory strategies: Targeting inflammation represents a potential avenue for restoring normal neuroendocrine function in obesity.
- 5. Combined approaches: Given the system's complexity, multi-targeted interventions addressing several disrupted pathways simultaneously may prove most effective.

Obesity fundamentally alters the neuroendocrine regulation of energy balance through interconnected mechanisms involving hormonal signaling, neural circuitry, gut microbiota, and inflammatory processes. Central to this dysregulation is hypothalamic leptin resistance, which impairs the brain's ability to recognize satiety signals despite elevated energy stores. This creates a self-perpetuating cycle where increased adiposity further disrupts regulatory systems, promoting continued weight gain. The complexity of these interactions explains why sustainable weight loss proves challenging for many individuals with obesity. Rather than representing simply a failure of willpower, obesity involves profound physiological adaptations that defend the higher body weight. This understanding should inform both treatment approaches and public perceptions of obesity, recognizing it as a multifaceted condition with deep neurobiological underpinnings requiring comprehensive intervention strategies.

Genetic and Epigenetic Contributions

Today's genetic studies demonstrate that obesity is a complex, polygenic trait involving a plethora of genes that regulate energy metabolism, fat accumulation and appetite homeostasis. Environmental stimuli may induce stable epigenetic changes to the genome that can drastically affect gene expression, thus establishing potentially



heritable metabolic predispositions that do not conform to classical genetic inheritance paradigms.

Coronary Heart Disease: The Last Metabolic Effect

Atherosclerotic Processes

Coronary Heart Disease is the end result of complex metabolic and inflammatory processes affecting cardiovascular structure. Background Atherosclerosis is a chronic disease of inflammation, lipid accumulation, endothelial dysfunction, and arterial wall remodeling.

Low-density lipoproteins are oxidized to induce inflammatory responses, which promote macrophage recruitment and foam cell formation in the arterial walls.

Oxidative Stress (OS) and Cellular Damage

Additionally, mitochondrial dysfunction and generation of excess reactive oxygen species lead toward a regression of the cell toward a hostile environment, which also promotes oxidative stress. Such processes induce direct cellular injury, lead to inflammatory cascades and disrupt endothelial function that expedite atherosclerotic progression.

Hemodynamic Alterations

The complex hemodynamic alterations are due to chronic hypertension and diabetesinduced vascular changes, and obesity-induced inflammatory processes. That state of reduced vascular compliance, increased peripheral resistance, and impaired endothelial function sets the stage for progressive cardiovascular decline.

Interconnected Physiopathological Cross-Talk

Inflammatory Convergence

Type 2 Diabetes, Hypertension, Obesity, and Coronary Heart Disease (CHD) are not just simply distinct pathologies but are intimately linked in the inflammatory foundations that precipitate their co-morbid states. Convergent evidence suggests



that chronic low-grade inflammation represents a common mechanistic driver of metabolic dysfunction in several physiologic systems.

A multitude of mediators including pro-inflammatory cytokines, oxidative stress modulators and immune cell activators create a molecular milieu that instigates and maintains metabolic dysregulation. The two-way dynamics between these states guarantee that advancement in one domain compounds decline in the others.

The Central Role of Insulin Resistance

Insulin resistance itself becomes a key pathogenic mechanism common to these metabolic disorders. Defective insulin signaling initiates a cascade of events at various levels of physiology fostering inflammation, endothelial dysfunction and progressive metabolic derangements.

Oxidative Stress and Mitochondrial Dysfunction

A further hallmark convergence point involves mitochondrial metabolic inefficiency. Decreased energy metabolism, enhanced reactive oxygen species synthesis, and reduced cellular adaptability induce a protheoglycosic physiological milieu, ultimately leading to accelerated metabolic dysfunction globally.

Management Strategies and Therapeutic Considerations

Intensive Lifestyle Interventions

These interlinked metabolic states necessitate holistic and multidimensional therapeutic strategies. Lifestyle changes are the cornerstone intervention and consist of complex dietary therapies, formalized exercise training regimens, stress-reduction interventions, and complete behavior modification.

Nutritional interventions focusing on whole foods, complex carbohydrates, lean proteins, and anti-inflammatory elements can significantly modulate metabolic dysregulation. The Mediterranean and low-glycemic diets are especially effective in influencing inflammatory processes and metabolic parameters.



Pharmacological Approaches

Pharmacologic intervention will need to be nuanced and tailored to the specific metabolic pathways involved, and should target multiple pathways at once. Sophisticated mechanisms for integrated metabolic control now come in the form of emerging therapeutic classes, including glucagon-like peptide-1 receptor agonists, sodium-glucose cotransporter-2 inhibitors, and sophisticated combinations of antihypertensive agents.

Data-Driven Discoveries for Precision Medicine and Personalized Interventions

Unlike the traditional "one-size-fits-all" approach, precision medicine leverages vast amounts of patient-specific data to develop personalized interventions that account for the genetic makeup, environmental exposures, lifestyle factors, and unique health history of individuals. This paradigm shift has been made possible through remarkable advances in genomic sequencing technologies, which have dramatically reduced the cost and time required to analyze an individual's complete genetic profile, allowing researchers to identify specific genetic variants associated with disease susceptibility, drug metabolism, and treatment response. Beyond genomics, precision medicine incorporates multiple omics platforms—including proteomics, metabolomics, transcriptomics, and epigenomics—to create comprehensive molecular portraits of patients, enabling healthcare providers to understand disease mechanisms at unprecedented resolution and develop targeted therapeutic strategies that address the root causes of pathology rather than merely treating symptoms.

Machine learning and artificial intelligence have emerged as indispensable tools in the precision medicine ecosystem, capable of analyzing complex, multidimensional datasets to identify patterns, correlations, and causal relationships that would be impossible for human researchers to discern through traditional methods. These computational approaches have been particularly valuable in oncology, where tumor heterogeneity presents significant challenges to effective treatment; by analyzing the genetic mutations, expression profiles, and signaling pathways present in individual tumors, AI algorithms can predict which therapies are most likely to be effective for specific cancer subtypes, sparing patients from unnecessary treatments with severe side effects while increasing the probability of successful outcomes. The integration of electronic health records (EHRs) with genomic and other biological data has created rich repositories of clinical information that serve as invaluable resources for precision medicine research, enabling researchers to identify novel biomarkers, validate potential therapeutic targets, and assess the real-world effectiveness of personalized interventions across diverse patient populations. Wearable devices and mobile health technologies have added another dimension to precision medicine by enabling continuous, real-time monitoring of physiological parameters, activity levels, sleep patterns, and other health-related metrics outside clinical settings. This stream of patient-generated data provides unprecedented insights into the daily fluctuations of disease manifestations, treatment responses, and environmental influences, allowing clinicians to make dynamic adjustments to therapeutic regimens rather than relying on periodic clinical assessments. The microbiome has emerged as another crucial component of the precision medicine landscape, with growing evidence suggesting that the trillions of microorganisms inhabiting the human body play pivotal roles in health and disease; microbiome profiling enables clinicians to assess how an individual's microbial communities influence drug metabolism, immune function, and disease susceptibility, leading to interventions such as targeted probiotics, dietary modifications, and fecal microbiota transplantation tailored to specific microbial imbalances.

This approach has been particularly valuable for medications with narrow therapeutic windows, such as warfarin, where genetic variants in the CYP2C9 and VKORC1 genes significantly influence drug metabolism and dosing requirements. Similarly, genetic testing for variants in the HLA-B gene can identify patients at risk for severe hypersensitivity reactions to medications like abacavir, allowing clinicians to select alternative treatments for vulnerable individuals. Beyond pharmacogenomics, precision medicine has expanded into pharmacometabolomics

Notes



and pharmacoproteomics, which examine how metabolites and proteins influence drug response, providing complementary information to genetic testing and further refining personalized medication regimens. The integration of precision medicine into clinical practice has necessitated new approaches to clinical trial design and drug development, moving away from traditional randomized controlled trials toward adaptive, biomarker-driven studies that can accommodate the heterogeneity of patient populations and the multiplicity of potential treatment combinations. Basket trials, which enroll patients based on specific molecular alterations regardless of cancer type, and umbrella trials, which assign patients with the same cancer type to different treatment arms based on their molecular profiles, exemplify this shift toward biomarker-guided trial designs. These innovative approaches have accelerated the development and approval of targeted therapies, as demonstrated by the rapid expansion of precision oncology drugs targeting specific mutations like EGFR, ALK, BRAF, and HER2 across multiple cancer types. The FDA's approval of pembrolizumab for any solid tumor with microsatellite instability-high (MSI-H) or mismatch repair deficient (dMMR) status-regardless of the tumor's location-marked a watershed moment in regulatory approaches to precision medicine, establishing molecular biomarkers rather than tissue of origin as the primary determinant of treatment selection.

Despite its transformative potential, precision medicine faces significant challenges related to data integration, interpretation, and implementation in diverse healthcare settings. The vast amounts of heterogeneous data generated through multi-omics approaches, electronic health records, wearable devices, and other sources require sophisticated bioinformatics pipelines, data standards, and interoperability frameworks to ensure that information can be meaningfully integrated and interpreted. Privacy concerns, data ownership issues, and the potential for genetic discrimination present ethical and legal challenges that must be addressed through robust regulatory frameworks and governance structures. Additionally, ensuring equitable access to precision medicine approaches across diverse populations remains a critical concern, as the underrepresentation of racial and ethnic minorities in genomic databases and clinical trials threatens to exacerbate existing healthcare disparities rather than ameliorate them. Initiatives such as the All of Us Research Program aim to address these disparities by building diverse cohorts that reflect the full spectrum of human genetic variation and environmental exposures. The economic implications of precision medicine present both opportunities and challenges, with the potential for long-term cost savings through more effective treatments and reduced adverse events balanced against the high upfront costs of genomic testing, targeted therapies, and specialized interventions. Health technology assessment frameworks and value-based payment models are evolving to accommodate the unique characteristics of precision medicine approaches, shifting from volume-based to value-based metrics that consider long-term outcomes, quality of life improvements, and reductions in healthcare utilization across the care continuum. Insurance coverage and reimbursement policies for genomic testing and targeted therapies vary widely, creating barriers to implementation in some settings while facilitating rapid adoption in others. Collaborative efforts between healthcare systems, payers, pharmaceutical companies, and technology developers are essential to create sustainable economic models that balance innovation with affordability and access.

Education and workforce development represent critical enablers of precision medicine implementation, requiring new competencies in genomic medicine, bioinformatics, data science, and interdisciplinary collaboration across healthcare professions. Medical schools, nursing programs, pharmacy education, and continuing professional development initiatives are increasingly incorporating precision medicine concepts into their curricula, preparing the next generation of healthcare providers to integrate genomic information and other personalized approaches into routine clinical care. Patient education and engagement are equally important, as the shared decision-making model central to precision medicine requires individuals to understand complex genomic information, probabilistic risk assessments, and the limitations of current knowledge to make informed choices about testing and treatment options. Digital health tools, decision aids,

Notes



and genetic counseling services have emerged as valuable resources for supporting patients in navigating these complex decisions. The future trajectory of precision medicine will be shaped by emerging technologies such as single-cell sequencing, spatial transcriptomics, liquid biopsies, and gene editing, which promise to further refine our understanding of disease mechanisms and expand the therapeutic options available for personalized interventions. Single-cell sequencing techniques enable researchers to analyze the molecular characteristics of individual cells rather than tissue averages, revealing the heterogeneity within tumors, the diverse cell populations involved in immune responses, and the complex cellular interactions that drive disease progression. Liquid biopsies-which detect circulating tumor DNA, cell-free DNA, exosomes, and other biomarkers in blood or other bodily fluids-offer non-invasive approaches to disease detection, treatment selection, and monitoring, potentially enabling earlier interventions and more dynamic treatment adjustments based on molecular response. CRISPR-Cas9 and other gene editing technologies provide unprecedented capabilities to correct disease-causing mutations, modify immune cells for enhanced therapeutic function, and create precise disease models for drug discovery and validation.

Digital twins—virtual representations of individual patients that integrate multiomics data, medical imaging, physiological measurements, and environmental exposures—represent another frontier in precision medicine, enabling in silico simulations of disease progression and treatment responses that can guide clinical decision-making and therapeutic development. These computational models can be continuously updated with new data from wearable devices, clinical assessments, and laboratory tests, creating dynamic representations that evolve alongside the patient's health status. Similarly, organ-on-chip technologies and patient-derived organoids provide experimental platforms for testing drug responses, modeling disease mechanisms, and developing personalized therapeutic strategies using cells derived from individual patients. These approaches bridge the gap between traditional cell culture systems and animal models, offering more physiologically relevant contexts for evaluating treatment efficacy and toxicity prior to clinical implementation. Population health approaches are increasingly

Notes

incorporating precision medicine principles, shifting from blanket public health interventions toward stratified prevention strategies that target specific risk groups based on genetic, environmental, and behavioral factors. Environmental sensors, geographical information systems, and social determinants of health data can be integrated with genomic information to create comprehensive risk models that account for the complex interplay between genetics and environment, enabling precision public health interventions that address both biological vulnerabilities and social context. These population-level applications of precision medicine principles demonstrate how personalized approaches can scale beyond individual clinical encounters to address broader public health challenges while maintaining sensitivity to individual differences.

The globalization of precision medicine initiatives through international collaborations, data sharing consortia, and harmonized regulatory frameworks has accelerated progress and expanded the diversity of genomic databases, enabling more inclusive and generalizable research findings. Projects like the International Cancer Genome Consortium, the Human Cell Atlas, and the Global Alliance for Genomics and Health exemplify these collaborative approaches, bringing together researchers, clinicians, patient advocates, and policymakers from around the world to address common challenges and leverage collective expertise. These international efforts are particularly important for understanding rare diseases and genetic variants specific to certain populations, which require large-scale data aggregation to achieve sufficient statistical power for meaningful analyses. As precision medicine continues to evolve, maintaining this spirit of global collaboration while respecting cultural differences, varying healthcare systems, and diverse regulatory environments will be essential for ensuring that the benefits of personalized approaches are widely accessible across geographical, economic, and social boundaries. In conclusion, data-driven discoveries for precision medicine and personalized interventions represent a fundamental transformation in healthcare, shifting from reactive, symptom-focused approaches toward proactive, preventive strategies tailored to individual biological characteristics, environmental exposures, and personal preferences. This paradigm shift has been enabled by unprecedented advances in

NUTRIENTSNUTRIENTS



genomic sequencing, computational methods, wearable technologies, and multiomics platforms, which collectively generate comprehensive portraits of health and disease at individual and population levels. While significant challenges remain in data integration, implementation, equity, and economics, the momentum behind precision medicine continues to build, driven by compelling evidence of improved outcomes, reduced adverse events, and more efficient resource utilization across multiple disease areas. As research advances, technologies mature, and healthcare systems adapt, precision medicine approaches will increasingly become standard components of clinical care, empowering patients and providers with personalized information that enables more effective, efficient, and compassionate healthcare delivery aligned with individual needs and values.

2.4 Vitamins and their types

Unlike carbohydrates, proteins, and fats, vitamins do not provide energy directly but instead serve as crucial cofactors for enzymes, participate in electron transfer reactions, act as antioxidants, and regulate gene expression. The human body cannot synthesize most vitamins in sufficient quantities, making them essential nutrients that must be obtained through diet.

Based on their solubility, vitamins are divided into two main categories: watersoluble vitamins (such vitamin C and the B-complex vitamins) and fat-soluble vitamins (like vitamins A, D, E, and K). Because it affects how vitamins are absorbed, transported, stored, and eliminated from the body, this classification is significant.

Fat-Soluble Vitamins

The capacity to dissolve in fats and oils is a characteristic of fat-soluble vitamins. Bile acids are necessary for their effective absorption, which occurs in the small intestine together with dietary fats. In contrast to water-soluble vitamins, fatsoluble vitamins do not require daily consumption because they can be stored in the liver and fatty tissues. But because of this storage capacity, consuming too much can be harmful and result in hypervitaminosis.



Vitamin A (Retinol)

Retinoids are a class of related substances that include vitamin A, retinol, retinal, and retinoic acid. Furthermore, some carotenoids, such as beta-carotene, function as provitamin A, which the body can transform into vitamin A.

Sources

Preformed vitamin A (retinol) is found predominantly in animal-derived foods:

- Liver and fish liver oils
- Egg yolks
- Dairy products (butter, cheese, whole milk)

Provitamin A carotenoids are abundant in:

- Leafy green vegetables (spinach, kale, collard greens)
- Orange fruits (mangoes, apricots)

Functions

Vitamin A performs numerous vital functions in the body:

- 1. Vision: Retinal is a component of rhodopsin, the light-sensitive protein in the retina essential for low-light and color vision.
- 2. Immune Function: Vitamin A maintains the integrity of mucosal surfaces, which serve as barriers against infection, and supports immune cell function.
- 3. Reproduction: Essential for reproductive health and embryonic development.

Deficiency

Vitamin A deficiency affects millions of people worldwide, particularly in developing countries. Symptoms include:



- Night blindness (nyctalopia)
- Xerophthalmia (dry eyes)
- Corneal ulceration
- Increased susceptibility to infections
- Growth retardation in children
- Keratinization of epithelial tissues

Toxicity

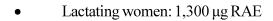
Excessive intake of preformed vitamin A can lead to hypervitaminosis A, characterized by:

- Headache and nausea
- Dizziness
- Skin irritation and peeling
- Hair loss
- Liver damage
- Birth defects (when consumed in excess during pregnancy)

Interestingly, provitamin A carotenoids do not typically cause vitamin A toxicity, although excessive consumption may result in carotenodermia, a harmless yellowing of the skin.

Recommended Dietary Allowance (RDA)

- Adult males: 900 µg RAE (Retinol Activity Equivalents)
- Adult females: 700 µg RAE
- Pregnant women: 770 µg RAE



Vitamin D (Calciferol)

Ergocalciferol, or vitamin D2, and cholecalciferol, or vitamin D3, are the two primary forms of vitamin D. Vitamin D is both a vitamin and a hormone because, in contrast to other vitamins, it can be produced in the skin when exposed to ultraviolet B (UVB) radiation from sunshine.

Sources

Dietary sources of vitamin D include:

- Fatty fish (salmon, mackerel, tuna)
- Fish liver oils
- Egg yolks

However, the primary source for most people is endogenous synthesis in the skin when exposed to sunlight.

Functions

Vitamin D serves several crucial functions:

- 1. Calcium and Phosphorus Homeostasis: Regulates intestinal absorption of calcium and phosphorus, essential for bone mineralization.
- 2. Bone Health: Promotes bone formation and remodeling by stimulating osteoblast activity and calcium incorporation into the bone matrix.
- 3. Muscle Function: Maintains proper muscle strength and function.
- 4. Immune Regulation: Modulates innate and adaptive immune responses.
- 5. Cell Differentiation: Influences cell proliferation and differentiation in



various tissues.

6. Gene Expression: Regulates the expression of numerous genes through the vitamin D receptor (VDR).

Metabolism

Vitamin D undergoes a two-step activation process to become biologically active:

- 1. Hydroxylation in the liver to form 25-hydroxyvitamin D (calcidiol), the major circulating form and indicator of vitamin D status.
- 2. Hydroxylation in the kidneys to form 1,25-dihydroxyvitamin D (calcitriol), the biologically active form.

Deficiency

Vitamin D deficiency is prevalent worldwide and can lead to:

- Osteomalacia in adults (softening of bones)
- Osteoporosis (reduced bone density)
- Muscle weakness and pain
- Increased risk of falls and fractures

Risk factors for deficiency include:

- Limited sun exposure
- Dark skin pigmentation
- Obesity
- Age-related decline in skin synthesis
- Malabsorption disorders
- Chronic kidney or liver disease

Toxicity

blood calcium)

- Nausea, vomiting, and constipation
- Confusion and disorientation

Recommended Dietary Allowance (RDA)

- Infants (0-12 months): 400-600 IU (10-15 µg)
- Children and adults up to age 70: $600 \text{ IU} (15 \mu g)$
- Adults over 70: 800 IU (20 µg)

Many experts suggest that optimal blood levels may require higher intakes, particularly in individuals with limited sun exposure.

Vitamin E (Tocopherols and Tocotrienols)

Vitamin E refers to a group of eight fat-soluble compounds: four tocopherols (alpha, beta, gamma, delta) and four tocotrienols (alpha, beta, gamma, delta). Alpha-tocopherol is the most biologically active form in humans.

Sources

Rich dietary sources of vitamin E include:

- Green leafy vegetables
- Fortified cereals
- Avocados

Functions

Vitamin E serves several important functions:

1. Antioxidant Protection: Acts as a powerful antioxidant, protecting cell membranes from oxidative damage by neutralizing free radicals and reactive



oxygen species.

- 2. Immune Function: Enhances immune response and helps protect against infectious diseases.
- 3. Cell Signaling: Modulates signal transduction pathways and gene expression.
- 4. Platelet Aggregation: Inhibits platelet aggregation, potentially reducing the risk of thrombosis.
- 5. Neuroprotection: Protects nervous tissue from oxidative stress.

Deficiency

Primary vitamin E deficiency is rare in healthy individuals but may occur in:

- Premature infants
- Individuals with fat malabsorption disorders
- Genetic disorders affecting alpha-tocopherol transfer protein

Symptoms of deficiency include:

- Retinopathy
- Impaired immune function
- Hemolyticanemia

Toxicity

Vitamin E has relatively low toxicity compared to other fat-soluble vitamins. However, high doses may:

• Interfere with blood clotting, especially in individuals taking anticoagulant medications

- Increase the risk of hemorrhagic stroke
- Cause nausea, diarrhea, and fatigue

Recommended Dietary Allowance (RDA)

- Adults: 15 mg alpha-tocopherol equivalents
- Pregnant women: 15 mg
- Lactating women: 19 mg

Vitamin K

There are two types of vitamin K: vitamin K1 (phylloquinone), which is found in plants, and vitamin K2 (menaquinones), which is mostly made by gut bacteria and is present in some animal products and fermented meals.

Sources

Good sources of vitamin K include:

Vitamin K1 (phylloquinone):

- Green leafy vegetables (kale, spinach, collard greens)
- Broccoli and Brussels sprouts
- Vegetable oils (soybean, canola)

Vitamin K2 (menaquinones):

- Fermented foods (natto, cheese)
- Animal products (meat, eggs)
- Dairy products

Functions





Vitamin K is essential for:

- 1. Bone Metabolism: Activates osteocalcin, a protein involved in bone mineralization.
- 2. Calcium Regulation: Activates matrix Gla protein, which prevents calcium deposition in soft tissues and arteries.
- 3. Cell Growth and Proliferation: May influence cell signaling and growth regulation.

Deficiency

Vitamin K deficiency is uncommon in adults but may occur in:

- Newborns (necessitating prophylactic vitamin K administration)
- Individuals with malabsorption disorders
- Those taking broad-spectrum antibiotics that disrupt gut flora
- Patients on long-term anticoagulant therapy

Symptoms of deficiency include:

- Increased prothrombin time (prolonged blood clotting)
- Easy bruising
- Bleeding tendencies
- Hemorrhagic disease of the newborn

Drug Interactions

Vitamin K has a significant interaction with warfarin and other coumarin anticoagulants, which function by inhibiting vitamin K-dependent clotting factors. Patients on these medications need to maintain consistent vitamin K intake to achieve stable anticoagulation.

Recommended Adequate Intake (AI)

- Adult males: 120 µg
- Adult females: 90 µg

Water-Soluble Vitamins

With a few exceptions, such as vitamin B12, water-soluble vitamins dissolve in water and are not stored in large quantities in the body. Compared to fat-soluble vitamins, these vitamins are less likely to cause toxicity because they are often eliminated in urine when taken in excess. But this also implies that they must be eaten more regularly.

Thiamin (Vitamin B1)

Thiamin was the first B vitamin to be discovered, hence its designation as B1. It exists in the body primarily as thiamin pyrophosphate (TPP), the active coenzyme form.

Sources

Good dietary sources of thiamin include:

- Whole grains and enriched grain products
- Legumes (beans, lentils)
- Pork
- Nuts and seeds
- Fortified breakfast cereals
- Brewer's yeast

Functions

Thiamin serves critical metabolic functions:



- 1. Neurological Function: Essential for nerve impulse transmission and synthesis of neurotransmitters.
- 2. Energy Production: Facilitates the conversion of carbohydrates to energy.
- 3. Branched-Chain Amino Acid Metabolism: Required for the metabolism of branched-chain amino acids (leucine, isoleucine, and valine).

Deficiency

Thiamin deficiency, known as beriberi, has different manifestations:

- Dry Beriberi: Characterized by peripheral neuropathy, muscle wasting, and calf muscle tenderness.
- Wet Beriberi: Features cardiovascular abnormalities, including enlarged heart, edema, and high-output heart failure.
- Wernicke-Korsakoff Syndrome: A neurological disorder associated with chronic alcoholism, consisting of Wernicke's encephalopathy (confusion, ataxia, and eye movement abnormalities) and Korsakoff's psychosis (amnesia and confabulation).

Risk factors for deficiency include:

- Chronic alcoholism
- Diets high in refined carbohydrates
- Malabsorption disorders
- High consumption of anti-thiamin compounds (found in certain raw fish, tea, coffee)
- Increased metabolic requirements (fever, pregnancy)

Recommended Dietary Allowance (RDA)

• Adult males: 1.2 mg

- Adult females: 1.1 mg
- Pregnant and lactating women: 1.4 mg

Riboflavin (Vitamin B2)

The characteristic yellow-green fluorescence of riboflavin is caused by exposure to UV light. It is transformed by the body into flavin mononucleotide (FMN) and flavin adenine dinucleotide (FAD), which are its active coenzyme forms.

Sources

Good dietary sources of riboflavin include:

- Dairy products (milk, yogurt, cheese)
- Eggs
- Meat (especially organ meats like liver)
- Green leafy vegetables
- Whole grains and enriched grain products
- Mushrooms

Functions

Riboflavin performs several important functions:

- 1. Oxidation-Reduction Reactions: As components of FMN and FAD, riboflavin participates in numerous redox reactions in energy metabolism.
- 2. Energy Production: Involved in the electron transport chain, fatty acid oxidation, and the Krebs cycle.
- 3. Antioxidant Protection: Contributes to glutathione reductase activity, which maintains reduced glutathione levels for antioxidant defense.
- 4. Vitamin Metabolism: Required for the conversion of vitamin B6 to its MATS Center For Distance & Online Education, MATS University



active form and the conversion of tryptophan to niacin.

5. Protein and Fat Metabolism: Facilitates the breakdown and utilization of proteins and fats.

Deficiency

Riboflavin deficiency, known as ariboflavinosis, is characterized by:

- Seborrheic dermatitis
- Normochromic, normocytic anemia
- Photophobia and burning sensation in the eyes
- Peripheral neuropathy

Risk factors for deficiency include:

- Limited dairy consumption
- Chronic alcoholism
- Certain medications (psychotropic drugs, oral contraceptives)
- Increased requirements during pregnancy and lactation

Recommended Dietary Allowance (RDA)

- Adult males: 1.3 mg
- Adult females: 1.1 mg
- Pregnant women: 1.4 mg
- Lactating women: 1.6 mg

Niacin (Vitamin B3)

Niacin refers to nicotinic acid and nicotinamide (niacinamide), which function as



precursors to the coenzymes nicotinamide adenine dinucleotide (NAD) and nicotinamide adenine dinucleotide phosphate (NADP). Niacin is unique among B vitamins because it can be synthesized in limited amounts from the amino acid tryptophan.

Sources

Dietary sources of niacin include:

- Whole and enriched grains
- Coffee
- Mushrooms

Additionally, tryptophan-rich foods like eggs and milk contribute to niacin status through conversion (approximately 60 mg of tryptophan yields 1 mg of niacin).

Functions

Niacin plays crucial roles in:

- 1. Energy Metabolism: NAD and NADP function as electron carriers in hundreds of redox reactions, particularly in glycolysis, the Krebs cycle, and the electron transport chain.
- 2. Cell Signaling: Participates in signaling pathways through NAD-dependent enzymes like sirtuins, which influence gene expression and cellular aging.
- 3. Lipid Metabolism: Pharmacological doses of nicotinic acid (but not nicotinamide) lower blood lipids by inhibiting triglyceride synthesis in the liver.
- 4. Antioxidant Function: NADPH provides reducing equivalents for regenerating reduced glutathione and other antioxidant systems.

Deficiency

Severe niacin deficiency leads to pellagra, characterized by the "4 Ds":



- Dermatitis (photosensitive rash on sun-exposed skin)
- Diarrhea
- Dementia
- Death (if untreated)

Other symptoms include:

- Inflammation of mucous membranes
- Glossitis (bright red tongue)
- Vomiting
- Insomnia
- Disorientation
- Memory loss

Risk factors for deficiency include:

- Diets heavily reliant on corn (maize) as a staple, especially when not properly treated with alkali
- Chronic alcoholism
- Hartnup disease (a genetic disorder affecting tryptophan absorption)
- Carcinoid syndrome (excessive tryptophan conversion to serotonin)
- Pharmacological Uses

Niacin (as nicotinic acid) is used pharmacologically at doses much higher than nutritional requirements (1-3 g/day) to:

• Reduce LDL cholesterol and triglycerides



- Increase HDL cholesterol
- Improve cardiovascular outcomes

These high doses typically cause flushing, a side effect that can be mitigated by aspirin or extended-release formulations.

Recommended Dietary Allowance (RDA)

- Adult males: 16 mg NE (Niacin Equivalents)
- Adult females: 14 mg NE
- Pregnant women: 18 mg NE
- Lactating women: 17 mg NE

Pyridoxine (Vitamin B6)

Vitamin B6 exists in three natural forms: pyridoxine, pyridoxal, and pyridoxamine. In the body, these are converted to the active coenzyme form, pyridoxal 5'phosphate (PLP).

Sources

Good dietary sources of vitamin B6 include:

- Potatoes and other starchy vegetables
- Bananas
- Nuts and seeds
- Legumes

Functions

Vitamin B6 serves as a coenzyme in more than 100 enzymatic reactions, including:

1. Amino Acid Metabolism: Essential for transamination, decarboxylation,



and other reactions in amino acid metabolism.

- 2. Glycogen Phosphorylase: Necessary for glycogenolysis, the breakdown of glycogen.
- 3. Homocysteine Metabolism: Facilitates the conversion of homocysteine to cysteine.
- 4. Immune Function: Supports immune system function and antibody production.

Deficiency

Vitamin B6 deficiency can lead to:

- Microcytic anemia (not responsive to iron)
- Peripheral neuropathy
- Dermatitis
- Glossitis (inflammation of the tongue)
- Depression and confusion
- Electroencephalographic abnormalities
- Seizures (in severe cases)

Risk factors for deficiency include:

- Chronic alcoholism
- Certain medications (isoniazid, penicillamine, oral contraceptives)
- Kidney disease
- Autoimmune disorders
- Elderly individuals

Toxicity



Unlike most water-soluble vitamins, vitamin B6 can cause toxicity when taken in large doses (typically>1,000 mg/day over extended periods), resulting in:

- Severe sensory neuropathy
- Ataxia
- Skin lesions
- Photosensitivity
- Nausea and heartburn

Recommended Dietary Allowance (RDA)

- Adult males (19-50 years): 1.3 mg
- Adult females (19-50 years): 1.3 mg
- Males (>50 years): 1.7 mg
- Females (>50 years): 1.5 mg
- Pregnant women: 1.9 mg
- Lactating women: 2.0 mg

Folate (Vitamin B9)

Folate, also known as vitamin B9, refers to a group of compounds with similar nutritional properties. The term "folate" encompasses naturally occurring food folates, while "folic acid" specifically denotes the synthetic form used in supplements and fortified foods.

Sources

Dietary sources of folate include:

- Dark green leafy vegetables (spinach, kale, collard greens)
- Legumes (lentils, chickpeas, black beans)



Asparagus

.

- Broccoli
- Citrus fruits
- Liver
- Fortified grains and cereals

Folic acid from fortified foods and supplements has higher bioavailability (about 85%) than natural food folates (about 50%).

Forms and Metabolism

In the body, folate is converted to its active form, tetrahydrofolate (THF), which serves as a carrier of one-carbon units in various biochemical reactions. Folate metabolism is closely linked to vitamin B12, and deficiency of either can affect the function of both.

Functions

Folate plays crucial roles in:

- 1. DNA Synthesis and Repair: Essential for the synthesis of purines and pyrimidines, the building blocks of DNA.
- 2. Cell Division: Critical for rapidly dividing cells, especially during periods of growth and development.
- 3. Amino Acid Metabolism: Involved in the metabolism of several amino acids, including the conversion of homocysteine to methionine.
- 4. Gene Expression: Participates in DNA methylation, which influences gene expression.
- 5. Red Blood Cell Formation: Required for proper erythropoiesis.



Deficiency

Folate deficiency can result in:

- Megaloblastic anemia (characterized by large, immature red blood cells)
- Elevated homocysteine levels (associated with increased cardiovascular risk)
- Fatigue and weakness
- Irritability and cognitive impairment
- Neural tube defects in developing embryos
- Tongue inflammation (glossitis)
- Gastrointestinal disturbances

Risk factors for deficiency include:

- Poor dietary intake
- Alcoholism
- Malabsorption disorders
- Pregnancy (due to increased requirements)
- Certain medications (anticonvulsants, methotrexate, sulfasalazine)
- Genetic variations affecting folate metabolism (e.g., MTHFR polymorphisms)

Pregnancy and Neural Tube Defects

Adequate folate status before and during early pregnancy significantly reduces the risk of neural tube defects (NTDs) like spina bifida and anencephaly. This discovery led to mandatory folic acid fortification of grain products in many countries, which has successfully reduced NTD rates.

NUTRIENTS

Women of childbearing age are advised to consume 400-800 ug of folic acid MATS Center For Distance & Online Education, MATS University



daily from supplements or fortified foods, in addition to dietary folate, to ensure sufficient levels during early pregnancy, when many women don't yet know they're pregnant.

Recommended Dietary Allowance (RDA)

- Adults: 400 µg DFE (Dietary Folate Equivalents)
- Pregnant women: 600 µg DFE
- Lactating women: 500 µg DFE

 $(1 \ \mu g \ DFE = 1 \ \mu g \ food \ folate = 0.6 \ \mu g \ folic \ acid \ from \ fortified \ food \ or \ supplements$ consumed with food = 0.5 μg folic acid from supplements taken on an empty stomach)

Vitamin B12 (Cobalamin)

Vitamin B12 is a complex organometallic compound containing cobalt at its center. It exists in several forms, including cyanocobalamin, hydroxocobalamin, methylcobalamin, and adenosylcobalamin, with the latter two serving as active coenzymes in human metabolism.

Sources

Vitamin B12 is naturally found almost exclusively in animal-derived foods:

- Meat, especially organ meats like liver
- Fish and shellfish
- Eggs
- Dairy products
- Fortified nutritional yeast
- Fortified plant-based milk and cereals

Vegans need to rely on fortified foods or supplements to meet their vitamin B12



requirements.

Absorption and Transport

Vitamin B12 absorption is a complex process requiring:

- 1. Gastric acid and pepsin to release B12 from food proteins
- 2. R-proteins in saliva that bind and protect B12 in the acidic stomach
- 3. Intrinsic factor, secreted by gastric parietal cells, which binds B12 in the small intestine
- 4. Specific receptors in the ileum for the B12-intrinsic factor complex
- 5. Transcobalamin II for transport in the bloodstream

This elaborate absorption mechanism makes B12 particularly vulnerable to malabsorption.

Functions

Vitamin B12 serves several critical functions:

- DNA Synthesis: Required for the conversion of homocysteine to methionine and subsequent production of S-adenosylmethionine, essential for DNA methylation and synthesis.
- 2. Red Blood Cell Formation: Works with folate to support erythropoiesis.
- 3. Energy Metabolism: Adenosylcobalamin serves as a coenzyme in the conversion of methylmalonyl-CoA to succinyl-CoA, an important step in fatty acid and amino acid metabolism.
- 4. Homocysteine Metabolism: Along with folate, helps convert homocysteine to methionine, thereby preventing hyperhomocysteinemia.

Deficiency



Vitamin B12 deficiency, which often develops gradually over years, can cause:

- Megaloblastic anemia (often concurrent with folate deficiency)
- Neurological symptoms (peripheral neuropathy, dementia, ataxia)
- Fatigue and weakness
- Glossitis (smooth, red tongue)
- Gastrointestinal disturbances
- Depression and mood changes
- Memory impairment

Causes of deficiency include:

- Insufficient dietary intake (common in strict vegetarians and vegans)
- Pernicious anemia (autoimmune destruction of gastric parietal cells)
- Gastric or ileal resection
- Atrophic gastritis (common in the elderly)
- Crohn's disease affecting the ileum
- Chronic use of acid-reducing medications
- Bacterial overgrowth
- Parasitic infections (fish tapeworm)

Special Consideration: Storage and Deficiency Development

Unlike other water-soluble vitamins, vitamin B12 is stored in significant amounts in the liver (3-5 mg total body stores). Consequently, deficiency may take 3-5 years to develop after cessation of intake or absorption, making early detection challenging.



- Adults: 2.4 µg
- Pregnant women: 2.6 µg
- Lactating women: 2.8 µg

Adults over 50 years are advised to meet most of their B12 requirements through supplements or fortified foods due to the high prevalence of atrophic gastritis and reduced absorption in this age group.

Vitamin C (Ascorbic Acid)

Vitamin C, or ascorbic acid, is a six-carbon lactone synthesized from glucose in most mammals, but not in humans, who lack the enzyme L-gulonolactone oxidase. This evolutionary loss necessitates dietary intake of vitamin C.

Sources

Rich sources of vitamin C include:

- Citrus fruits (oranges, grapefruits, lemons)
- Strawberries and kiwifruit
- Bell peppers
- Broccoli and Brussels sprouts
- Tomatoes
- Potatoes
- Leafy greens
- Guava, papaya, and other tropical fruits

Functions

Vitamin C performs numerous functions in the body:



- 1. Collagen Synthesis: Acts as a cofactor for prolyl hydroxylase and lysyl hydroxylase, enzymes crucial for stabilizing the collagen triple helix structure.
- Antioxidant Activity: Protects cells from oxidative damage by directly neutralizing free radicals and regenerating other antioxidants, including vitamin E.
- 3. Immune Function: Supports various aspects of immunity, including enhancing neutrophil function, promoting lymphocyte proliferation, and supporting epithelial barrier function.
- Iron Absorption: Enhances non-heme iron absorption by reducing ferric iron (Fe³z) to ferrous iron (Fe²z) and forming a soluble complex.
- 5. Neurotransmitter Synthesis: Serves as a cofactor for enzymes involved in the synthesis of catecholamines (dopamine, norepinephrine) and peptide hormones.
- 6. Carnitine Synthesis: Required for the hydroxylation steps in carnitine biosynthesis, essential for fatty acid transport into mitochondria.
- 7. Cholesterol Metabolism: Involved in the conversion of cholesterol to bile acids.

Deficiency

Severe vitamin C deficiency leads to scurvy, characterized by:

- Fatigue and weakness
- Swollen, bleeding gums
- Poor wound healing
- Perifollicular hemorrhages
- Joint pain

- Anemia
- Petechiae (pinpoint hemorrhages under the skin)
- Corkscrew hairs
- Depression
- Internal bleeding and eventually death if untreated

Mild deficiency may present as:

- Fatigue
- Malaise
- Gum inflammation
- Easy bruising
- Impaired immune function
- Delayed wound healing

Recommended Dietary Allowance (RDA)

- Adult males: 90 mg
- Adult females: 75 mg
- Pregnant women: 85 mg
- Lactating women: 120 mg
- Smokers: Additional 35 mg due to increased oxidative stress

Many experts suggest that optimal intake for health benefits may be higher, in the range of 200-400 mg/day.

Factors Affecting Vitamin Bioavailability and Requirements

NUTRIENTS

Notes



Several factors influence the bioavailability of vitamins and individual requirements:

Food Processing and Preparation

- Cooking methods can reduce water-soluble vitamin content through leaching and heat degradation
- Extended storage decreases vitamin content, particularly for vitamins C, folate, and thiamin
- Milling of grains removes B vitamins concentrated in the outer layers
- Some food preparation methods enhance bioavailability (e.g., fermentation, sprouting)

Physiological Factors

- Age: Elderly individuals may have reduced absorption capacity for certain vitamins
- Pregnancy and lactation increase requirements for most vitamins
- Growth periods in childhood and adolescence elevate vitamin needs
- Physical activity level affects B vitamin requirements for energy metabolism

Health Conditions

- Malabsorption disorders (celiac disease, Crohn's disease, cystic fibrosis)
- Liver disease affects storage and metabolism of fat-soluble vitamins
- Kidney disease alters vitamin D metabolism
- Inflammatory conditions increase oxidative stress and antioxidant requirements

Drug-Nutrient Interactions



- Anticonvulsants interfere with vitamin D metabolism
- Metformin may reduce vitamin B12 absorption
- Antibiotics can disrupt vitamin K synthesis by gut bacteria
- Statins may deplete coenzyme Q10 (not a vitamin but has vitamin-like functions)
- Genetic Factors
- Polymorphisms in genes encoding enzymes involved in vitamin metabolism (e.g., MTHFR for folate metabolism)
- Variation in vitamin D receptor gene affecting vitamin D action
- Nutrigenetic differences in optimal vitamin E isoform requirements

Vitamin Supplementation: Considerations and Controversies

Vitamin supplementation remains a topic of ongoing research and debate in nutritional science. Key considerations include:

- Specific population groups with increased requirements:
 - Pregnant and lactating women
 - > Elderly individuals
 - > Those with restricted diets (vegans, food allergies)
 - > Individuals with mal absorption disorders

UNIT 07. Minerals – Calcium, Iron, Iodine and Zinc

Minerals are substances that do not contain carbon that are required for a plethora of physiological processes in the human body. Unlike vitamins, minerals cannot be produced by living organisms, adding to the necessity of obtaining them through diet. This part discusses four essential minerals: calcium, iron, iodine, and zinc. Each is essential to health, whether providing skeletal structure, enabling oxygen



transport, regulating metabolism, or providing functional support to the immune system. Knowing where this five basic chips come from, their purposes, how much we need to consume and what happens if we are deficient or deficient is vital to our health.

Calcium

Calcium, which accounts for approximately 1–2% of adult body weight, is the most prevalent mineral in our body.99% of the body calcium is localized in bones and teeth. In addition to its structural function, calcium is a key player in many physiologic processes such as nerve transmission, muscle contraction, blood clotting, and enzyme regulation.

Functions of Calcium

Bone Structure and Strength: It achieves bone and teeth rigidity and structure with the combination of phosphorus-form Hydroxyapatite crystals. It also acts as a calcium storage tank, and is in continuous bathe-exchange with bone and blood to help keep blood calcium levels where they belong.

Neuromuscular Function: The key role of calcium ions (Ca^2z) is transmitting nerve impulses and in the contraction and relaxation of muscles. Calcium channels open, calcium enters the cell, and neurotransmitter release is triggered when a nerve is stimulated. In muscle cells, Calcium binds to troponin, setting off a chain of events resulting in muscle contraction.

Blood Clotting: Calcium acts as a cofactor for many coagulation cascade clotting factors. In the case of not enough calcium, the clotting process of blood would become affected, and blood would be too much bleeding.

Cell Signaling

Calcium functions as an intracellular messenger, regulating various cellular processes including cell division, hormone secretion, and enzyme activation.

Other Functions



Calcium is involved in blood pressure regulation, immune function, and may play a role in reducing the risk of colorectal cancer.

Calcium Metabolism and Homeostasis

Calcium homeostasis is tightly regulated through the coordinated actions of the parathyroid hormone (PTH), calcitonin, and the active form of vitamin D (1,25-dihydroxyvitamin D).

When blood calcium levels decrease, the parathyroid glands release PTH, which:

- Increases bone resorption, releasing calcium into the bloodstream
- Enhances calcium reabsorption in the kidneys
- Stimulates the kidneys to convert vitamin D to its active form, which increases intestinal calcium absorption

Conversely, when blood calcium levels rise, the thyroid gland secretes calcitonin, which inhibits bone resorption and enhances calcium excretion through the kidneys.

Dietary Sources of Calcium

Dairy Products

Dairy products are among the richest dietary sources of calcium, providing approximately 250-300 mg per serving. These include:

- Milk (cow's, goat's)
- Yogurt
- Cheese (particularly hard varieties like parmesan and cheddar)

Plant Sources

Several plant foods contain significant amounts of calcium:

- Leafy green vegetables (kale, collard greens, bok choy)
- Broccoli



- Fortified plant milks (soy, almond, oat)
- Calcium-set tofu
- Nuts and seeds (especially almonds and sesame seeds)
- Legumes

Other Sources

- Calcium-fortified foods (orange juice, breakfast cereals)
- Small fish consumed with bones (sardines, canned salmon)
- Molasses

Calcium Absorption and Bioavailability

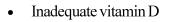
The absorption of dietary calcium primarily occurs in the small intestine, with absorption rates varying from 10-40% depending on several factors:

Enhancing Factors

- Vitamin D (essential for active calcium absorption)
- Adequate stomach acid (helps solubilize calcium)
- Moderate protein intake
- Lactose (in dairy products)

Inhibiting Factors

- Phytates (found in whole grains, legumes, nuts)
- Oxalates (found in spinach, rhubarb, beet greens, chocolate)
- High fiber intake
- Excessive phosphorus consumption



• Advanced age (absorption decreases with aging)

Recommended Intake

The recommended dietary allowance (RDA) for calcium varies by age, sex, and life stage:

- Infants (0-6 months): 200 mg/day (Adequate Intake)
- Infants (6-12 months): 260 mg/day (Adequate Intake)
- Children (1-3 years): 700 mg/day
- Children (4-8 years): 1,000 mg/day
- Children and adolescents (9-18 years): 1,300 mg/day
- Adults (19-50 years): 1,000 mg/day
- Adult men (51-70 years): 1,000 mg/day
- Adult women (51-70 years): 1,200 mg/day
- Adults (71+ years): 1,200 mg/day
- Pregnant and lactating women: Same as age-appropriate recommendation

Calcium Deficiency

Causes

Calcium deficiency (hypocalcemia) can result from:

- Insufficient dietary intake
- Poor absorption (due to vitamin D deficiency, gastrointestinal disorders)
- Excessive losses (kidney disease, certain medications)

Notes



• Endocrine disorders affecting calcium regulation

Short-term Effects

Acute hypocalcemia may present with:

- Numbness and tingling in fingers, toes, and lips
- Muscle cramps and spasms
- Lethargy and confusion
- Abnormal heart rhythms
- Seizures (in severe cases)

Long-term Effects

Chronic calcium deficiency contributes to:

- Osteopenia and osteoporosis (reduced bone density)
- Increased fracture risk
- Rickets in children (poor bone mineralization)
- Dental problems
- Potential links to hypertension and certain cancers

Calcium Excess and Toxicity

Hypercalcemia (excessive blood calcium) typically results from disorders affecting calcium regulation rather than dietary excess. However, excessive supplementation can contribute.

Causes

- Hyperparathyroidism
- Certain cancers
- Excessive vitamin D supplementation

- Prolonged immobilization
- Excessive calcium supplementation (usually >2,500 mg/day)

Effects

- Constipation
- Kidney stones
- Soft tissue calcification (including blood vessels and kidneys)
- Impaired absorption of other minerals (iron, zinc, magnesium)
- Mental confusion
- Abnormal heart rhythms
- Coma (in severe cases)

The tolerable upper intake level (UL) for calcium is 2,500 mg/day for adults.

Clinical Applications and Special Considerations

Osteoporosis Prevention and Management

Adequate calcium intake throughout life, particularly during adolescence when peak bone mass is established, is crucial for osteoporosis prevention. For individuals with osteoporosis, calcium supplementation (often with vitamin D) is typically recommended alongside medications that reduce bone resorption.

Calcium Supplementation

Common forms include:

- Calcium carbonate (40% elemental calcium, best absorbed with food)
- Calcium citrate (21% elemental calcium, can be taken without food)
- Calcium phosphate, lactate, and gluconate

Recommendations for effective supplementation:



- Divide doses (d"500 mg elemental calcium per dose)
- Take with meals for improved absorption (except calcium citrate)
- Ensure adequate vitamin D status
- Avoid taking simultaneously with certain medications

Iron is required for proper immune system function, including lymphocyte proliferation and the generation of reactive oxygen species used by neutrophils to kill pathogens.

Cognitive Function

Iron is necessary for neurotransmitter synthesis, myelination, and neuronal energy metabolism. Adequate iron status is crucial for cognitive development in children and cognitive function across all ages.

Iron Metabolism and Homeostasis

The human body contains approximately 3-4 grams of iron, with about 70% found in hemoglobin, 10% in myoglobin, 20% in storage forms (ferritin and hemosiderin), and a small amount in transport (transferrin) and enzymatic forms.

Unlike many nutrients, iron has no regulated excretion pathway. Iron homeostasis is primarily maintained through regulation of absorption from the gastrointestinal tract.

Absorption

Dietary iron exists in two forms:

- Heme iron (found in animal foods): More readily absorbed (15-35% bioavailability)
- Non-heme iron (found in plant foods and supplements): Less bioavailable
 (2-20%)

Iron absorption occurs primarily in the duodenum through a complex process:

1. Gastric acid solubilizes non-heme iron and releases heme iron from proteins



- Dietary reducing agents (vitamin C) convert ferric iron (Fe³z) to more absorbable ferrous iron (Fe²z)
- 3. Iron crosses the intestinal mucosa through specific transporters (DMT1 for non-heme iron, HCP1 for heme iron)
- 4. Within enterocytes, iron can be:
 - > Stored as ferritin
 - > Transported into circulation via ferroportin

Transport

In blood, iron is bound to transferrin, a transport protein that delivers iron to tissues throughout the body, particularly to the bone marrow for erythropoiesis.

Storage

Excess iron is stored as ferritin and hemosiderin, primarily in the liver, spleen, and bone marrow. These stores can be mobilized during periods of increased demand or insufficient intake.

Regulation

Iron homeostasis is regulated primarily by hepcidin, a peptide hormone produced by the liver. Hepcidin binds to ferroportin, causing its internalization and degradation, thereby reducing iron export from enterocytes and macrophages into circulation.

Hepcidin production increases in response to:

- High iron status
- Inflammation
- Infection

Hepcidin production decreases in response to:



- Iron deficiency
- Hypoxia
- Increased erythropoiesis

Dietary Sources of Iron

Animal Sources (Heme Iron)

- Red meat (especially organ meats like liver)
- Poultry (dark meat contains more iron than white meat)
- Fish and seafood (particularly oysters, clams, sardines)

Plant Sources (Non-heme Iron)

- Legumes (lentils, chickpeas, beans)
- Tofu and tempeh
- Dark green leafy vegetables (spinach, kale, collard greens)
- Whole grains and fortified cereals
- Dried fruits (especially apricots, prunes, raisins)
- Nuts and seeds (particularly pumpkin seeds)
- Blackstrap molasses

Iron Absorption and Bioavailability

The bioavailability of iron varies significantly depending on several factors:

Enhancing Factors

• Vitamin C (ascorbic acid): Forms soluble complexes with iron and reduces ferric to ferrous iron



- Meat, fish, and poultry: Contain the "MFP factor" that enhances nonheme iron absorption
- Fermented foods: Organic acids produced during fermentation enhance absorption
- Citric, lactic, and malic acids: Form soluble complexes with iron

Inhibiting Factors

- Phytates (found in whole grains, legumes, nuts): Form insoluble complexes with iron
- Polyphenols (found in tea, coffee, wine, certain vegetables): Bind iron, reducing absorption
- Calcium: Competes with iron for absorption when consumed simultaneously
- Certain medications (antacids, proton pump inhibitors): Reduce stomach acid, decreasing iron solubility
- Excess zinc or manganese: Compete for absorption pathways

Recommended Intake

The recommended dietary allowance (RDA) for iron varies by age, sex, and life stage, reflecting differences in physiological needs:

- Infants (0-6 months): 0.27 mg/day (Adequate Intake)
- Infants (7-12 months): 11 mg/day
- Children (1-3 years): 7 mg/day
- Children (4-8 years): 10 mg/day
- Children (9-13 years): 8 mg/day
- Adolescent boys (14-18 years): 11 mg/day



- Adolescent girls (14-18 years): 15 mg/day
- Adult men (19+ years): 8 mg/day
- Adult women (19-50 years): 18 mg/day
- Adult women (51+ years): 8 mg/day
- Pregnant women: 27 mg/day
- Lactating women: 9-10 mg/day

Vegetarians and vegans typically require 1.8 times these amounts due to the lower bioavailability of non-heme iron.

Iron Deficiency

Iron deficiency develops progressively in stages:

- 1. Depleted iron stores (decreased ferritin)
- 2. Iron-deficient erythropoiesis (decreased transferrin saturation, increased transferrin receptor)
- 3. Iron deficiency anemia (decreased hemoglobin, microcytic hypochromic anemia)

Causes

- Insufficient dietary intake
- Poor absorption (gastrointestinal disorders, achlorhydria)
- Increased requirements (pregnancy, growth periods, menstruation)
- Blood loss (menstrual, gastrointestinal bleeding, frequent blood donation)
- Parasitic infections

Symptoms

- Fatigue and weakness
- Pale skin and mucous membranes
- Shortness of breath, especially with exertion
- Dizziness and headaches
- Cold sensitivity (hands and feet)
- Brittle nails, hair loss
- Impaired cognitive function and decreased work capacity
- Pica (craving for non-food items like ice or clay)
- Restless leg syndrome
- Impaired immune function and increased susceptibility to infections

Populations at Risk

- Infants and young children
- Adolescent girls and women of reproductive age
- Pregnant women
- Athletes (particularly endurance athletes)
- Frequent blood donors
- Individuals with gastrointestinal disorders
- Vegetarians and vegans

Iron Overload and Toxicity

Excess iron accumulation can be just as harmful as deficiency. Iron overload typically results from:

Causes

NUTRIENTS

Notes



- Genetic disorders (hemochromatosis)
- Multiple blood transfusions
- Excessive supplementation
- Certain anemias with ineffective erythropoiesis

Effects

- Liver damage and cirrhosis
- Pancreatic damage (diabetes mellitus)
- Heart damage (cardiomyopathy, heart failure)
- Joint damage (arthropathy)
- Skin pigmentation changes
- Endocrine disruption
- Increased susceptibility to certain infections
- Potential link to neurodegenerative diseases

The tolerable upper intake level (UL) for iron is 45 mg/day for adults. Acute iron toxicity can occur with ingestion of large amounts of iron supplements, particularly in children, requiring emergency medical intervention.

Clinical Applications and Special Considerations

Diagnosis and Assessment

Iron status assessment typically includes:

- Hemoglobin and hematocrit
- Mean corpuscular volume (MCV) and red cell distribution width (RDW)

- Serum ferritin (reflects iron stores)
- Transferrin saturation
- Soluble transferrin receptor (increased in iron deficiency)
- Zinc protoporphyrin (increased in iron deficiency)

Iron Supplementation

Common forms include:

- Ferrous sulfate (20% elemental iron)
- Ferrous gluconate (12% elemental iron)
- Ferrous fumarate (33% elemental iron)
- Recommendations for effective supplementation:
- Take between meals for maximum absorption (though may cause more gastrointestinal side effects)
- Avoid simultaneous consumption with calcium-rich foods, tea, coffee
- Consider vitamin C co-supplementation to enhance absorption
- Start with lower doses to minimize side effects (constipation, nausea, abdominal discomfort)
- Extended-release formulations may reduce side effects but may also reduce absorption

Special Populations

- Pregnant women: Increased requirements due to expanded blood volume, fetal demands, and preparation for blood loss during delivery
- Athletes: May have increased needs due to hemolysis, gastrointestinal bleeding, and increased iron losses in sweat



- Blood donors: May require supplementation to replenish iron stores
- Individuals with gastrointestinal disorders: May need specialized supplementation approaches
- Infants: Full-term breastfed infants typically have sufficient iron for the first 6 months; thereafter, complementary foods or supplements may be necessary.

Iodine

Iodine is a trace element essential for the synthesis of thyroid hormones, which regulate metabolism, growth, and development. Despite being required in minute amounts, iodine deficiency affects approximately 2 billion people worldwide and is a leading cause of preventable brain damage.

Functions of Iodine

Thyroid Hormone Synthesis

Iodine's primary function is as a component of the thyroid hormones thyroxine (T4) and triiodothyronine (T3). These hormones regulate:

- Basal metabolic rate
- Cellular metabolism
- Growth and development
- Brain and nervous system development during fetal life and early childhood
- Protein synthesis
- Body temperature
- Heart rate and cardiac output

Other Functions

While thyroid hormone synthesis represents iodine's principal role, research MATS Center For Distance & Online Education, MATS University suggests potential additional functions:

- Antioxidant properties
- Immune modulation
- Possible antibacterial effects in the gastric environment
- Role in wound healing

Iodine Metabolism and Homeostasis

Absorption and Transport

Iodine, consumed primarily as iodide, is rapidly and almost completely absorbed in the stomach and small intestine. Once in circulation, iodide is transported to various tissues, with the thyroid gland concentrating it most efficiently through the sodiumiodide symporter (NIS).

Thyroid Hormone Synthesis

The thyroid gland concentrates iodide from the bloodstream at levels 20-40 times higher than plasma. Within the thyroid:

- 1. Iodide is oxidized to iodine by thyroid peroxidase (TPO)
- 2. Iodine is incorporated into tyrosine residues on thyroglobulin, forming monoiodotyrosine (MIT) and diiodotyrosine (DIT)
- 3. MIT and DIT couple to form T3 and T4
- 4. Thyroglobulin is hydrolyzed, releasing T3 and T4 into circulation

Regulation

Iodine uptake and thyroid hormone synthesis are regulated by:

- Thyroid-stimulating hormone (TSH) from the pituitary gland
- The iodine content of the thyroid gland itself (Wolff-Chaikoff effect)

Notes



• Deiodinases, which convert T4 to the more active T3 or inactive reverse T3

Excretion

Iodine is primarily excreted in urine, with small amounts lost through feces and sweat. Urinary iodine concentration serves as a reliable biomarker of recent iodine intake.

Dietary Sources of Iodine

Natural Sources

- Seafood (fish, shellfish, seaweed)
- Dairy products (due to iodine-containing cattle feed and disinfectants used in dairy processing)
- Eggs
- Meat and poultry (variable content)
- Fruits and vegetables grown in iodine-rich soils

Fortified Sources

- Iodized salt (the most common source globally)
- Bread (in some countries, including Australia and New Zealand)
- Processed foods containing iodized salt

Supplements

- Multivitamin/mineral preparations
- Prenatal vitamins
- Specific iodine supplements (potassium iodide, sodium iodide)

The iodine content of foods varies considerably depending on:

- Soil iodine content in the growing region
- Farming practices
- Irrigation water composition
- Food processing methods
- Use of iodophors in dairy production

Iodine Absorption and Bioavailability

Iodine is generally highly bioavailable, with absorption rates typically exceeding 90%. However, several factors can influence absorption and utilization:

Enhancing Factors

- Vitamin A sufficiency (supports thyroid hormone synthesis)
- Selenium adequacy (required for deiodinase function)
- Iron sufficiency (needed for TPO activity)

Inhibiting Factors

- Goitrogens: Substances that interfere with iodine uptake or thyroid hormone production
 - Thiocyanates and isothiocyanates (found in cruciferous vegetables, cassava, millet)
 - Flavonoids (found in soy, millet)
 - > Perchlorate (environmental contaminant)
- Excessive consumption of raw goitrogenic foods
- Selenium deficiency
- Iron deficiency

Recommended Intake



The recommended dietary allowance (RDA) for iodine varies by age, sex, and life stage:

- Infants (0-6 months): 110 µg/day (Adequate Intake)
- Infants (7-12 months): 130 µg/day (Adequate Intake)
- Children (1-8 years): 90 µg/day
- Children (9-13 years): 120 µg/day
- Adolescents and adults (14+ years): 150 µg/day
- Pregnant women: 220 µg/day
- Lactating women: 290 µg/day

Iodine Deficiency

Iodine deficiency disorders (IDD) encompass a spectrum of conditions affecting various age groups:

Causes

- Insufficient dietary intake (most common in regions with iodine-poor soil)
- Consumption of goitrogens without adequate iodine
- Increased requirements (pregnancy, lactation)
- Malabsorption disorders

Effects across Life Stages

Fetus

- Spontaneous abortion
- Stillbirth



- Congenital anomalies
- Neurological cretinism (mental retardation, deaf-mutism, spasticity)
- Myxedematous cretinism (mental retardation, hypothyroidism, stunted growth)

Neonate

- Neonatal hypothyroidism
- Increased infant mortality
- Neuropsychological deficits

Children and Adolescents

- Goiter (enlarged thyroid gland)
- Hypothyroidism
- Impaired mental function
- Retarded physical development
- Increased susceptibility to radiation-induced thyroid cancer

Adults

- Goiter
- Hypothyroidism
- Impaired mental function
- Reduced work productivity
- Increased risk of iodine-induced hyperthyroidism when iodine is reintroduced

Iodine Deficiency and Brain Development



Iodine deficiency's most significant impact is on brain development. Depending on the severity and timing of deficiency, consequences range from subtle impairments in cognition to severe intellectual disability. This occurs because:

- Thyroid hormones regulate neuronal migration, differentiation, and myelination
- The developing brain has a critical window for thyroid hormone action
- Once structural brain development is affected, damage is largely irreversible

Iodine Excess and Toxicity

While iodine deficiency is more prevalent globally, excessive iodine intake can also cause adverse effects:

Causes

- Excessive supplementation
- Consumption of seaweed with very high iodine content
- Certain medications (amiodarone, radiographic contrast agents)
- Excessive iodized salt consumption

Effects

- Iodine-induced hyperthyroidism (particularly in those previously iodine deficient)
- Iodine-induced hypothyroidism (Wolff-Chaikoff effect without escape)
- Thyroiditis
- Acne-like skin eruptions
- Gastrointestinal disturbances
- Allergic reactions

102



The tolerable upper intake level (UL) for iodine is $1,100 \,\mu\text{g/day}$ for adults.

Clinical Applications and Special Considerations

Iodine Status Assessment

Iodine status can be assessed through:

- Urinary iodine concentration (reflects recent intake)
- Thyroid size (goiter prevalence)
- Thyroid hormone levels (T4, T3, TSH)
- Thyroglobulin levels
- Neonatal screening programs

Iodine Prophylaxis and Treatment

Strategies to address iodine deficiency include:

- Salt iodization (the most cost-effective and widespread approach)
- Iodine supplementation (particularly for pregnant and lactating women)
- Iodized oil administration (in severely deficient areas)
- Fortification of other food vehicles (bread, water)

Special Populations

- Pregnant and lactating women: Have increased requirements and are priority groups for intervention
- Vegans: May be at higher risk of deficiency if not consuming iodized salt or supplements
- Individuals with thyroid disorders: May require careful monitoring of iodine intake

NUTRIENTS



Environmental Considerations

- Climate change and agricultural practices may affect soil iodine content
- Water fluoridation may compete with iodine uptake
- Environmental pollutants (perchlorate, thiocyanate) can interfere with iodine metabolism

Zinc

Zinc is an essential trace element involved in numerous aspects of cellular metabolism. It plays crucial roles in immune function, protein synthesis, wound healing, DNA synthesis, and cell division. Zinc is also important for normal growth and development during pregnancy, childhood, and adolescence.

Functions of Zinc

Enzymatic Functions

Zinc serves as a cofactor for over 300 enzymes across all six enzyme classes. Key zinc-dependent enzymes include:

- Carbonic anhydrase (acid-base balance)
- Alkaline phosphatase (bone mineralization)
- Alcohol dehydrogenase (alcohol metabolism)
- RNA polymerases (gene transcription)
- DNA polymerases (DNA replication)
- Matrix metalloproteinases (tissue remodeling)

Structural Functions

Zinc provides structural stability to various proteins and cell structures:

• Zinc finger proteins (transcription factors that regulate gene expression)

- Zinc-containing superoxide dismutase (antioxidant defense)
- Cell membranes (maintaining integrity and function)
- Hormone receptors (particularly for steroid hormones)

Regulatory Functions

Zinc plays vital roles in:

- Cell signaling pathways
- Apoptosis (programmed cell death)
- Hormone production, secretion, and action
- Neurotransmission
- Synaptic plasticity

Immune Function

Zinc is essential for:

- Development and function of innate immune cells (neutrophils, NK cells, macrophages)
- Development and function of adaptive immune cells (T and B lymphocytes)
- Production of cytokines
- Thymic function and thymulin activity

Growth and Development

Zinc is crucial for:

- Cell division and differentiation
- Protein synthesis



NUTRIENTS



- Growth hormone function
- Sexual maturation and reproductive function
- Cognitive development

Sensory Functions

Zinc plays a role in:

- Taste and smell perception (gustin is a zinc-containing protein)
- Vision (concentrated in retina and required for vitamin A metabolism)

Zinc Metabolism and Homeostasis

Absorption

Zinc absorption occurs primarily in the small intestine, particularly in the jejunum. The efficiency of absorption varies from 15-40% of dietary intake, influenced by:

- Dietary zinc content (absorption efficiency increases with lower intake)
- Zinc status (absorption increases with deficiency)
- Presence of inhibitors or enhancers

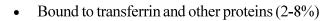
Two transport mechanisms are involved:

- A saturable, carrier-mediated process (predominant at low zinc intakes)
- Passive diffusion (becomes more significant at higher intakes)

Transport

In plasma, zinc is transported:

- Bound to albumin (60-70%)
- Bound to α , -macroglobulin (30-40%)



• As free zinc ions (a minimal amount)

Storage

Unlike iron, the body has no specialized zinc storage system. Instead, zinc is found in all tissues, with the highest concentrations in:

- Muscle (60% of total body zinc)
- Bone (30%)
- Liver and other organs (10%)

Excretion

Zinc homeostasis is maintained primarily through regulation of gastrointestinal absorption and excretion:

- Endogenous zinc is secreted into the gastrointestinal tract via pancreatic, biliary, and intestinal secretions
- Unabsorbed dietary and endogenous zinc is excreted in feces
- Small amounts are lost through urine, sweat, hair, skin cells, and seminal fluid

Regulation

Zinc homeostasis is regulated through:

- Metallothionein (metal-binding protein induced by zinc and other metals)
- ZIP transporters (import zinc into cytoplasm)
- ZnT transporters (export zinc from cytoplasm)
- Hormonal influences (including glucocorticoids and estrogen)

Dietary Sources of Zinc

Animal Sources



Animal foods provide zinc with high bioavailability:

- Oysters (exceptionally rich source)
- Red meat (beef, lamb)
- Poultry
- Fish and seafood
- Eggs
- Dairy products

Plant Sources

Plant foods contain zinc with lower bioavailability:

- Legumes (beans, lentils, chickpeas)
- Whole grains
- Nuts and seeds (particularly pumpkin seeds)
- Fortified breakfast cereals
- Tofu and tempeh

Zinc Absorption and Bioavailability

The bioavailability of zinc varies significantly depending on the food source and dietary composition:

Enhancing Factors

- Animal protein (contains amino acids that form soluble complexes with zinc)
- Organic acids (citric, lactic, malic acids)
- Fermentation (reduces phytate content)



• Germination and soaking of grains and legumes (activates phytases)

Inhibiting Factors

- Phytates (found in whole grains, legumes, nuts): The primary inhibitor of zinc absorption
- Certain fibers
- Calcium at high intakes
- Iron supplements (when taken simultaneously)
- Excessive copper or cadmium intake (compete for absorption)

Recommended Intake

The recommended dietary allowance (RDA) for zinc varies by age, sex, and life stage:

- Infants (0-6 months): 2 mg/day (Adequate Intake)
- Infants (7-12 months): 3 mg/day
- Children (1-3 years): 3 mg/day
- Children (4-8 years): 5 mg/day
- Children (9-13 years): 8 mg/day
- Adolescent and adult males (14+ years): 11 mg/day
- Adolescent and adult females (14+ years): 8 mg/day
- Pregnant women: 11 mg/day
- Lactating women: 12 mg/day

Vegetarians may require 50% more zinc than these recommendations due to lower bioavailability from plant sources.

NUTRIENTS



Zinc Deficiency

Causes

Zinc deficiency can result from:

- Inadequate dietary intake
- Increased requirements (growth, pregnancy, lactation)
- Malabsorption (celiac disease, inflammatory bowel disease)
- Excessive losses (burns, severe diarrhea)
- Genetic disorders (acrodermatitis enteropathica)
- Chronic diseases (liver disease, renal disease, sickle cell disease)
- Certain medications (penicillamine, diuretics)

Clinical Manifestations

Zinc deficiency presents with a spectrum of symptoms, reflecting zinc's diverse functions:

Growth and Development

- Growth retardation
- Delayed sexual maturation
- Hypogonadism

Dermatological

- Dermatitis (particularly around orifices and extremities)
- Hair loss
- Brittle nails

• Poor wound healing

Immune System

- Increased susceptibility to infections
- Thymic atrophy
- Lymphopenia
- Delayed wound healing

SELFASSESSMENT QUESTIONS

Multiple Choice Questions (MCQs):

- 1. Which of the following is a primary function of carbohydrates?
- a) Building and repairing tissues
- b) Providing energy
- c) Regulating body temperature
- d) Assisting in enzyme production
- 2. Which nutrient is responsible for the insulation and protection of organs?
- a) Proteins
- b) Carbohydrates
- c) Lipids
- d) Vitamins
- 3. Which of the following is a major dietary source of protein?
- a) Butter
- b) Rice

Notes

NUTRIENTS



c) Chicken

d) Sugar

4. Which disease is associated with excessive intake of saturated fats?

a) Hypertension

b) Type 2 diabetes

c) Coronary heart disease (CHD)

d) Osteoporosis

5. Which of the following is a fat-soluble vitamin?

a) Vitamin C

b) Vitamin B12

c) Vitamin D

d) Niacin

6. A deficiency of iron in the diet can lead to:

a) Rickets

b)Anemia

c) Goiter

d) Scurvy

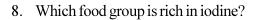
7. What is the primary function of calcium in the body?

a) Boosting metabolism

b) Strengthening bones and teeth

c) Producing red blood cells

d)Aiding digestion



a) Dairy products

b) Green leafy vegetables

c) Seafood

a) Vitamin A

b) Vitamin D

c) Vitamin E

d) Vitamin K

- 10. What is a common symptom of Type 2 diabetes?
- a) Sudden weight gain
- b) Increased thirst and frequent urination

c) Joint pain

d) Brittle nails

Short Answer Type Questions:

- 1. What are the main functions of carbohydrates in the body?
- 2. List three dietary sources of lipids.
- 3. What are the deficiency symptoms of protein malnutrition?
- 4. Name the four fat-soluble vitamins and their primary functions.
- 5. What is the difference between Type 1 and Type 2 diabetes?
- 6. How does hypertension affect overall health?
- 7. Why is milk considered a complete food?

NUTRIENTS

Notes



- 8. What is the function of iron in the body?
- 9. Name two diseases associated with obesity and explain their causes.
- 10. How does vitamin C help in wound healing?

Long Answer Type Questions:

- 1. Explain the functions, dietary sources, and deficiency symptoms of carbohydrates, proteins, and lipids.
- 2. Discuss the nutritional benefits of milk and milk products. How do they contribute to a balanced diet?
- 3. Describe the causes, symptoms, and prevention strategies for Type 2 diabetes.
- 4. Explain the impact of hypertension on health and discuss dietary measures to prevent and manage it.
- 5. Discuss the role of obesity in the development of chronic diseases like CHD.
- 6. Differentiate between fat-soluble and water-soluble vitamins, providing examples and their functions.
- 7. Explain the importance of minerals such as calcium, iron, iodine, and zinc in the human body.
- 8. How does a deficiency of vitamins like Vitamin A, D, E, and K affect human health?
- 9. Describe the classification of food groups and their significance in maintaining a balanced diet.
- 10. What are the primary causes of coronary heart disease (CHD), and how can dietary changes help prevent it?

Notes

FOOD ADULTERATION

MODULE -3

FOOD ADULTERATION

3.0 OBJECTIVES

- To understand the concept of food adulteration and its impact on human health.
- To identify common adulterants in food items and their harmful effects.
- To analyze different types of accidental contamination such as botulism, staphylococcal intoxication, and aflatoxin poisoning.
- To study the significance of food labels and nutritional labeling in processed foods.
- To explore various food laws, regulations, and standards, including PFA, FSSAI, Codex Alimentarius, Agmark, BIS, and others.

UNIT 08. PFA Definition of Food Adulteration

Food adulteration has emerged as a significant global concern affecting public health and food safety. The deliberate contamination or misrepresentation of food products compromises nutritional quality and poses serious health risks to consumers. This practice, driven primarily by economic gain, has infiltrated various segments of the food supply chain, from raw agricultural products to processed foods. The sophistication of adulteration techniques has evolved over time, making detection increasingly challenging and necessitating advanced analytical methods. The history of food adulteration dates back centuries, with documented cases from ancient civilizations where substances like chalk were added to flour or water was mixed with wine. However, the scale and complexity of adulteration have dramatically increased with industrialization and globalization of food systems. Today, food adulteration occurs in various forms - from the addition of harmful chemicals to enhance color or shelf-life, to the substitution of expensive ingredients with cheaper alternatives, to misrepresentation of food quality or origin. The consequences of



consuming adulterated food extend beyond immediate health risks to long-term public health implications. Economic losses are substantial, affecting not only consumers who pay premium prices for inferior products but also legitimate businesses whose reputations are tarnished by fraudulent practices within the industry. Additionally, food adulteration has social dimensions, often disproportionately affecting vulnerable populations with limited access to information or resources to identify adulterated products. This comprehensive examination of food adulteration explores its definition under the Prevention of Food Adulteration Act, common adulterants found in everyday food items, instances of accidental contamination, and the regulatory frameworks designed to combat these challenges. Through understanding the multifaceted nature of food adulteration, stakeholders across the food supply chain can work collaboratively to enhance food safety systems and protect consumer health.

1. Understanding Food Adulteration

Food adulteration, in its broadest sense, refers to the act of degrading the quality of food products, either by the addition of inferior substances or by the removal of vital elements. This practice fundamentally alters the nature, substance, and quality of foods from their original state, often rendering them harmful for human consumption or reducing their nutritional value.

The practice of food adulteration can be categorized into several types:

- Intentional Adulteration: This occurs when prohibited substances are deliberately added to food products to increase bulk, enhance appearance, or reduce manufacturing costs. For example, adding water to milk to increase volume, or using industrial dyes to enhance the color of spices.
- 2. Incidental Adulteration: This happens unintentionally during processing, handling, storage, or transportation of food products. Examples include the presence of pesticide residues in fruits and vegetables or the contamination of grains with rodent hair or excreta during storage.
- 3. Metallic Contamination: This involves the presence of metals in food products, often resulting from the use of substandard equipment in food processing or from environmental contamination. Heavy metals like lead, arsenic, mercury, and cadmium are particularly concerning due to their toxic effects on human health.

4. Packaging-Related Adulteration: This occurs when harmful chemicals from packaging materials leach into food products. For instance, the migration of plasticizers or printing ink components from packaging materials into food.

The motivations behind food adulteration are primarily economic. Adulterators aim to maximize profits by substituting expensive ingredients with cheaper alternatives or by extending the apparent quantity of a product through dilution. In some cases, adulteration is performed to mask the deterioration of food quality or to enhance cosmetic attributes like color, texture, or taste. The global nature of food supply chains has complicated the issue of food adulteration. As food products cross multiple borders and pass through numerous handlers before reaching consumers, opportunities for adulteration multiply. This has necessitated international cooperation in establishing standards and regulations to ensure food safety and authenticity. The socioeconomic impact of food adulteration extends beyond individual health concerns. It erodes consumer trust in food systems, distorts market competition, and can severely damage the reputation and economic viability of affected food sectors. In developing countries, where regulatory oversight may be limited, food adulteration can contribute to widespread nutritional deficiencies and health problems, further exacerbating socioeconomic challenges. Understanding the complex nature of food adulteration is essential for developing effective strategies to combat this issue. It requires a multifaceted approach involving strict regulatory frameworks, advanced detection technologies, consumer education, and industry accountability.

2. PFA Definition of Food Adulteration

The Prevention of Food Adulteration Act (PFA), first enacted in India in 1954, provides a comprehensive legal framework for addressing food adulteration. According to the PFA, a food is deemed to be adulterated if:

 The article sold by a vendor is not of the nature, substance, or quality demanded by the purchaser and is to his prejudice, or is not of the nature, substance, or quality which it purports or is represented to be.

This clause addresses misrepresentation in food products, where consumers receive something different from what they believe they are purchasing. For example, if a product labeled as pure honey contains added sugar syrup, it would be considered MATS Center For Distance & Online Education, MATS University

(mars) Notes



adulterated under this provision.

2. The article contains any other substance which affects injuriously the nature, substance, or quality thereof.

This encompasses the addition of harmful substances to food products. For instance, the addition of industrial dyes to enhance the color of spices or sweets falls under this category.

3. Any inferior or cheaper substance has been substituted wholly or in part for the article, so as to affect injuriously the nature, substance, or quality thereof.

This provision addresses economic adulteration, where more expensive ingredients are replaced with cheaper alternatives. An example would be the dilution of olive oil with less expensive vegetable oils.

4. Any constituent of the article has been wholly or in part abstracted so as to affect injuriously the nature, substance, or quality thereof.

This covers cases where valuable components of a food product are removed, diminishing its nutritional value or quality. For example, removing milk fat from dairy products and selling them as full-fat products.

5. The article has been prepared, packed, or kept under insanitary conditions whereby it has become contaminated or injurious to health.

This clause addresses hygiene and sanitation in food processing and storage. Contamination with pathogenic microorganisms due to poor sanitation practices falls under this category.

6. The article consists wholly or in part of any filthy, putrid, rotten, decomposed, or diseased animal or vegetable substance or is insect-infested or is otherwise unfit for human consumption.

This provision addresses the use of spoiled or contaminated raw materials in food production. For example, using rotten fruits in making jams or jellies.

7. The article contains any poisonous or other ingredient which renders it injurious to health.

This covers the presence of toxic substances in food, whether added intentionally or present as contaminants. Examples include heavy metals, pesticide residues, or prohibited preservatives.

8. The article has been mixed, colored, powdered, coated, stained, prepared, or packed with any substance in a manner whereby damage, deterioration, or inferiority is concealed.

This addresses practices that mask the deterioration or inferior quality of food products. For instance, using artificial colors to give the appearance of freshness to stale or substandard products.

9. The article contains any added poisonous or other added deleterious substance not authorized by the regulations.

This provision specifically targets unauthorized additives that may be harmful to health. It includes prohibited preservatives, artificial sweeteners, or flavor enhancers.

10. The article is in contravention of any standard laid down under PFA regulations for that particular food.

This encompasses violations of specific standards established for different food categories under PFA regulations. These standards may relate to composition, quality parameters, permissible additives, or labeling requirements.

The PFA definition thus encompasses a broad spectrum of food adulteration practices, addressing not only deliberate adulteration for economic gain but also quality degradation due to poor handling or processing practices. This comprehensive definition forms the foundation for regulatory actions against food adulteration, guiding inspection procedures, testing protocols, and enforcement measures.

It is worth noting that while the PFA has been largely superseded by the Food Safety and Standards Act of 2006 in India, its definitions and principles continue to influence food safety regulations not only in India but also in many other countries that have modeled their food safety laws on similar principles.

3. Adulterants in Commonly Consumed Food Items

The problem of food adulteration extends across various food categories, affecting everyday staples consumed by millions. Understanding common adulterants in





frequently consumed foods is crucial for consumer awareness and protection. Below is a detailed examination of adulterants found in major food categories:

Dairy Products

Nutrition for Health

- 1. Milk and Milk Products:
 - Water: The most common adulterant in milk, added to increase volume. While water itself may not be harmful, it significantly reduces the nutritional value of milk and can introduce microbial contaminants if the water is unsafe.
 - Starch and Rice Flour: Added to increase the thickness and viscosity of diluted milk. These substances can interfere with protein digestion and may cause digestive disorders when consumed regularly.
 - Detergents: Sometimes added to emulsify and homogenize fat with water to give a rich, thick texture to milk. Detergents can cause gastrointestinal problems and are particularly harmful to the intestinal tract.
 - Urea: Added to increase the solid content of milk and provide a whitish appearance. Urea is harmful to the liver and kidneys when consumed over a prolonged period.
 - Formalin: Used as a preservative to extend shelf life. Formalin is carcinogenic and can cause liver damage.
 - Vegetable Fat: Used as a substitute for milk fat in products like cheese and butter. While not necessarily harmful, this substitution reduces the nutritional quality and misrepresents the product.
 - Ammonium Sulphate: Added to adjust the lactometer reading of diluted milk. This chemical can cause digestive issues and is harmful to those with kidney problems.
- 2. Cheese:
 - Non-milk Fats: Vegetable oils are sometimes substituted for milk fat in cheese production to reduce costs.
 - Excessive Preservatives: Beyond permitted levels, preservatives like sorbic acid may be added to extend shelf life.

FOOD ADULTERATION

• Artificial Colors: Added to impart the characteristic yellow color in some cheese varieties, especially when inferior ingredients are used.

Edible Oils and Fats

- 1. Cooking Oils:
 - Argemone Oil: Atoxic oil from Argemone mexicana seeds often mixed with mustard oil. It can cause epidemic dropsy, a serious health condition characterized by swelling, respiratory distress, and even death.
 - Mineral Oil: Added to various edible oils to increase volume. Mineral oils are not metabolized by the body and can accumulate in tissues, potentially causing health issues.
 - Castor Oil: Sometimes mixed with edible oils due to its similar appearance. Castor oil has purgative properties and is not meant for culinary use.
 - Trans Fats: Created during the hydrogenation process of vegetable oils to increase shelf life. Trans fats are linked to increased risk of heart disease and stroke.
 - Rancid Oils: Old, oxidized oils reprocessed to remove odor and sold as fresh. Rancid oils contain harmful free radicals that can damage cells.

2. Butter and Ghee (Clarified Butter):

- Hydrogenated Fats: Cheaper vegetable fats substituted for milk fat.
- Artificial Colors: Particularly metanil yellow, added to impart the characteristic yellow color of ghee.
- Starch: Added to increase weight and volume.
- Animal Fat: Non-dairy animal fats sometimes used to substitute butter fat, which is problematic for vegetarians and for religious reasons.

121



Spices and Condiments

1. Turmeric Powder:

- Lead Chromate: Added to enhance the yellow color. Lead is a neurotoxin that accumulates in the body and can cause serious health problems.
- Metanil Yellow: A synthetic color added to enhance appearance. It is carcinogenic and can cause neurotoxicity.
- Chalk Powder: Added as a bulking agent. While not highly toxic, it has no nutritional value and can cause digestive issues.

2. Red Chili Powder:

- Brick Powder: Added as a bulking agent and to enhance color.
- Sudan Dyes: Industrial dyes added to enhance color. These are carcinogenic and banned for food use in many countries.
- Sawdust: Used as a bulking agent. It has no nutritional value and can cause digestive problems.

3. Black Pepper:

- Papaya Seeds: Added due to similar appearance. While not highly toxic, they do not provide the flavor or health benefits of black pepper.
- Dried Papaya Seeds: Mixed with black pepper to increase weight.
- Mineral Stones: Used to increase weight.

4. Cumin Seeds (Jeera):

- Grass Seeds: Similar in appearance but lacking cumin's flavor and properties.
- Charcoal Dust: Applied to enhance the color of the seeds.

• Stone Grit: Added to increase weight.

Grains and Pulses

- 1. Rice:
 - Plastic Rice: Synthetic rice grains made from plastic materials. These are non-digestible and can cause serious digestive problems.
 - Stone Particles: Added to increase weight.
 - Talc Powder: Applied to enhance appearance and gloss.

2. Wheat Flour:

- Chalk Powder: Added as a bulking agent.
- Sawdust: Used to increase volume.
- Boric Acid: Sometimes added as a preservative but is harmful to health.
- Benzoyl Peroxide: Used as a bleaching agent to make the flour appear whiter. While permitted at certain levels, excessive use can be harmful.

3. Pulses and Lentils:

- Kesari Dal (Lathyrus sativus): A cheaper pulse mixed with more expensive varieties. Regular consumption can cause lathyrism, a neurological disorder.
- Metanil Yellow: Used to color yellow lentils. It is carcinogenic and linked to neurological disorders.
- Lead Chromate: Used to enhance yellow color. Lead is a cumulative poison affecting the nervous system.
- Artificial Colors: Applied to enhance the appearance of pulses.

Sweeteners

1. Honey:





- Sugar Syrup: Added to increase volume and reduce cost. This dilutes the nutritional benefits of honey.
- High Fructose Corn Syrup: Used as a cheap substitute for natural honey.
- Invert Sugar: Added to mimic the properties of honey.
- Antibiotics: Present in honey due to their use in bee colonies, which can contribute to antibiotic resistance in humans.

2. Sugar:

- Chalk Powder: Added to increase weight.
- Washing Soda: Used to enhance whiteness.
- Sulfur Dioxide: Applied as a bleaching agent. Excessive amounts can cause respiratory problems.

3. Jaggery:

- Sand and Dirt: Added to increase weight.
- Chemical Colorants: Used to enhance color.
- Sodium Bicarbonate: Added to alter texture and appearance.

Beverages

1. Coffee:

- Chicory: Added to coffee powder to increase volume. While chicory is not harmful, excessive amounts can affect the flavor and quality of coffee.
- Date Pits: Ground and mixed with coffee powder.
- Tamarind Seeds: Used as a filler.

2. Tea:

• Used Tea Leaves: Dried and mixed with fresh tea.

- Artificial Colors: Added to enhance the color of tea leaves.
- Saw Dust: Used as a bulking agent.
- Iron Fillings: Sometimes added to increase weight.

Fruits and Vegetables

- 1. Fresh Produce:
 - Carbide Ripened Fruits: Calcium carbide used to artificially ripen fruits like bananas and mangoes. Carbide can contain traces of arsenic and phosphorus, which are harmful to humans.
 - Wax Coating: Applied to fruits like apples to enhance appearance and extend shelf life. Some waxes may contain harmful ingredients.
 - Color Enhancers: Artificial colors applied to vegetables to make them look fresher.
 - Oxytocin: Injected in vegetables like pumpkins to increase size. Oxytocin can disrupt hormonal balance when consumed regularly.

2. Fruit Juices:

- Artificial Sweeteners: Added to compensate for dilution.
- High Fructose Corn Syrup: Used as a cheaper alternative to natural fruit sugars.
- Artificial Colors and Flavors: Added to enhance appearance and taste, especially in diluted juices.
- Preservatives: Beyond permitted levels to extend shelf life.

Understanding these common adulterants is the first step toward consumer protection. Simple home tests can detect many common adulterants:

• For milk: Adding a few drops of iodine to milk can detect starch (turns blue-black if starch is present).





- For turmeric: Mixing with hydrochloric acid turns pure turmeric yellow, while adulterated turmeric with metanil yellow turns pink-red.
- For honey: Pure honey will not dissolve in water and will sink to the bottom, while adulterated honey with sugar syrup will dissolve.
- For black pepper: Genuine black pepper sinks in water, while papaya seeds float.

These simple tests, along with awareness about common adulterants, can help consumers make more informed choices and protect themselves from the health risks associated with adulterated foods.

4. Accidental Contamination

While intentional adulteration for economic gain receives significant attention, accidental contamination poses equally serious risks to food safety and public health. Unlike intentional adulteration, accidental contamination occurs unintentionally during food production, processing, storage, or distribution. Three significant forms of accidental contamination are botulism, staphylococcal intoxication, and aflatoxin intoxication. Each represents a distinct mechanism of food contamination with unique characteristics, health impacts, and prevention strategies.

Botulism

Botulism is a rare but potentially fatal illness caused by botulinum toxin, produced by the bacterium Clostridium botulinum. This neurotoxin is one of the most potent biological toxins known, with an estimated lethal dose of just 1 nanogram per kilogram of body weight.

Causative Agent and Conditions

Clostridium botulinum is an anaerobic, spore-forming bacterium widely distributed in soil, sediments, and the intestinal tracts of animals. The spores are heat-resistant and can survive in foods that are improperly processed. The bacterium produces the botulinum toxin under specific conditions:



- 1. Anaerobic environment: Absence of oxygen
- 2. Low acidity: pH greater than 4.6
- 3. Low sugar and salt content: Insufficient to inhibit growth
- 4. Temperature range: 3°C to 50°C (37.4°F to 122°F), with optimal growth at 35°C to 40°C (95°F to 104°F)
- 5. Adequate moisture: Water activity above 0.93

Foods Commonly Associated with Botulism

- 1. Home-canned foods with low acid content: Vegetables, meats, fish
- 2. Improperly processed commercially canned foods
- 3. Smoked or fermented fish
- 4. Honey (specifically for infant botulism)
- 5. Herb-infused oils
- 6. Baked potatoes wrapped in aluminum foil and left at room temperature
- 7. Garlic or herbs preserved in oil

Types of Botulism

- 1. Foodborne Botulism: Caused by consuming foods containing preformed botulinum toxin.
- 2. Infant Botulism: Occurs when C. botulinum spores colonize the intestinal tract of infants and produce toxin.
- 3. Wound Botulism: Results from C. botulinum infection in wounds, particularly associated with injectable drug use.
- 4. Adult Intestinal Colonization: Similar to infant botulism but in adults with altered gastrointestinal flora.



5. Iatrogenic Botulism: From therapeutic use of botulinum toxin.

Clinical Manifestations

Nutrition for Health

Symptoms typically appear 12 to 36 hours after toxin ingestion, though they can range from 6 hours to 10 days. The classic triad of symptoms includes:

- 1. Descending flaccid paralysis: Beginning with cranial nerves and proceeding downward
- 2. Absence of fever
- 3. Clear mental status

Specific symptoms include:

- Double vision (diplopia)
- Drooping eyelids (ptosis)
- Slurred speech (dysarthria)
- Difficulty swallowing (dysphagia)
- Dry mouth
- Muscle weakness progressing downward
- Respiratory failure (in severe cases)

Prevention Strategies in Food Processing

- 1. Proper Canning Techniques:
 - Use pressure canners for low-acid foods
 - Follow validated time-temperature protocols
 - Acidify foods to pH below 4.6 when appropriate
- 2. Temperature Control:



- Heat treatment at 121°C (250°F) for at least 3 minutes to destroy spores
- Maintain refrigeration below 3°C (38°F) to prevent toxin production
- 3. Other Control Measures:
 - Add preservatives like nitrites in meat products
 - Maintain high salt or sugar content when appropriate
 - Control water activity
 - Use multiple hurdle technology (combining preservation methods)

Regulatory Oversight and Monitoring

Food safety agencies worldwide have established specific regulations for controlling C. botulinum in foods, particularly in canned products. These include:

- 1. Scheduled processes: Validated time-temperature combinations for specific foods
- 2. Critical control points: Identifying and monitoring key steps where control can be applied
- 3. Product testing: Both for the presence of the organism and for the toxin
- 4. Recall protocols: Rapid response systems for potentially contaminated products

Staphylococcal Intoxication

Staphylococcal food poisoning is one of the most common foodborne illnesses worldwide, caused by enterotoxins produced by certain strains of Staphylococcus aureus. Unlike botulism, it typically results in acute symptoms but is rarely fatal in healthy individuals.

Causative Agent and Toxin Production

Staphylococcus aureus is a gram-positive, facultative anaerobic bacterium commonly



found on the skin and in the nasal passages of humans. Approximately 20-30% of the human population carries S. aureus asymptomatically. When introduced into foods, certain strains produce heat-stable enterotoxins under favorable conditions:

- Temperature range: 7°C to 48°C (45°F to 118°F), with optimal toxin production at 35°C to 37°C (95°F to 99°F)
- 2. pH range: 4.0 to 9.8, optimal at 7.0 to 8.0
- 3. Water activity: Above 0.86
- 4. Aerobic conditions preferred but can grow anaerobically

The enterotoxins (types A, B, C1, C2, D, E) are remarkable for their stability - they can withstand boiling for 30 minutes and normal cooking procedures, meaning that even if the bacteria are killed by cooking, the preformed toxins may remain active.

High-Risk Foods

- 1. Protein-rich foods:
 - Meat and meat products
 - Poultry and egg products
 - Dairy products, particularly cream-filled pastries
 - Custards and cream-filled bakery products

2. Prepared salads:

- Ham salad
- Potato salad
- Egg salad
- Tuna salad
- 3. Foods requiring extensive handling during preparation and stored at slightly elevated temperatures



Contamination Mechanisms

- Food Handler Contamination: The primary source, as approximately 30-50% of healthy humans carry S. aureus, with food handlers transferring the bacteria from their skin or nasal passages to food.
- 2. Cross-Contamination: Transfer from raw to cooked foods through utensils, cutting boards, or improper handling practices.
- 3. Environmental Sources: Equipment surfaces, air, dust, and food preparation surfaces.

Clinical Manifestations

Symptoms typically appear rapidly, within 30 minutes to 6 hours after ingestion, and include:

- Sudden onset of severe nausea
- Violent vomiting
- Abdominal cramps
- Diarrhea (may be present)
- Headache and muscle cramping
- Temporary changes in blood pressure and pulse rate

The illness typically resolves within 24-48 hours without specific treatment. The rapid onset distinguishes staphylococcal food poisoning from many other foodborne illnesses.

Prevention Strategies

- 1. Personal Hygiene:
 - Proper hand washing



- Use of gloves when handling food
- Exclusion of food handlers with skin infections or respiratory infections

2. Temperature Control:

- Rapid cooling of cooked foods (below 4°C/40°F within 4 hours)
- Maintaining hot foods above 60°C (140°F)
- Avoiding the danger zone (4°C to 60°C/40°F to 140°F) for extended periods
- 3. Proper Food Handling:
 - Minimizing manual contact with foods
 - Proper cleaning and sanitizing of equipment and surfaces
 - Preventing cross-contamination between raw and cooked foods
- 4. Additional Measures:
 - Adding preservatives when appropriate
 - Reducing pH in susceptible foods
 - Implementing HACCP (Hazard Analysis Critical Control Point) systems

Aflatoxin Intoxication

Aflatoxins represent a significant class of mycotoxins produced primarily by Aspergillus flavus and Aspergillus parasiticus. These fungal metabolites are potent carcinogens and pose serious health risks through both acute and chronic exposure. Unlike bacterial toxins, aflatoxins are the result of fungal growth on foods, particularly under conditions of high humidity and temperature.

Causative Agents and Conditions

Aspergillus species are filamentous fungi widely distributed in nature. They produce

aflatoxins under specific environmental conditions:

- Temperature: 25°C to 35°C (77°F to 95°F), with optimal production at around 30°C (86°F)
- 2. Relative humidity: Above 85%
- 3. Moisture content in substrate: 13% or higher
- 4. Substrate: Particularly conducive on oilseeds and grains

The major types of aflatoxins are B1, B2, G1, G2, and M1 (found in milk from animals consuming contaminated feed). Aflatoxin B1 is the most potent naturally occurring carcinogen known.

Commonly Affected Foods

- 1. Tree nuts: Especially peanuts, pistachios, almonds, walnuts
- 2. Corn and other cereals: Maize, rice, wheat, sorghum
- 3. Oilseeds: Cottonseed, sunflower seeds
- 4. Spices: Particularly chili peppers, black pepper, coriander, turmeric
- 5. Dried fruits: Figs, dates, raisins
- 6. Milk and dairy products: Through carryover from contaminated animal feed (as aflatoxin M1)

Health Effects

- 1. Acute Aflatoxicosis:
 - Occurs at high exposure levels, primarily in developing countries
 - Symptoms include vomiting, abdominal pain, pulmonary edema, fatty liver, hemorrhage
 - Can lead to acute liver failure and death





- Notable outbreaks include Kenya (2004) with 125 deaths
- 2. Chronic Effects:
 - Hepatocellular carcinoma (liver cancer): Aflatoxin exposure interacts synergistically with hepatitis B virus to dramatically increase liver cancer risk

FOOD ADULTERATION

- Immunosuppression: Reduced cell-mediated immunity and phagocytic activity
- Growth impairment in children: Stunting and developmental delays
- Potential reproductive effects

Contamination Mechanisms

- 1.P re-harvest Contamination:
 - Fungal colonization of crops in the field
 - Facilitated by drought stress, insect damage, poor farming practices
 - More common in tropical and subtropical regions
- 2.P ost-harvest Contamination:
 - Improper drying of crops (moisture content above 14%)
 - Poor storage conditions (high humidity, inadequate ventilation)
 - Insect damage during storage facilitating fungal entry
 - Temperature fluctuations causing condensation

Regulatory Limits and Detection

Aflatoxin regulatory limits vary by country and food commodity:

• European Union: 2-12 ppb for aflatoxin B1 and 4-15 ppb for total aflatoxins depending on the food



- United States: 20 ppb total aflatoxins in foods for human consumption
- Codex Alimentarius: 15 ppb total aflatoxins in unprocessed peanuts

Detection methods include:

- ELISA (Enzyme-Linked Immunosorbent Assay)
- HPLC (High-Performance Liquid Chromatography)
- LC-MS (Liquid Chromatography-Mass Spectrometry)
- Fluorescence detection methods

Prevention and Control Strategies

- 1. Pre-harvest Controls:
 - Resistant crop varieties
 - Good agricultural practices
 - Biocontrol using non-toxigenic Aspergillus strains
 - Proper irrigation to minimize drought stress
 - Insect control
- 2. Post-harvest Controls:
 - Rapid and proper drying (below 13% moisture)
 - Temperature and humidity controlled storage
 - Use of approved fungicides or preservatives
 - Physical separation of contaminated materials
- 3. Processing Interventions:
 - Sorting and removal of visibly moldy or damaged products



- Washing and flotation techniques
- Treatment with calcium hydroxide (nixtamalization for corn)
- Ammoniation (for animal feed)
- Binding agents in animal feed
- 4. Monitoring Programs:
 - Sampling protocols for large grain lots
 - Regular testing of high-risk commodities
 - Surveillance in regions with historical contamination issues

Comparative Analysis of Accidental Contaminants

These three forms of food contamination—botulism, staphylococcal intoxication, and aflatoxin intoxication—represent distinct challenges in food safety:

Nature of Contamination:

- Botulism: Bacterial toxin produced under anaerobic conditions, primarily in improperly processed foods
- Staphylococcal: Bacterial toxin typically from human carriers, occurring in foods held at improper temperatures
- Aflatoxin: Fungal toxin produced during growth on susceptible foods, affected by environmental conditions
- . Stability of Toxins:
 - Botulinum toxin: Heat labile (destroyed by boiling for 10 minutes)
 - Staphylococcal enterotoxins: Remarkably heat stable (resist normal cooking)
 - Aflatoxins: Extremely heat stable (resist most processing methods)

Temporal Health Effects:

- Botulism: Acute, potentially fatal neurological disease
- Staphylococcal: Acute, self-limiting gastrointestinal illness
- Aflatoxin: Both acute toxicity and long-term carcinogenic effects
- 4. Prevention Focus:
 - Botulism: Process controls in canning and food preservation
 - Staphylococcal: Personal hygiene and temperature control
 - Aflatoxin: Agricultural practices, storage conditions, and monitoring programs
- 5. Detection Challenges:
 - Botulism: No visible changes to food appearance or organoleptic properties
 - Staphylococcal: No visible changes; bacteria may be killed while toxins remain
 - Aflatoxin: Not always visible; contamination can be heterogeneously distributed

Understanding these differences is crucial for developing targeted prevention strategies and appropriate regulatory frameworks to address each form of accidental contamination effectively.

5. Detection Methods for Food Adulteration

The detection of food adulterants is a critical component of ensuring food safety and quality. As adulteration techniques become increasingly sophisticated, detection methods have evolved accordingly, ranging from simple household tests to advanced analytical techniques. This section explores the spectrum of detection methods available for identifying food adulterants.

Sensory Evaluation

Sensory evaluation relies on human senses to detect abnormalities in food products:

- 1. Visual Inspection:
 - Examining color inconsistencies, unusual appearances, or foreign particles MATS Center For Distance & Online Education, MATS University





- Observing how liquids flow or solids break (e.g., pure honey flows in a continuous thread, while adulterated honey breaks)
- Checking for unusual settlement patterns in liquids
- 2.0 Factory Assessment:
 - Detecting unusual odors that may indicate spoilage or addition of foreign substances

UNIT 09. Food Laws, Regulations and Standards

Food labelling constitutes a crucial interface between food manufacturers, regulatory stake holders, and citizens, as a key instrument communicating relevant information regarding the nutritional make-up, ingredients and health impact (or otherwise) of processed food items. Abstract In a complex and ever-evolving global foodenvironment, there is a growing need for comprehensive and transparent food labelling across the food system, where population awareness of issues around food, health and diet is becoming an increasingly complicated web of interests; cross-cutting health, public and global challenges.

Food labelling is a multi-dimensional ecosystem that involves nutritional content, ingredient transparency, regulatory adherence, and consumer empowerment, all intertwined. We shall then delve into an in-depth exploration of the critical features of food labelling, including its importance, regulation in the food industry, international agreements and its impact on health at both individual and population level.

Food Labels – Important To Remember In Processed Foods

Food labels are the main way for consumers to learn about the nutritional profile of processed food products. By requiring specific nutrient data on macronutrients, micronutrients, caloric content and ingredient profiles, labels allow individuals to make informed dietary decisions in accordance with their individual health goals, nutritional needs and lifestyle preferences.



Comprehensive food labels — any bit of information on food packaging — contribute to a level of transparency that enables consumers to:

- Detailed food labels allow consumers to understand the exact nutritional composition of processed foods. Labels help to identify the nutritional value and composition of a product by providing information on proteins, carbohydrates, fats, vitamins, minerals, etc. Understanding these insights is key in assisting people to achieve and sustain healthy eating patterns, assist people with certain diseases and help others through targeted dietary goals.
- Accurate calorie data help consumers monitor their energy intake. For people who are managing weight, chronic health conditions, or specific dietary regimens, knowing the caloric content of processed foods becomes a must. Accurate labelling provides the basis for evidence-based dietary planning and allows for more conscious nutritional choices.
- Comprehensive ingredient lists and allergen declarations are an important safety mechanism for those who have particular dietary restrictions or hypersensitivities. Food labels identify common allergens as nuts, dairy products, gluten, and soy, preventing fatal allergic reactions of the allergic and providing vulnerable segments of the population with the ability to consume safety.

Health Risk Mitigation

Food labels are essential for avoiding the morbidity associated with eating processed food. Labels act as this mechanism, enabling consumers to have clear information regarding ingredients, processing methods, and nutritional composition, and this ultimately helps protect consumers.

Comprehensive food labelling promotes key health risk mitigation strategies:

Ingredients are easy to identify. Consumers are able to see if there are any harmful substances, artificial additives, preservatives, or controversial food components. This transparency allows people to steer clear of ingredients that run counter to their health goals, ethical beliefs or personal dietary philosophies.

FOOD ADULTERATION



Qualitative: Whereas basic food labels offer calory-content information, advanced food labels can provide qualitative information on nutritional content. Labels help consumers identify minimally processed, nutrient-rich foods as opposed to those that are highly processed and nutritionally compromised by emphasizing the presence of essential nutrients, indicating whole food ingredients, and demonstrating nutritional density.

Nutritional labelling for dietary management In terms of dietary self-management for specific health conditions like diabetes, hypertension, cardiovascular diseases, and metabolic disorders, accurate nutritional labelling with the right information becomes a prerequisite. Specific labeling allows the development of nutritionally targeted interventions and informed dietary-recommendation strategies.

AI for Education and Consumer Empowerment

Food labeling is educational tool that gradually improves consumer nutritional literacy. Labels support the overall public health education movement by providing nutrition information in easily understandable formats, leading to a more informed and healthcentric public.

Food labelling has educational dimensions:

- Improved Awareness Over time, regular exposure to nuanced food labels will strengthen consumers' knowledge of food science, nutritional needs, and the complex relationship between food consumption and health status. This cumulative understanding underpins more advanced nutrition choices.
- The comparative analysis, described below (Ability to Compare), illustrates how standardized labelling frameworks help consumers make meaningful comparisons across foods, brands, and nutritional options. This comparison ability fosters market competition, motivates producers to create better food formulations, and improves the quality of food in general.
- Cultural and Dietary Diversity Multilingual and culturally tailored food labels recognize and cater to the diversity of dietary practices and nutritional traditions



across different population groups. Informative labels make information accessible including linguistically and culturally.

Principles and Practices of Nutritional Labelling

Nutritional Information

While understanding of how to read food nutritional labels goes beyond calories, there are changes that can be made such as actually grading food with a score or letter grade. Contemporary labelling trends favor in-depth, scientifically substantiated data that facilitate informed dietary choices.

Two keys elements constituting complete nutritional labelling:

Macronutrient Breakdown Exact amounts of protein, carbohydrates, and fats, including qualitative information about them such as complex vs simple carbohydrates, saturated vs unsaturated fats, complete vs incomplete protein profiles.

- In-depth information about vitamin and mineral content, including percentage of recommended daily intake and nutritional status implications of intake by specific demographic groups.
- Clear and concise description of serving sizes and corresponding nutritional values, taking into account the potential discordance between serving sizes and consumer consumption patterns.

The emergence of standardised labelling formats is a pivotal step in the evolution of nutritional communication strategies. These standardized policies ensure consistent, comparable, and intelligible information about nutrition in a variety of foodstuffs or brands.

Some important aspects of standardization include the following:

1. Using standardised iconography (understanding graphical shapes) lies an opportunity to engineer more consistently across product formats, may assist in interpretation from a more intuitive/cognitive perspective.

FOOD ADULTERATION



- Scientific Rigor Making sure that labelling practices align with rigorous scientific principles based on the most recent nutrition studies, metabolic knowledge, and evidence-based dietary guidelines.
- 3. Dynamic Adaptation Development of labelling frameworks that can adapt to new nutritional science, technological innovations publicly facing science evolution, consumer values.

Guide to Food Laws, Regulations, and Standards

The Codex Alimentarius, or Food Code, was created by the joint FAO/WHO Food Standards Programme and serves as the international reference point for food standards, guidelines and codes of practice. Related Story Allergens Are A Leading Cause Of Food Recalls; EU Issues New Framework To Protect Consumers After Brexit

Critical goals of the Codex Alimentarius includes:

Global Harmonization

Developing universally applicable food standards, aimed at promoting international trade while ensuring stringent consumer protection measures. These protocols cross borders and streamline food quality and safety measures across countries. Creating robust safeguards that protect consumer health by laying minimum quality and safety standards for food production, processing, and distribution. Agency of Food Standards Relying on a solid scientific foundation as a basis for the food standards, utilizing the latest scientific knowledge and new nutrition research.

Legislative Framework of PFA (Prevention of Food Adulteration Act)

And you know that you are not in great with the Prevention of Food Adulteration (PFA) Act which is an important act to control adulteration in food articles and to ensure safe food practices.

The PFAAct contains basic provisions such as:



Food fraud and potentially dangerous food production practices would be clearly defined in law, with stiff penalties for violators.

Quality Standards: Establishing unambiguous quality definitions for different food types, including acceptable levels for chemical additives, biological contaminants, and physical processing techniques

Enforcement Mechanisms Strong institutional frameworks for routine food quality inspections, testing of food products, and legal prosecution of food producers that do not adhere to food safety regulations.

Regulatory Compliance, Integration, and Implementation

Multistakeholder approaches that integrate consumer protection, industrial innovation, and economic considerations are necessary for effective implementation of food laws and regulations.

Some key implementation strategies are:

- 1. Partnerships engaging in cooperative interactions among regulatory agencies, scientific communities, food industry representatives, and consumer representative bodies.
- 2. Utilizing cutting-edge technologies like blockchain, AI, and data analytics to improve traceability, oversight, and enforcement.
- Enhanced education and awareness content for food producers, shippers, and regulatory stakeholders for a consistent understanding and implementation of ever-evolving food safety standards.

Environmental health, nutrition, bioethics, and global governance reflect a shifting terrain where food labelling, nutritional transparency, and regulatory systems require sustained vigilance, scientific scrutiny, and intersectoral coordination. Complex and interconnected global dietary practices make comprehensive food labelling more important than ever. With a focus on consumer empowerment, safeguarding public health, and facilitating information flow, modern food labelling practices foster a more

FOOD ADULTERATION



knowledgeable society where health-conscious choices reign supreme. Through a continued evolution of regulatory benchmarks, technological developments, and consumer education efforts, our shared appreciation for nutrition, food safety, and dietary health will continue to evolve. In conclusion, the path to optimal food labelling is both a technical and regulatory issue, but above all a testament to the commitment of a society to ensure a better future — a dietary future — for us all through informed choice and sustainable nutritional practices.

Agmark - Fruit Products Order (FPO)

The Agricultural Produce (Grading and Marking) Act, popularly known as Agmark, is a key quality control and standardization legislation in India the cornerstone legislative pillar within the space of primary sector. Agmark was launched in 1937 by the Government of India and acts as a major system to inspect the quality, purity and standard of agricultural commodities. This new regulatory framework addresses all the key areas of concern and focuses on creating reliable agricultural commodities for consumers, giving them access to standardized third-party products while also instilling confidence among farmers by providing a standardized marketplace. Agmark has its roots in the era when quality assurance was demanded for agricultural produce, which led to its establishment during pre-independence India. Foodborne illnesses were far more common back then, but agricultural markets were largely unregulated, and consumers often struggled with issues of product quality, adulteration, and misrepresentation. To address some of those long standing issues, the Government of India considered the Agricultural Produce (Grading and Marking) Act, 1956 which was intended to be a long-term solution. Agmark is an Indian certification mark which certifies the quality of agricultural products. These agencies perform extensive evaluation of agriculture based commodities including but not limited to evaluating moisture, foreign matter, protein, color, texture and other quality parameters. Those products which attains the laid down standards are awarded Agmark certification, they are a seal of quality for consumers and traders.

Agmark is a multi-tiered grading and certification system, which evaluates the quality based on various factors. Agricultural products go through a meticulous examination by trained grading professionals, who are guided by standard requirements released MATS Center For Distance & Online Education, MATS University by the Directorate of Marketing and Inspection, a government agency under the Ministry of Agriculture. In most cases, these professionals have unique knowledge combined with sophisticated testing methodologies which allow for accurate measuring across different commodities in agriculture. Agmark covers wide types of products including grains, pulses, spices, honey, diary products and processed food. With set scientific standards for every product category at Agmark level, consumers are sure to receive goods that fall within these specified standards. And, these are likely graded into more than one grade, e.g., grade A, grade B, grade M, etc. Another key regulatory tool of India's food quality ecosystem is the Fruit Products Order (FPO), introduced in 1955, which regulates the processing and quality standards of products based on fruits and vegetables. This regulatory order was issued comprehensively to meet the increasing requirement of the fruit processing industry and ensure that the processed fruit products meet the quality and safety standards. FPO acts as an enabler for safeguarding consumer welfare as well as contributing to the economic development of fruit processing sector in India. The major aims of the Fruit Products Order were to fix the exact standard for the manufacture and the ethical techniques of processing, and to set up an efficient regime for the manufacture of fruit products. As par FPO, all the fruit processing units should have mandatory licenses, undergo regular audits to adhere to manufacturing protocols, ensure the safety and quality of the product, etc. Re-iterating the point above, the regulations can cover a wide range of processed fruit products ranging from juices, jams, jellies, squashes, canned fruits and other derivative products. The licensing process under the FPO is extensive, with manufacturers having to show adherence to many regulatory requirements. Processing units should work in a clean and hygienically manufactured environment, apply stringent quality control systems based on food safety standards. The licensing framework is an essential classification mechanism to prevent poor-quality as well as unsafe fruit products from getting into market.

Meat Products Order (MPO)

Another very important regulatory tool in food quality management in India is the Meat Products Order (MPO), which was introduced in 1973. This order was specifically intended to regulate the entire range of the meat processing industry-

FOOD ADULTERATION



Farm-to-Fork, the meat production, processing, packaging and distribution processes all underwent the established conditions. The MPO covers the essential requirements related to manufacturing meat products such as hygiene, quality, and safety. Mandatory licenses for meat processing establishments and a strict compliance with operational standards are a part of the MPO framework. These standards cover all aspects of meat processing, including animal health standards and slaughterhouse health standards, meat handling, meat storage, meat transport and packaging standards. It will ensure meat products supplied to consumers are safe, sanitary and consistent with high quality standards.

Bureau of Indian Standards (BIS)

The Bureau of Indian Standards (BIS) is the national standards body of India and was established under the Bureau of Indian Standards Act of 1986. The Bureau of Indian Standards (BIS) is instrumental in formulating and upholding quality standards in different types of industrial and consumer goods. BIS, being the apex standardization body in the country, responsible for formulating Indian Standards, promoting standardization, ensuring product quality and safety across sectors. BIS Certification is a symbol of excellence and reliability pertaining to a security and quality standard for a product. Development of standardized products requires significant research, industry expert consultations, scientific testing, and overall evaluation. Those products that pass BIS standards are awarded the desirable ISI mark which acts as a strong indication of quality and compliance both for the consumers and businesses.

MMPO

The Milk and Milk Products Order (MMPO) was introduced in 1992 to create a comprehensive regulatory framework for the milk and dairy products sector in India. It was set up to standardize milk collection, processing, and distribution, providing quality assurance for dairy products across the country. The MMPO contributes significantly in changing the face of India's dairy sector ensuring clear cut standards, hygienic practices and growth of dairy sector. MMPO is defined to bring mandatory licensing of dairy processing units with direction over certain operating premises. These guidelines provide general principles for the appropriate collection, handling, processing, quality assurance and in some cases packaging of these milk products. The order seeks to establish a transparent and reliable ecosystem of dairy sector to

Not

safeguard consumer interest as well as ensure economic welfare of dairy farmers.

FSSAI

The Food Safety and Standards Authority of India (FSSAI), a part of the Food Safety and Standards Act, 2006, provides an exhaustive regulatory framework for food safety and quality in the country. FSSAI is the central government body for making science-based standards for food, regulating principle for food manufacturing and protecting the public health. They empower the organization to set up strong regulatory mechanisms that keep food safety in transformation in India. The FSSAI is responsible for multi-faceted food safety and quality management. It also develops standards for everything related to food, provides scientific testing, ensures food safety laws are followed and promotes food safety measures among consumers and the food industry. The FSSAI standards encompass an array of parameters that include permissible levels of ingredients, manufacturing practices, labeling requirements, and hygienic protocols. FSSAI regulations are based on a multi-step approach that includes scientific research, regulatory oversight, and stakeholder engagement. FSSAI licenses must be obtained by food businesses, and such establishments will be inspected periodically to ensure compliance with food safety standards. This step entails extensive assessments of manufacturing plants, production techniques, and quality assurance systems.

These regulatory frameworks – Agmark, FPO, MPO, BIS, MMPO and FSSAI – represent a very labour-intensive quality management ecosystem for food products in India. They signify the government's dedication to safeguarding consumer welfare, facilitating industrial progress, and setting top-notch quality norms for varied agricultural and food processing disciplines. India, with the establishment of regulations around such frameworks, has made in-roads to ensure a more transparent, reliable and consumer-centric food industry by accommodating an overall food ecosystem with stringent regulations. The development of these regulatory tools is testimony to India growing recognition of the need for food safety and quality assurance. From the early stage of Agmark in pre-independence India to comprehensive FSSAI regulations of the 21st century, these frameworks continually evolved with changing technological,

FOOD ADULTERATION



scientific, and market dynamics. The dynamic and adaptive regulatory approach combines consumer protection and industrial development. The potential to enhance brand image and demand for Indian agricultural and food products in both domestic and international markets will be realised through gradual but eventual adoption of these quality management frameworks across the agri value chain at the farm level. Such frameworks also play a pivotal role in ensuring that all organizations operate within set standards, fostering transparency and continuous improvement across the sector, ultimately contributing to India's economic growth and competitiveness in the global market. Such frameworks are leading and continue to enhance with ongoing digital transformation and technological advancements. Technologies like blockchain, artificial intelligence and advanced testing methodologies are likely to result in more precise, efficient and transparent quality control processes. These technological innovations are likely to be integrated into future versions of these regulatory mechanisms, which will also have quality management systems that will be even more rigid and able to respond quickly.

SELFASSESSMENT QUESTIONS

Multiple Choice Questions (MCQs):

- 1. What is food adulteration?
- a) Enhancing food taste
- b) Mixing inferior substances in food
- c) Using preservatives in food
- d) Cooking food at high temperatures
- 2. Which of the following is a common adulterant found in milk?
- a) Turmeric
- b) Urea
- c) Salt

d) Vinegar

- 3. Botulism is caused by:
- a) Clostridium botulinum
- b) Staphylococcus aureus
- c) Salmonella
- d) Escherichia coli
- 4. Which foodborne illness is caused by toxin-producing bacteria found in contaminated food?
- a) Staphylococcal intoxication
- b) Diabetes
- c) Hypertension
- d) Scurvy
- 5. Which organization is responsible for setting international food standards?
- a) BIS
- b) Codex Alimentarius
- c) FSSAI
- d) PFA
- 6. What does AGMARK certify?
- a) Processed foods
- b) Organic products
- c)Agricultural products



FOOD ADULTERATION



d) Dairy products

7. Which of the following regulates and ensures food safety in India?

Nutrition for Health a) WHO

b) FDA

c) FSSAI

d) PFA

8. Aflatoxin contamination is most commonly associated with:

a) Fresh vegetables

b) Cereal grains and nuts

c) Soft drinks

d) Packaged water

9. The Bureau of Indian Standards (BIS) is responsible for:

a) Food adulteration testing

b) Setting quality and safety standards for various products

c) Controlling pesticide usage in food

d) Issuing food import licenses

10. What does MMPO stand for?

a) Milk and Meat Processing Order

b) Modified Milk Processing Order

c) Milk and Milk Products Order

d) Mixed Meat Processing Order

Short Answer Type Questions:

- 1. Define food adulteration and give two examples.
- 2. What are the health hazards of consuming adulterated food?
- 3. Name two common adulterants found in spices and their effects.
- 9. What is the Bureau of Indian Standards (BIS), and how does it contribute to food safety?



FOOD ADULTERATION



CHAPTER-4

NUTRITIONAL PROBLEMS, AND RELATED NUTRITION PROGRAMMES

4.0 OBJECTIVES

- To understand the concept of aetiology and its significance in undernutrition.
- To analyze the causes, prevalence, clinical features, and preventive strategies of undernutrition in children and adults.
- To study various national nutrition policies and programs implemented to combat nutritional deficiencies.
- To explore government initiatives such as the ICDS Scheme, Mid-Day Meal Programme, and programs for the prevention of anaemia, vitamin A deficiency, and iodine deficiency disorders.
- To evaluate the effectiveness of nutritional programs in addressing malnutrition and deficiencies in India.

4.1 Definition of Aetiology

Nutrition is a key determination of human health and well-being and the result of a multifaceted interface of biological, Social, Economic, and environmental processes that affect an individual nutritional status. The aetiology of nutritional problems is a complex issue that needs comprehensive approach and multidisciplinary analysis to meet the challenges that populations face worldwide. Nutritional context and the most analytical definition of aetiology at the heart of it, is the broad study of underlying causes (including factors and conditions that can contribute to development), origins, and mechanisms that can lead to altered states of health and well-being associated with nutrition, including nutritional disorders, deficiencies, and imbalances. Instead of just identifying the immediate symptoms, this advance into nutrition is drilling down on the underlying factors that cause nutritional challenges in various demographic groups and geographic areas. A basic understanding of nutritional aetiology starts by considering the complex interactions of several determinants. Well, biological, genetic, and MATS Center For Distance & Online Education, MATS University

- 4. What is botulism, and how can it be prevented?
- 5. Why is food labeling important for consumer awareness?
- 6. What role does Codex Alimentarius play in food safety?
- 7. List any three food safety laws in India and their purpose.
- 8. How does a flatoxin intoxication occur, and what are its effects?
- 9. Explain the significance of AGMARK certification.
- 10. What is the function of FSSAI in ensuring food safety?

Long Answer Type Questions:

- 1. Define food adulteration. Discuss its causes, effects, and ways to detect common adulterants in food.
- 2. Explain the different types of food adulteration with suitable examples.
- 3. Discuss the accidental contamination of food with reference to botulism, staphylococcal intoxication, and aflatoxin poisoning.
- 4. What is the importance of food labeling? Explain the different types of information found on a food label.
- 5. Describe the Prevention of Food Adulteration (PFA) Act and its role in ensuring food safety in India.
- 6. Write a detailed note on Codex Alimentarius and its impact on international food safety standards.
- 7. Explain the role and significance of Agmark, BIS, and FSSAI in maintaining food quality standards in India.
- 8. Discuss the impact of food adulteration on public health and the legal measures taken to prevent it.

Notes



physiological factors are among those determinants; genetic predispositions, metabolic variations, physiological conditions, and individual metabolic processes are all key elements. However, genetic variability that dictates nutrient absorption, metabolism, and utilization can lead to different nutritional profiles and a predisposition to unique nutritional challenges. Socioeconomic determinants are crucial for nutritional aetiology. Nutritional status is strongly influenced by poverty, income inequality, restricted access to healthful food, underdeveloped food distribution systems, and economic limitations. Nutritional vulnerability is high among communities with chronic economic deprivation (CED), resulting in limited dietary diversity, inadequate caloric intake and poor nutritional quality.

A separate dimension to nutritional aetiology is environmental considerations. These conditions directly impact food production, nutrition, and food access. Places under environmental strain are often subjected to dietary weaknesses reflected in the myriad forms of malnourishment, reflecting the complex web connecting ecological systems and human nutrition. Nutrition problem aetiology is highly influenced by cultural and behavioural influences. Nutritional behaviors are influenced by dietary practices, traditional food preferences, cultural beliefs, and intergenerational knowledge transfer of nutrition. This may include cultural practices that unintentionally lead to nutritional deficiencies or sustain dietary habits that hinder optimal health outcomes, thereby indicating the need for culturally appropriate interventions and educational strategies. Nutritional aetiology is complicated further by physiological stages and individuality in life cycles. The periods of life-infancy, childhood, adolescence, pregnancy, lactation, and elderly—is still marked by special vulnerabilities to dietary risk and distinct metabolic demands and nutritional needs. This knowledge is critical for formulating tailored nutritional approaches to meet the nutritional needs and challenges of these life stages. Nutritional status is greatly affected by pathological conditions as well as medical interventions. Some chronic diseases and substances like metabolic conditions and gastrointestinal disorders significantly affect our ability to absorb essential nutrients and maintain metabolic equilibrium, which is crucial for optimal health and vitality. Many of these conditions overlap with nutritional pathways, forming increasingly complex aetiological networks that demand integrative, interdisciplinary strategies.

The global food system is a key driver in the aetiology of nutritional problems. Nutritional availability and quality are fundamentally shaped by industrial agricultural practices, food processing technologies, global trade dynamics, and market mechanisms. The effects of the infiltration of ultra-processed foods, shifts in traditional dietary practices, and the globalization of food systems have generated new nutritional problems that are way beyond conventional geographic and cultural contexts.

Epidemiological research has increasingly emphasized the complex connections between nutritional status and wider public health outcomes. Malnutrition, which can present as undernutrition, micronutrient deficiencies or overnutrition, increases susceptibility to infectious diseases, cognitive underdevelopment, immune dysfunction and long-term chronic health issues. Aetiologies associated with nutrition overlap in significant ways with psychological and mental health dimensions. These aspects negatively alter eating behavior, metabolic pathways, and nutrition status through mechanisms of stress, emotional experiences, mental health disorders, and psychological conditions. Disordered eating behaviors, depression, anxiety, and other psychological difficulties often have complex bidirectional relationships with nutrition mechanisms. Scientific innovations and technological advances are persistent factors redefining nutritional aetiology. These approaches have become ever more sophisticated and hundreds of new fields like nutrigenomics, metabolomics and precision nutrition are growing. These strategies allow for more precise, personalized approaches to treatment that take into account individual genetic, metabolic, and physiological traits. Issues of nutrition are closely knit with education systems and dissemination of information. However, if more public health efforts focused on nutritional literacy and the consumer awareness campaigns based on evidence, instead of just focusing on dissemination of the food chain, empowered individuals and local communities to adopt a decisive approach to diets. Comprehensive educational strategies combining scientific knowledge with practical skills is an important component of holistic nutritional interventions. A second crucial dimension relates to policy frameworks and governmental interventions, relevant to the aetiology of nutritional problems. Nutrition landscapes are shaped collectively by national nutrition policies, food security programs, agricultural subsidies, healthcare infrastructure, and social welfare mechanisms.





Manipulating upstream determinants involves multisectoral approaches that take into consideration perspectives from health, agriculture, education, economic development and social protection sectors. Research methods in nutritional aetiology are evolving and becoming more complex, with increasingly interdisciplinary efforts. Longitudinal studies, sophisticated epidemiologic methods, molecular studies, and computational modeling yield unprecedented information on the complicated mechanisms involved in nutritional stress. These methodological innovations allow for a richer, more contextualized understanding of nutritional dynamics.

Several key strategies include: international partnerships and global health initiatives. Collaborative partnerships can help to promote knowledge sharing, sharing resources, and coordinating intervention strategies, given the interconnected nature of global nutritional challenges. Global nutrition understanding has been advanced through the efforts of organisations including the World Health Organisation (WHO), United Nations agencies and international research networks. In sustainable development goals, nutritional considerations are progressively prioritised as essential for human healthiness, wellness, and societal evolution. Understanding nutrition as a multidimensional, complex challenge calls for coordinated interventions that address immediate nutritional requirements and root structural determinants. To be clear, this perspective pushes for new, healthy, and eventually long-term strategies that go beyond such categorical bounds. The complexity of nutritional aetiology requires iterative adaption, learning and responsive intervention approaches. Global dynamics will continue to evolve, and nutrient challenges will follow suit, necessitating flexible, innovative approaches that successfully manage new complexities. These principles of embracing complexity, scientific rigor, and interdisciplinary collaboration are foundational to the advancement of nutritional understanding. Ultimately, understanding the aetiology of nutritional their problems requires recognition of the deep interdependence of the biological, social, economic and environmental systems of human beings. Each nutritional challenge is a unique and complex interaction, and will require nuanced, definite, and contextualized understanding, rather than simplistic, uniform explanations. Addressing the global burden of malnutrition will require continued research, interdisciplinary collaboration, and a commitment to evidencebased interventions. This can be achieved through reducing complexity, celebrating multidisciplinary approaches, and growing adaptive resilience.

Under nutrition Actiology

Undernutrition in Children

Undernutrition is one of the major global health problems, affecting millions of children around the world, and having significant consequences for individual development as well as societal progress. Undernutrition, at its very heart, is a nuanced syndrome, one manifesting as a result of many co-alescing threads that act in concert to impede a person's nutrition, metabolic profile, and ultimately, physiological function. Its complexity requires nuanced inquiry beyond one-dimensional explanations, undertaken within a comprehensive framework examining biological, socioeconomic, environmental, and systemic drivers. At the core, the pathogenesis underlying undernutrition is complex, involving several interactive elements including insufficient nutrient intake, elevated metabolic requirements, impaired nutrient absorption, and chronic physiological stresses that alter normal growth and developmental patterns. The most vulnerable population segment is children, whose rapidly evolving physiological systems are particularly susceptible to nutrient deprivation. Undernutrition during crucial growth periods can have effects that go far beyond short-term physical signs, and its effects can persist for a lifetime, and be irreversible. One of the most proximal causes of dietary deficiency is dietary insufficiency. This includes not only quantitative food shortages but qualitative deficits in nutrition that may include low dietary diversity, low protein and low micronutrients, and unbalanced macronutrients. Nutritional deficiencies can result from multiple causes, including systemic poverty, low agricultural yields, relatively limited economic access to sources of nutrient-rich foods, and established patterns of dietary habits that may compromise optimal nutrient intake.

Socioeconomic parameters are a strong determinant of childhood undernutrition. Households that face long-term economic marginalization often face major challenges in obtaining supplies of food that are sufficient to meet nutritional standards. It is widely established that low-income settings exhibit decreased purchasing power, restricted access to markets, and scarce means to source varied and nutrient-rich food inputs. The intergenerational persistence of deprivation creates cyclical

Notes



vulnerabilities in which the outcomes of an individual can compromise group behaviour resulting in the entrenchment of malnutrition within both family and community matrices and among future generations. Maternal nutritional status also is emerging as a key factor for explaining the developmental origins of childhood undernutrition. Maternal malnutrition pre-, during, and post-pregnancy significantly tracks onto offspring nutritional trajectories via multiple interrelated mechanisms. Sophisticated mechanisms whereby maternal malnutrition leads to future nutrition vulnerability in children include intrauterine growth restriction, low birth weight, impaired lactation and trans generational metabolic programming. Another key aetiological pathway in childhood undernutrition is the interaction between infectious disease and malnutrition. Chronic infectious processes, especially of the gastrointestinal tract, interrupt absorption of nutrients, raise metabolic demands and hinder absorption of nutrients. Enteric infections are often involved in a vicious cycle of malnutrition leading to decreased immunological competence, and subsequently increased vulnerability to additional infectious challenges. This bidirectional dynamic between nutritional status and infectious disease susceptibility reflects a complex physiological interaction that reinforces nutritional vulnerabilities.

Adequate environmental sanitation and hygiene conditions have a crucial mediating role in the complex aetiological landscape of undernutrition. Compromised water quality, poor sanitation infrastructure, and limited access to hygienic living conditions produce environments that support enduring infectious threats. Improperly managed open defecation, contaminated water sources, and waste management systems increase the risk of pathogen transmission, compromising children's nutritional status through serial infectious insult and disruptions in normal metabolic processes. Genetic and epigenetic components would further add to the complexity of undernutrition's multifactorial etiology. Differences in efficiency of metabolism, capacity for absorbing nutrients and physiological adaptations to nutritional challenges can be unique to an individual due to their genetic makeup. Long-term vulnerabilities due to patterned metabolic trajectories can emerge from prospective metabolic epigenetics resulting from chronic deficiency of nutrients. These genetic and molecular mechanisms show an engrossing complexity to nutritional adaptation and susceptibility. The Hebrew

word for breastmilk is "hima", however the translation is not exact as it also means things such as "her." Cultural and behavioral practices can also have a huge impact on nutrition intake and child feeding dynamics. It is also possible that traditional belief systems, gender-based discriminatory practices, and patterns of intrahousehold resource allocation can systematically undermine access to adequate nutrition for children. Preferential feeding practices whereby male children or adult family members are given preference of food can contribute to nutrition inequitable environments. Additionally, low maternal education and limited knowledge of optimal nutrition lead suboptimal feeding behaviours for children.

These include basic structural determinants of childhood status as agricultural productivity and food system dynamics. Nutritional access is deeply affected by agricultural biodiversity, climate change impacts, land use patterns, and regional food production ability. Areas suffering chronic agricultural issues, including stagnant productivity, low diversity of agricultural production, and susceptibility to environmental shocks, often face significant nutritional security problems that affect childhood nutritional patterns. This suggests that healthcare system capacities and nutritional intervention strategies can be viewed as central mediating variables when aiming to address undernutrition. However, the need for institutional responses are comprehensive nutritional surveillance, early detection mechanisms, targeted intervention protocols, systematic nutritional rehabilitation programs, etc. But considerable structural constraints impede the development of resilient nutrition support systems and limit the power of effective nutritional management at scale in many organizations in low resource environments. Indeed, even a basic understanding of nutritional vulnerabilities is complicated by economic globalization and dynamics of international trade. Pricing of global commodities, agricultural subsidies, international distribution mechanisms and macroeconomics play a concrete role in shaping local food systems and their nutritional accessibility. Systems vulnerabilities are more prevalent in developing economies where international economic architectures routinely undermine food security and nutritional resilience. Adding to the complexity of undernutrition's etiology are psychological and developmental dimensions. These nutritional deficiencies if chronic can lead to cognitive developmental challenges which could become self-reinforcing, with lower levels of education leading to poorer

Notes



economic mobility. The complex interrelationships of nutritional status, psychological development, and economic progress illustrate how deeply systemic are the consequences of childhood undernutrition. Emerging challenges in nutritional security from climate change and environmental transformations Increased environmental variability, modified precipitation patterns, increased temperature extremes and ecosystem shifts consistently undermine agricultural productivity and food system resilience. These ecological challenges have a disproportionate impact on vulnerable populations, exacerbating additional nutritional vulnerabilities that overlap socioeconomic shortcomings.

Potential intervention strategies to tackle childhood undernutrition include technological innovations, such as biofortification, and scientific advancements, like microbiome manipulation. Biofortification techniques, precision nutrition approaches and even advanced nutritional supplementation methods and diagnostic technologies that are being developed will be novel pathways for targeted and personalized nutritional intervention. These technological advancements show promise in shaping more sophisticated, context-sensitive dietary support strategies. In tackling the systemic issues of undernutrition, international policy frameworks and global cooperation architectures within food, health and nutrition sectors are key. Multistakeholder and multilateral approaches, broad food policy solutions for leveraging nutrition issues, and integrated development pathways constitute critical solutions for global nutrition vulnerability solutions. On the other hand, efficient implementation demands advanced, context-sensitive approaches that embrace local cultural, economic, and ecological specificities. Interdisciplinary research approaches will be ever more important for obtaining a holistic understanding of the complex aetiological space that undernutrition occupies. However, integrative approaches that reconcile nutritional sciences with other disciplines such as epidemiology, anthropology, economics, and ecological studies provide more holistic perspectives on many nutritional challenges. These in-depth analytical frameworks allow for deeper, contextually aware mechanisms for intervention strategies. To conclude, childhood undernutrition is ultimately a deeply complex problem that results from complex interaction of biological, economic, environmental and systems determinants. Tackling these challenges requires complex, multi-pronged intervention strategies that acknowledge and respond to the complex, interrelated nature of nutritional vulnerabilities. Approaches that are consistently systematic, integrated, and combine innovations for the science, delivery systems, policies, and technology, along with context-sensitive implementation will make a case for systematic solutions to the most important global health challenge.

Undernutrition in Adults

health issues and systemic healthcare inequities. While many people understand undernutrition as a problem of developing countries only, it covers all populations, regardless of the economic and social setting. Undernutrition, at the very basic level, is a fundamental form of nutritional deficiency, in which an individual suffers from a poor diet that is inadequate to sustain the daily needs of the body. This condition is distinctly different from malnutrition, itself a disease state that includes both over and under-nutrition. Undernutrition is defined as inadequate intake of macro and micronutrients required for physiological functions, immune health and metabolic activities. Nutrition Track How long can a human survive without nutrition? The health consequences of chronic undernutrition span far beyond basic nutritional deficits, and can set in motion a sequence of health consequences that can greatly impact an individual's overall quality of life. This leads to a strikingly high prevalence of undernutrition in the adult population and global epidemiological data. Chronic undernutrition affects an estimated 462 million adults globally (World Health Organization, 2021), and is therefore a major public health challenge. Adult undernutrition is particularly prevalent in developing countries and especially acute in Sub-Saharan Africa and South Asia as well as far removed from figures seen in the industrialized world. Despite this, nutritional deficiencies are found even in advanced economies among vulnerable populations such as the elderly, underprivileged communities and populations with chronic medical conditions. The causes of adult undernutrition are complex and diverse. Socioeconomic factors are key drivers of these disparities, including poverty, economic insecurity, and lack of access to healthy food. Persons facing economic marginalization often struggle to obtain sufficient nutrition and frequently have chronic nutritional deficiencies. Additionally, particular





demographic groups exhibit an increased susceptibility to undernutrition, including older adults, people with chronic diseases, and individuals facing social isolation.

Nutrition for Health

Physiological basis of undernutrition can vary and are influenced by several factors including the intake of specific nutrients, stimulated metabolic pathways and the body systems that play an important role in maintaining the overall health. Of course, when someone chronically eats fewer calories and nutrients than they need, the body begins adaptive mechanisms that support energy conservation and preserve essential bodily functions. Metabolic adaptations occur in the early stages of undernutrition, such as reduced basal metabolic rate, decreased muscle mass, and impaired immune responses. Chronic nutritional deficiencies gradually weaken the most basic biological systems, which might lead to even more significant health risks. Within adulthood, clinical manifestations of undernutrition have a wide range of physiological and psychological characteristics. Main physical signs include drastic weight loss (as illustrated by the wasting of muscle and subcutaneous fat and a decrease in the overall mass of the body), skin (dry, thin, and fragile integumentary tissues that mirror the hidden structure disturbances). Other external indicators of possible malnutrition include hair and nail changes, including brittleness, irregular growth and changes in texture. Biochemical and hematological measurements are needed for the diagnosis of a person's nutritional status. Blood panels that should be ordered will usually show common undernutritionrelated anomalies, such as hypoalbuminemia, low total lymphocyte count, decreased micronutrients levels. Certain nutritional biomarkers (eg, transferrin, prealbumin, and retinol-binding protein) provide unique insights into an individual's metabolic compensation to chronic dietary deficits. Vitamins and minerals deficiency is a particularly pernicious subset of adult undernutrition, often with subtle, subclinical manifestations that are difficult to rule out. The lack of a proper intake of the essential vitamins and minerals can generate deep physiological disturbances. Iron deficiency, for example, is a cofactor in anemia, resulting in impaired oxygen transport and cellular metabolism. This suggests that vitamin D insufficiency may affect bone density, immune function and neuromuscular coordination. Zinc and selenium deficiencies, too, can soon cripple immune responses and antioxidant mechanisms.

Although they significantly affect individual well-being, the psychological aspects of

undernutrition are often overlooked. Chronic nutritional deficiencies can lead to mood disorders, cognitive impairments, and reduced psychological resilience. Long-term nutrition deficiencies may result in clinical manifestations like depression, anxiety, and cognitive decline. Ultimately, the neurochemistry of diet and mental health is complex, reflecting the interdependence of the physical and mental states we should encourage wholistic view of recovery and rehab. Anthropometry, biochemical profiles, dietary history, and physical examinations are used in clinical practice. The Body Mass Index (BMI) is an initial screening metric but has become recognized in modern nutritional science as an imperfect measure of nuance nutritional status. More advanced diagnostic approaches utilize sophisticated body composition analyses that assess lean muscle mass, subcutaneous and visceral fat distributions, and associated metabolic parameters.Prevention interventions to resolve adult undernutrition require a multisectoral, holistic approach addressing root socioeconomic, health system, and individual-level determinants. Public health efforts cannot overlook systemic issues, while simultaneously encouraging education, providing access to nutritional sources and putting in place targeted support systems. Nutrition education programs needs to educated inform about balanced dietary, micronutrient, sustainable nutritional strategies that resides in community. Dietary interventions are core to the prevention and management of undernourished conditions. Nutritional counseling emphasizing adequate macronutrient consumption, micronutrient variety, and personalized dietary advice could all dramatically reduce the risk of undernutrition. Sections of protein-energy supplementation which target specific deficiencies, show outstanding therapeutic potential. Supplementary nutritive compositions containing a mixture of essential amino acids, vitamins and minerals may facilitate metabolic recovery and physiological recovery in the body.

Frameworks of socioeconomic policies have profound implications on nutrition at the population level. Interventions such as nutrition support, supplementation, housing and Job assistance, government-sponsored food security programs and subsidized nutritional programs can help address adult undernutrition structural barriers. Alternative welfare frameworks that integrate nutrition with health and social protection are advanced ways of addressing nutritional vulnerabilities across large segments of the

Notes



population. Strengthening health systems has also emerged as a critical strategy to combat adult undernutrition. More robust nutritional screening protocols, integrated healthcare delivery models, and multidisciplinary methods of early detection and intervention can improve population nutritional status significantly. Implementation strategies include training healthcare professionals in advanced nutritional assessments, promoting a culture of interdisciplinary practice, and linking standardised diagnostic frameworks. Technological innovations will continue to play an increasingly important role in strategies for preventing and managing undernutrition. Remote tools such as digital health platforms, nutritional monitoring applications and telemedicine interventions create unprecedented opportunities for personalized nutritional support. This data could be utilized to create advanced predictive models through artificial intelligence (AI) and machine learning algorithms, and these models could identify at-risk populations and develop personalized nutritional recommendations. Multiple lines of innovative research probing the frontiers of undernutrition broaden our understanding of the complex interplay of nutrients in the body. Newer studies explore genetic predispositions, epigenetic changes, and metabolic adaptations that may affect individual responses to nutrition. Such precision nutrition approaches, which utilize genomic, proteomic, and metabolomic analyses, hold potential for increasingly tailored, individualized nutritional treatments. Specific interventions related to nutrition should also be identified for vulnerable segments of the population in order to ensure that they are culturally sensitive. Older adults, people with chronic health conditions, socioeconomically disadvantaged respondents, or populations undergoing migration or displacement have an increased risk of undernutrition. Unique physiological, cultural and contextual factors influencing nutritional behaviors and access must be considered in tailored innovative intervention strategies.

International and global collaborative actions are central to comprehensively tackling undernutrition among adults. International organizations, government agencies, academia, and non-governmental bodies need to harmonize their research, policy formulation, and implementation approaches. Transdisciplinary perspectives that cut across the domains of nutritional science, public health, social sciences, and economic frameworks suggest possible directions for designing comprehensive undernutrition solution pathways.Ethical concerns about undernutrition interventions must be carefully addressed. Intervention specification must balance respect for individual autonomy, cultural dietary practices and context. By using participatory approaches to highlight affected populations in the identification and development of solutions, a more sustainable and culturally relevant nutritional support mechanism(s) can be established. The sustainable development goals explicitly state nutrition as a human right — an acknowledgement of the collective global will to rectify undernutrition. Normative bases for integrative nutritional interventions correlate with target frameworks for food security, healthcare access, and social protection. This can only be achieved through concerted, multisectoral approaches that cross-discipline lines. Undernutrition among adults is a multifaceted, multidimensional problem that requires sophisticated and integrated solutions. Dealing with this worldwide health challenge requires multidisciplinary viewpoints on medical, social, economic, and technology levels. Through the adoption of holistic, multi-sectoral approaches, it will be possible for society, over time, to prevent many health and social impacts associated with undernutrition, and securely enable the health and well-being of individuals and communities.

UNIT 11. National Nutrition Policy and Programmes

Integrated Child Development Services (ICDS) Scheme

Nutrition is one of the most important pillars of human development, especially in a multi-ethnic and complex society like India. Over decades, the approach for food and nutritional challenges in the country has transformed, with the Integrated Child Development Services (ICDS) Scheme standing out as a landmark intervention that not only address the direct issue of food but the multi-dimensional aspects of child and maternal nutrition. The socio-economic context of nutrition policy in India is embedded in a unique historical setting. Independence brought with it the impending challenges of huge nutritional deficiency diseases with widespread malnutrition and health differences between different geographical and socio-economic groups.Policymakers sought to intervene, given the awareness of nutrition as a right and acornerstone of human development, with these recognition leading to comprehensivestrategies capable of gonna after such complexity.

Notes



Background and Evolution

Nutrition for Health

The journey towards the Integrated Child Development Services (ICDS) Scheme began over four decades ago, when the Government of India realized the need to adopt a holistic approach towards ensuring the welfare of children and mothers. Before ICDS, nutrition programs were scattered, and ineffective. Children and mothers were especially affected, with leaving high prevalence of malnutrition, infant mortality, and restricted access to critical health and nutrition services. 1975 saw the launch of ICDS Scheme, marking a paradigm shift in India's approach towards nutrition and early childhood care. It was the first time that an integrated package of services was attempted to be provided for the most crucial development years in growing up and designed as a centrally sponsored scheme. The program was envisioned as a holistic, multi-sectoral response to the many interlinked issues of child nutrition, health, education, and human development.

Objectives of the ICDS Scheme

The Integrated Child Development Services (ICDS) Scheme is a milestone social welfare measure in India, and one of the largest and most complex integrated programmes in the world to combat all aspects of child and maternal health, nutrition and development in early childhood. Launched in 1975, it stemmed from a deep realization that a holistic integrated strategy, which goes beyond sectoral interventions, was necessary to address the developmental problems of vulnerable population groups in India — poor mothers and children under six years of age. The code of ICDS scheme is a major reshaping of the existing concepts of social welfare. Instead of treating nutrition, healthcare, education, and social support as separate, independent domains, the model proposed an entirely integrated framework that considered these elements as intimately connected components of human development. While this was cutting-edge thinking in the 1980s, it also reflected an early appreciation of the interlinked nature of behavioral and health changes as drivers of long-term physical, mental and economic potential. The architecture of the scheme was fundamentally based on breaking the inter" generational cycle of malnutrition, poverty and low human capital development that had beset India's most marginalized population groups for decades. The ICDS targeted children below the age of six years and pregnant and lactating MATS Center For Distance & Online Education, MATS University

mothers, identifying a crucial window of development in which nutritional and health inputs can produce transformational benefits throughout peoples lives. This long-term plan to prioritize policies that recognize how children's development starts before birth and continues into early adulthood was visionary in its recognition that investments made at key junctures in early development could serve to break intergenerational cycles of poverty and deprivation, leading to employment paths and successful integration into society.

The Supplementary nutrition was a foundational goal under the ICDS Scheme, but the implementation was more complex than just handing out food. Through rigorous planning and tailored delivery, they targeted malnutrition on many fronts, as poor nutrition is not just a matter of calories — rather, it happens through an intricate interplay between eating quality, micronutrient profile, feeding habits and health condition. The supplementary nutrition component usually delivered hot cooked meals as well as takehome rations, which were specifically designed to fulfil the nutritional needs of vulnerable groups, according to separate protocols - for instance, whether they were children. pregnant or feeding mothers. Key pillars also extended to a pre-school non-formal education component under the ICDS Scheme which aimed at addressing cognitive and developmental needs. These early childhood education interventions were purposefully designed to be contextually sensitive, respecting the diverse linguistic. cultural and socio-economic profiles of children in India. A developmental approach. emphasizing play-based learning, productive methods of socialization, and early cognitive building blocks which would help close the developmental gulf that children from disadvantaged backgrounds always face.

Another key aspect of the scheme's holistic model was preventive healthcare services. Such services not only included curative interventions but also emphasized proactive health management, including regular health check-ups, growth monitoring, and early detection of possible developmental or health challenges. Not only did the ICDS track child health and habits in a systematic way, creating enormous infrastructure for prevention and early detection of children whose health and well-being were at risk, it was a way to reach children at an alarming rate before they developed long-term, often chronic conditions that came too late to treat. This highlighted the scheme's agenda to try and protect children against preventable illness and at the same time immunisation became





a key strategic pillar. This covered the development of the immunization program as universal and equitable program focusing on high impact childhood vaccines capable of reducing deaths and morbidity. The scheme integrated immunization services within the over-arching framework of ICDS, leading to several touch points and community level mechanisms that could bypass traditional barriers to accessing health care, especially in rural and marginalised settings.

The regular health check-up part in the programme was very well planned to ensure all surrounds of child and maternal health are monitored in a systematic way. These physicals represented more than clinical encounters, encompassing holistic evaluations of physical development, behavioral milestones, nutritional value, and potential health risks. Well, hese check-ups were systematic, allowing to make elaborate health profiles and perform argeted interventions and personalized health strategies to tackle individual and community health challenges. Referral services constitute yet another sophisticated dimension to the ICDS Scheme, establishing critical linkages between community-level service delivery and higher-order healthcare establishments. Eligibility for such services was determined through health check-ups or initial assessments, which included dentifying complex medical needs or specialized interventions, ensuring beneficiaries' seamless. This was especially important in closing the gap between grassroots health care delivery and specialized medical infrastructure, especially for the underserved. Nutrition and health education developed into an empowering aspect of the scheme that broadened the reach of the service beyond direct delivery. These education campaigns aimed to establish sustainable behavioral changes in nutrition, childcare and health practices by giving a lot of information and spreading awareness to the community. To make them more relatable and effective, the education programs were tailored to fit the cultures of the communities drawing on local communication modes, traditional knowledge systems, and community leadership.

The ICDS Scheme was, by default, highly decentralized as Anganwadi Centers were local centers for proponent delivery. These centers, usually run by local women called Anganwadi workers, served as crucial interfaces between government infrastructure and community-level needs. The process of selecting and training these workers reflected a sophisticated approach to community engagement that acknowledged the critical importance of local context, cultural sensitivity, and grassroots understanding in delivering effective services. The ICDS Scheme was a pioneering integrated approach to social welfare at a time when the world was still debating integrated development approaches from a policy perspective. Its essence described principles of convergence, acknowledging that developmental problems are multidimensional, making it difficult for siloed interventions to be effective. This was especially radical in the 1970s, when most social welfare programs were very narrow in scope, and had a relatively shallow understanding of human development.

The scheme was also informed by a deep commitment to gender equity, which came through notably in its focus on maternal health and empowerment. The ICDS recognized women not only as beneficiaries of services but also as crucial custodians of child and family welfare by providing them with specialized support during pregnancy and lactation. This was complemented by the role of women as Anganwadi workers, them leading to a gender transformative approach that opened the pathways for female leadership and economic inclusion at the level of community. The ICDS Scheme was a major public expenditure on human capital development. The programme is largely funded by the central and state governments implying strong political commitment and a focus on early childhood interventions. The huge financial commitment underscored a belief that investments in child development are not costs, but essential strategic investments that can yield exaggerated long-term social returns. Attention to detail is needed as implementation of the scheme was not without challenges. The local knowledge with variability in socioeconomics, infrastructure and availability of local resources led to the varying and emerging effectiveness of the implementation of the program in India. There were broader implementation challenges in rural, tribal and economically marginalized communities as compared to urban and relatively more developed regions. Evaluation is critical to understanding and constantly evolving the ICDS Scheme, and data and monitoring mechanisms have been central to this process. On-going surveys and evaluations, along with impactful studies, have provided a nuanced understanding of the program's effectiveness, allowing policymakers to make data-driven tweaks. These monitoring mechanisms have been critical in tracking important indicators, such as child growth, immunization coverage, and nutritional status, supporting a dynamic and responsive approach during program implementation.

Notes



Over the years, technological innovations have been progressively integrated in the ICDS framework to improve the operational efficiency and monitoring of the ICDS services. Digital registries, health tracking, and service delivery platforms have helped overcome challenges with long-standing administrative processes, improve transparency, and build more robust mechanisms for data collection and analysis. Data and analytics can be bolted onto existing systems to integrate citizens and uses them to the tweet (technologically) to reason goods and empower service delivery to be more responsive in real time. Since its inception, the ICDS Scheme has been internationally recognized as a unique approach to a more integrated programme of child and maternal development. UNICEF and other international organizations have cited the scheme as a best practice in integrated social welfare programming. Such a design has spurred replicability of integrated programs in other developing nations, showcasing how the scheme can be a model of social intervention, which can be adapted in other contexts as well. When speaking of economic point of view, the economic impact of the ICDS Scheme is much broader than just health and nutritional outcomes. The potential benefits of investing in early childhood development through this program include significant long-term returns in terms of human capital development, leading to better education, higher productivity in the workforce, and, ultimately, greater economic progress. Longitudinal studies have increasingly shown the enormous economic returns of early childhood interventions. Guided by India's changing landscape and to fit with the evolving developmental challenges, ICDS Scheme has been upgraded continuously since then. Policy frameworks have been adjusted to reflect shifting demographics, emerging nutrition challenges, and new technologies. The scheme is a progressive and responsive programme which reflects India's commitment towards holistic and human development. The Integrated Child Development Services Scheme is much more than a social welfare program; it is a timely realization of a holistic vision of human potential. By embracing the links between nutrition, health, education, and care, the scheme embodies integrated, compassionate and strategic social development in a way that is deeply inspiring. Its legacy continues to inspire and inform social policy not only in India but worldwide, serving as a compelling reminder of what large-scale, nuanced and dedicated social intervention can accomplish.

Major Features of the ICDS Scheme

Conditional Cash Transfer Programmes

The supplementary nutrition programme is the most direct and visible intervention of ICDS. It addresses protein-energy malnutrition and micronutrient deficiencies among children and mothers. The scheme offers either for home delivery only dry rations or hot cooked meals at Anganwadi enters to children in the age group of 6 months to 6 years and pregnant and lactating mothers. The nutritional care is tailored to their age and nutritional base; decries plans for those severely malnourished. Covering the precise nutritional gaps in the target population's diet, the standardized menu is able to cover roughly 500 calories and reach a protein content of 12-15g a day.

Integrated Child Development Services (ICDS) for Non-Formal Pre-School Education and Immunization Services

Foundations and Strategic Implementation of Immunization Services

Immunization is one of the important pillars of public health intervention in the Integrated Child Development Services (ICDS) Scheme. This broad strategy fundamentally broadens medical paradigms expands creating an inclusive taproot of promoting and sustaining child health, across complex and, often, precarious socioeconomic structures. The evolution of immunization services in India reflects a great success story of public health policy evolution and its implementation. Unfortunately, preventable diseases were among the leading causes of child mortality and affected national health indicators before the introduction of comprehensive immunization programs. Systematic immunization strategies transformed public health infrastructure that altered approaches to pediatric healthcare. Universal immunisation programmes as an addition to anganwadi centres. These decentralized health delivery points act as vital linkages between formal medical institutions and the community at large, enabling widespread access and reach. ICDS Scheme By placing vaccination services around the lines of the community-centered framework is a socio-geographic, economic, and cultural barrier to access health services.

The range of vaccines available through these immunization services provide a broad

171

Notes



shield against deadly diseases. Eradication of polio is one particularly storied success story — India was declared polio-free in 2014 after sustained and coordinated vaccination campaigns. Similar strategic methods have been key in tackling measles, tuberculosis, diphtheria and other potentially devastating childhood illnesses. Despite these advances, the operational mechanisms that underpin successful implementation of immunization services are complex and require collaboration across stakeholders. Anganwadi workers, local health infrastructure, community volunteers, and regional healthcare administrators all engage in the design, implementation, and monitoring of vaccination strategies. This has resulted in a systematic tracking of children through multiple layers of data, continuous monitoring, and adaptive implementation of immunization protocol. Communities are key components of sustainable immunization programs. «Aware that medical interventions are not limited to clinical actions, the ICDS Scheme invests considerably in initiatives aimed at generating awareness, dispelling myths, and building trust. They are helping dismantle these cultural walls by penetrating barriers about vaccines, describing their benefits, and working toward a supportive ecosystem, which inspires people to go for holistic health.

Immunization service delivery has also been improved through technological innovations. With tools such as digital tracking systems, centralized databases, and mobile health technologies and solutions, authorities can efficiently monitor disease outbreaks, maintain accurate records, and utilize targeted intervention strategies. Such technological integration comes as a solution to overcome traditional challenges related to documentation and follow-up mechanisms in healthcare. Systematic immunization has far-reaching effects beyond just preventing diseases. These interventions help in developing strong healthcare structures during the early years of life and play a key role in preventing chronic conditions, which may otherwise arise in adulthood and provide better economic opportunities. Immunization services have wide-reaching effects on individual, community and national development trajectories.

Pre-School Non-Formal Education

These years are a critically transformative period of development, one characterized by accelerated cognitive, social, and emotional development. As this formative period of childhood represents a critical preliminary for all aspects of shifting learning, personal development and social mixing the components of pre-school non-formal education under the Integrated Child Development Services (ICDS). This pedagogical model is grounded in more sophisticated developmental psychology theories and focuses on an approach to education which addresses the whole child within the context of their environment. Shunning old academic models, the curriculum emphasizes broad skill development through play-based, context-appropriate methods of teaching. The curriculum holistically integrates various developmental domains, promoting comprehensive and nuanced learning experiences. Cognitive skill-building enhances curiosity, problem-solving, and other academic skills. Children engage in critical thinking and analytical skills through carefully constructed exercises such as puzzles, storytelling, and exploratory exercises. Motor skill development gets equally thorough coverage. Different exercise types, including structured physical activities, dance and sports, as well as sensory exploration exercise, can all improve fine and gross motor skills. These interventions not only promote physical development but also spatial awareness, coordination, and self-confidence.

This makes social-emotional learning a central part of the curriculum. During group activities and collaborative play scenarios children learn vital interpersonal skills, emotional intelligence and social adaptability through guided emotional expression and developmental practice. The program also develops empathy, communication, and relationship-building skills by fostering supportive, inclusive learning environments. Language and Communication strategies will employ multilingual and culturally sensitive approaches Taking cognizance of India's rich linguistic diversity, the curriculum adopts language development practices that are contextually relevant. Tales, songs and lessons encourage vocal skills and cultural traits. Anganwadi workers are the focal point for education, moving beyond teaching in the classroom. As trained professionals in child development practices, they are nurturers, mentors, and developmental coaches. But their close ties to the community allow for customized, flexible academic interventions. The pedagogical approaches value play-based learning; understanding that play is crucial to a child's development. Structured but flexible activities offer the space for self-directed exploration, creativity, and internal motivation. Learning Experiences Pattern are purpose-designed to tap into your growing capacity at different stages. Designed specifically to address resource constraints with innovative, low-cost educational approaches Community engagement, flexible teaching approaches, and

Notes



174

resourceful use of available infrastructure are ways around these hurdles. With this, quality of education stays uniform across different context of socio economics.

Integrated Approach and Transformative Potential

The integration of vaccination with non-formal pre-school education under the ICDS Scheme is what I call a mature, all-developmental model of early human development. By tackling healthcare, nutritional, and educational needs together, this integrated model unlocks potent development synergies. Interventions are immediate, but the long-term impact is beyond. Cohorts of these comprehensive services show improved academic preparation, better health outcomes, and increased social mobility. This integrated approach towards development successfully breaks intractable cycles of intergenerational disadvantage, ensuring sustainable pathways for personal and community progress. The dynamic nature of the program is ensured through continuous research, periodic curriculum evaluation/refinement, and adaptable implementation strategies that responsive to global and local forces. The ICDS Scheme continues to be a proactive and child development program, constantly evolving, and changing with the national needs and priorities.

As the developmental journey in India prevails, these integrated services will be pivotal in nurturing future generations. The Framework is not just a health or education intervention, but a full articulation of human capabilities — a vision for the inevitable path of national progress, made possible when we invest in the first years of every child's life. The integrated approaches are transformational because they fundamentally treat children as holistic beings. Through this overarching and synergistic multi-dimensional approach, the ICDS Scheme lays a sound foundation for both individual and collective development.

Understanding – The Foundation of the Child Wellness Plan

Health check-up and referral services constitute a vital part of health care component of the ICDS Scheme which is a new approach in health and nutrition delivery to children. Unlike traditional medical care, which is often episodic and disease-focused, this holistic public health approach allows for whole-child effectiveness through its culturally-sensitive and community-oriented services targeting the psychosocial and MATS Center For Distance & Online Education, MATS University biological decay of vulnerable groups. The ICDS approach therefore roots itself on the pillar of regular health monitoring that is aimed at strengthening the physical body through early detection, intervention and holistic child development. Anganwadi workers, as community health workers, carry out periodic health check-ups, that are well planned & provide a broad overall assessment of health compared to simply getting the body covered in numbers, much like a calliper.

These assessments of health are multi-axialdo more than just assessing child health. Weight surveillance is a basic parameter of the nutritional state, reflecting the child's physiological growth and possible nutritional problems. While weight measurements alone provide valuable information, accompanying them with height measurements provides a more complete picture of growth trajectories and potential opportunities for developmental support. The other major component of these health check-ups is developmental milestone assessments." Monitoring developmental markers such as cognitive, motor and social development on a regular basis would allow anganwadi workers to recognize delay or complication at an earlier stage. Such preventive mechanism allows intercepting needed timely steps which, if taken on time, may prevent not just developmental delays, but also developmental disorders, enabling the child to reach his or her full potential. It is possible to prepare detailed health profiles of each child you take care of, thanks to the systematic nature of the health check-ups. This is useful for creating personalized intervention strategies, tracking progress, and deploying targeted nutrition and healthcare programs.

Identify and Targeted Interventions

Children diagnosed with particular types of health challenges, especially where malnutrition or complicated health-associated conditions are present, receive increased monitoring and more complex care. The ICDS framework does not just report on health problems but creates a structured follow-up system to meet individual health needs. In the case of malnourished children, that means drawing up tailored nutrition intervention plans. These plans can include adjunctive nutrition programs, nutritional counseling for parents and rigorous medical monitoring to assess recovery and growth. It's a holistic approach, knowing that malnutrition is a disease of the body, but for many, it's also a disease of the mind, and even of the economy.





Referrals: Connecting the Community with Core Health

The referral service connects community-level healthcare with specialized medical infrastructure as part of the ICDS Scheme, which is a complex mechanism. Anganwadi workers refer patients for advanced treatment whenever they identify health conditions that require advanced medical attention. In addition, this referral process is carefully tailored to navigate the obstacles that usually get in the way of people getting accessed to healthcare. Anganwadi workers are trained to offer guidance, documentation, and they even accompany the families many times (if they can), to navigate through complicated health care system. Referral services are not limited to only recommendation, but often includes active assistance in accessing medical facilities, comprehending treatment protocols and ensuring regular follow-up.

Institutional Framework: De-Centralized and Community-Driven

Key Features of ICDS (Integrated Child Development Services) Scheme Operational Structure: The ICDS Scheme is organized around a decentralized architecture providing services through anganwadi centers as the basic units of service delivery. These centers are being strategically placed in rural areas, tribal regions and urban slums so that the most marginalised and the vulnerable can benefit. Geography distribution is designed for reach, with barriers to entry being minimized. By creating centers within the community landscape, the scheme addresses transportation issues, and also engenders familiarity and trust. This transition re-imagines health care from a foreign, even intimidating system, to one embedded in the community.

Community Catalysts: Anganwadi Workers

Anganwadi workers are the linchpin in the implementation strategy of the ICDS. Commonly local women with intimate ties to the community, they surpass the usual definition of health workers, serving as multipurpose community catalysts. Its duties go well beyond the provision of medical services. They are community mobilizers, educators, record-keepers, and important intermediaries between formal health care infrastructure and communities. They are familiar with local dialects, cultures, and contexts and can therefore implement interventions themselves. They receive extensive training that gives them well-rounded skills. In addition to medical knowledge, they receive training to communicate with students, engage them in their communities, manage records, and prepare to provide basic healthcare. This multidimensional training enables them to deliver nuanced, context-sensitive services.

Technology Usage and Data Administration

Many modern ICDS implementations are now leveraging technology to streamline and monitor service delivery. Digital platforms facilitate real-time health records tracking, creating extensive databases that inform evidence-based policy-making and other intervention measures. The integration of AI and ML in healthcare provides more sophisticated health tracking, analytics for predictive analysis of potential health risks and efficient allocation of resources. Apps, on the other hand, take these old systems of paper records and interaction and turn them upside down, generating a living network of healthcare.

Challenges and Evolution Continues

Even with such a robust structure the ICDS Scheme constantly grapples with operational challenges. Due to resource constraints, infrastructural limitations and varying geographical contexts, learning and innovation need to be continuous. The effectiveness of the scheme is ensured by continuous research, feedback mechanisms and refinements to the policy and practices of the scheme to remain responsive to the evolving need of the community. A one-size-fits-all plan does not work in health care — it is an evolving field, and the strategy will require regular updates to remain relevant.

Holistic Development: The provision of health check-up and referral services through the ICDS Scheme is actually not just a healthcare intervention. They represent a holistic view of child development, understanding that health is interconnected with nutrition, education, social support and community empowerment. The scheme not only plays a role in breaking inter-generational cycles of malnutrition and health vulnerabilities through the delivery of systematic, compassionate, and comprehensive healthcare services. It moves healthcare out of

Notes



a reactive medical paradigm and into a proactive, community-driven developmental model. It is the path of each child followed in this system that serves as a testament to the power of integrated, compassionate healthcare strategies. It shows that systemic interventions, grounded in community context and comprehensive approaches, have the power to change individual lives and, through them, community trajectories.

Challenges and Limitations: The Integrated Child Development Services (ICDS) Scheme- one of the flagship programs aimed to improve the nutritional and health status of children below the age of six, as well as antenatal and postnatal care for mothers- was launched in 1975. The program has achieved substantial success in helping to combat child malnutrition, maternal health, and preschools; however, there have also been a number of challenges and limitations faced in the implementation of the program. These challenges consist of financial and infrastructural constraints, workforce-related issues, dietary inadequacies, ineffective monitoring mechanisms, and socio-cultural barriers. It is vital to tackle all these issues to make the ICDS Scheme a success and help the vulnerable groups as intended.

Resource Constraints—The budget meant for the programme has not always been enough to widen coverage and enhance service delivery. Poor funding has ramifications throughout the scheme, with inadequate food provided under the Supplementary Nutrition Programme (SNP), and insufficient investment in construction and maintenance of Anganwadi centres (AWCs). The Anganwadi centres (AWCs), which are the first point of delivery for ICDS services — nutrition and health care for children and mothers — have few toilets, running water or even space to store supplies. The lack of funds also adds problems for purchasing educational tools, medical supplies, and special food products. Consequently, the full benefits of the scheme do not accrue to children and mothers, diminishing its overall effectiveness for public health and nutrition outcomes.

Apart from this, the workforce challenges act as a significant barrier to the successful implementation of the ICDS Scheme. Anganwadi workers (AWWs) and helpers, who form the lifeblood of the programme, usually work in challenging conditions with below-par remuneration and limited job security. The remuneration given to AWWs and their assistants is much less than other government employees doing similar work.

Resulting in high turnover rates, because most workers simply pursue higher-paying job opportunities elsewhere. Moreover, a significant number of AWWs are not properly trained to provide nutrition, health as well as early childhood education services efficiently. The absence of continuous professional development restricts their ability to provide quality services, leading to variances in program delivery across different areas. By providing better remuneration, structured training programs, and career growth opportunities to address these workforce challenges, performance of ICDS services would be significantly strengthened.

The food provided to children under the SNP is not nutritionally diverse and this is another significant drawback of the ICDS Scheme. The program typically adheres to uniform meal plans that do not always consider local diets, food availability in local markets, or the actual nutritional requirements for children and mothers. In some instances, the provided meals are not appetising to the target population as they lack food diversity and culturally accepted foods, resulting in poor acceptance and low consumption (Moore and Zando, 2003; Oba et al, 2018). This is particularly troublesome in states with varied food preferences, where children might not find the standard meals appetizing. In addition, the existing food models in place do not always provide coverage of micronutrients needed in the diet, such as iron, which is responsible for anemia, and vitamin A deficiency, in young children and pregnant women. The absence of fresh fruits, vegetables, and locally produced foods makes meals less nutritious. ICDS provisioning designed based on region-specific dietary patterns and focus on accessible food are required to improve dietary adequacy among the beneficiaries especially critical at a stage when dietary diversity is low. Another that has been a persistent challenge has been the monitoring and evaluation mechanism within the ICDS Scheme. Comprehensive monitoring is essential to highlight gaps in the service delivery process, provide an assessment of the program's impact and areas for improvement. However, inconsistent or insufficient monitoring systems across many states result in inaccurate reporting, data discrepancies and delays in the implementation of corrective actions. In many Anganwadi centers, the reporting process is done manually on paper, leading to inefficiencies and inaccuracies during data collection. Furthermore, without the mechanisms to track things in real-time, challenges

Notes



ike food shortage, worker absenteeism, and irregular health check-ups for beneficiaries cannot be addressed. Moreover, third-party audits and impact assessments are lacking, leaving little room for accountability and transparency in the implementation of ICDS programs. Adopting digital data collection, regular audits, and community-based feedback mechanisms would strengthen monitoring systems, improve the scheme's effectiveness and enable timely remedial action where needed.

Social and cultural factors also pose challenges to the implementation of the ICDS Scheme. Resistance against ICDS interventions in many communities is rooted in being intrenched in social norms and gender biases, in addition to the absence of awareness egarding nutrition and healthcare. In some rural, traditional and conservative societies where grandmothers' or elders' home-based care practices dominate, there are often lirect contestations to scientific modes of feeding, and mothers-in-law or elders dictate child-rearing and nutrition practices. Moreover, conventional views on food restrictions uring pregnancy and early life can hinder absolute nutrition. Another related issue that worsens these problems is the lack of literacy rates among mothers, which affects nothers' understanding of key interventions focused on nutrition, immunization, and anitation/hygiene in their community, being implemented under the ICDS Scheme. Parents may favour boys over girls in terms of nutrition and healthcare, which contributes o gender inequalities in child development outcomes. Behavior change communication, community engagement, and sensitization campaigns to address these socio-cultural parriers are all required. Activating local influencers, self-help groups and grassroots rganizations can bring about positive changes in communities' attitudes towards nutrition and health services. Along with all these issues, there are also operational and procedural challenges to the ICDS Scheme that impact its efficacy. There are significant delays in he disbursement of funds that are being allocated to tackle any hard challenges, problems with procuring resources and inefficiencies in supply chain process on the ground. Most Anganwadi centres receive irregular supplies of fortified food, causing disruptions in utrition services for children and pregnant women. Additionally, different departments uch as health, education, and women's welfare have failed to coordinate, leading to ragmented service delivery and service duplicity. Co-ordination between departments nust be strengthened and the planning of logistics improved to ensure smooth service of the scheme.

However, in spite of these very tangible challenges, the ICDS Scheme remains a critical intervention for addressing malnutrition, maternal and child health, and early childhood development in India. To have an even bigger impact, though, a few reforms are necessary. Such limitations could be overcome through more financial investment, better infrastructure, improved management of the workforce flow, monitoring of the supply chain, culturally sensitive nutritional planning, and vigorous community engagement strategies. If all these issues are tackled in a holistic manner, the ICDS Scheme would not only merit but also be efficient and effective in achieving its long-term objectives of nurturing generations with better health and nutrition.

Innovations

In recent years, the ICDS framework has seen substantial technological (and policy) innovations. Digital platforms that track beneficiary data, blockchain-based mechanisms for transparency, and integration with wider digital governance initiatives have improved accountability and service delivery. The JAM (Jan Dhan-Aadhaar-Mobile) trinity has been harnessed to enhance targeting, minimise leakages, and facilitate direct benefit transfers pertaining to nutrition schemes.

Impact Assessment and Key References of the ICDS Scheme

The Integrated Child Development Services (ICDS) Scheme, which began in 1975, significantly contribute to tackling child malnutrition, early child-development, and maternal health issues in India. Over the decades, the scheme has grown into one of the world's largest and most comprehensive early childhood development programs. The ICDS Scheme has made a significant impact, especially in vulnerable and marginalized communities, providing access to vital health and nutrition services, early childhood education, and maternal health care. Different evaluations and long-run studies have repeatedly found considerable progress across a range of measures of child and maternal prosperity, suggesting that the scheme has played a significant role in lessening malnutrition, boosting immunization coverage and the strengthening of women's agency.

"One of the biggest successes of the ICDS Scheme has been the reduction in the

Notes



rates of malnutrition in children. Malnutrition — in the forms of stunting, wasting and underweight — has been a long-standing crisis in India. It has now been established the very act of providing supplementary nutrition through Anganwadi centres, in addition to constant and regular health check-ups for the development and growth monitoring, can cut down malnourishment by a significant degree. The Mid-Day Meal Scheme, which complements the ICDS, has also played a key role in improving the nutrition status of the children. As per National Family Health Survey (NFHS) reports, there is a decline in undernutrition across regions with robust ICDS implementation. These improvements highlight the need for continued nutritional interventions to combat childhood malnutrition (BMgaUADI).

ICDS Scheme has also positively affected the immunization coverage. Immunization is an effective preventive tool against deadly childhood diseases like measles, polio, tuberculosis, diphtheria, pertussis and tetanus. They have contributed to a decline in infant mortality rates by causing a rise in vaccine uptake among children and expectant mothers through the combination of immunisation services with Anganwadi centres. Efforts to achieve full immunization coverage such as Mission Indradhanush have made use of the vast Anganwadi network set up under the ICDS Scheme and have shown success in reaching the underserved populations. Consequently, the childhood mortality rateshave reduce significantly, aptly demonstrating the impact of ICDS in introducing such a public health initiatives. Access to Early Childhood Education: The ICDS Scheme has also made it possible for young children to receive early childhood education which is very important for cognitive development as well as social development. Also, Anganwadi centers are the base of pre-primary education. The scheme has provided elaborate early childhood stimulation, helping development and socialization. There is data to suggest that children enrolled in preschool (specialised Anganwadi centers) have a better chance of retention and learning in primary schools than those who do not. Moreover, programs targeting early education have been associated with decreased dropout rates for students, especially those from socioeconomically disadvantaged backgrounds.

The ICDS Scheme has ensured that people better understand nutrition and health, especially mothers and caregivers. Educational programmes like community-based

initiatives, information dissemination campaigns, and counseling sessions conducted through Anganwadi workers have greatly benefited families in immediate establishment of better infant and young child feeding practices, maternal nutrition and hygiene. This has resulted in improved dietary practices, increased appropriate breastfeeding, and better home-based nutrition interventions. Awareness initiatives have also aimed to spread awareness about anemia and micronutrient deficiencies, which are prevalent among women and children in India. This in turn has also led to improvement in the health and nutrition of the mother and child through behavioral changes as a result of the ICDS Scheme. Also through community-based service delivery, the ICDS Scheme has contributed to women empowerment. The role of anganwadi workers (AWW) and anganwadi helpers (AWH), primarily women, in implementing the scheme, has been transformative at the grassroot level. As they actively participated, they were not just offered job opportunities, but their leadership, financial independence, and decision making abilities were also nurtured at both household and community level. Further, by relieving mothers of child-care responsibilities, the scheme helped women take up professions and education. This has a cascading effect on gender equality and social development, further bolstering the argument for investing in women's empowerment through policy-led interventions.

Impact evaluations and longitudinal studies repeatedly highlight how the ICDS Scheme is a break in the intergenerational cycle of malnutrition and poverty. What we know about early childhood interventions is that not only do they improve child nutrition in the short term, they also lead to better long-term health, higher education achievement and better income levels of beneficiaries. Adequate nutrition and exposure to early learning have long-term benefits as children who are well fed and engaged early in life grow into healthy and productive adults, which lowers the economic costs of malnutrition-related diseases, as well as cognitive disorders. The ICDS Scheme has been focusing on addressing the issue of malnutrition in a systemic manner which eventually emerged as a precursor for human capital development and overall socioeconomic development. So even though the basic framework of the ICDS Scheme has seen tremendous success, the need for constant evolution must be undertaken as new challenges arise. Innovative and evidence-based approaches should be included in future iterations of the scheme to maximize impact. The resolution issues can be

Notes



stated as below which need to be looked upon in order to make ICDS Scheme as most relevant to the need as per the population which is under the umbrella of the ICDS Scheme:

One area for significant improvement in future generations is better technology integration. How digital tools and data-driven decision-making can enhance service delivery, monitoring, and accountability. To facilitate the programme, mobile applications for real-time tracking of beneficiary health data, digital records for growth monitoring and AI-powered analytics for early detection of malnutrition will improve efficiency in the programme. Another technology that can be harnessed for the Anganwadi initiatives is e-learning platforms which can be used to ensure that Anganwadi workers undergo continual training and skill development to keep them updated with the latest knowledge and techniques in child nutrition and healthcare. Another key research area is personalized nutritional intervention. Considering the wide diversity of socio-cultural and dietary patterns that exist across India, a uniform approach for nutrition is therefore unlikely to succeed. Local food availability, health status, and nutrition: Tailored nutritional plans, customized to food availability in local communities, health status, and specific nutritional deficiencies, can optimize outcomes. Programs of ICDS nutrition must include fortification of staple food, therapeutic nutrition of severely malnourished children and greater emphasis on dietary diversity. Tailored counseling and dietary interventions will help address unique needs and improve compliance with advised dietary guidelines for nutrient intake.

One of the significant recommendations to be made to strengthen the effectiveness of the ICDS Scheme is to increase the community participation. This greater participation of local stakeholders including parents, community leaders and self-help groups will ultimately contribute to more context-specific and culturally appropriate interventions. Community ownership of Anganwadi centers, volunteerism, and strengthening relationships between local governments and ICDS service providers can enhance outreach and will make service provision more accountable. Integrative participatory decision making mechanisms should be incorporated when designing programs to address specific and differing community needs. An interdisciplinary approach to nutrition is needed to address malnutrition's multifaceted causes and effects. Combining

skills within the health, education and social sectors (e.g., nutritionists, healthcare professionals, educators and social workers) to provide integrative or comprehensive service delivery crosses these traditionally separate fields to meet intertwined health, education and socio-economic needs. Such a more comprehensive model of intervention can be developed by with inputs from maternal mental health support, early childhood development research, and public health innovations. An additional approach could involve enhancing synergies with other existing welfare schemes, like the National Health Mission (NHM) or the Mid-Day Meal Scheme, to streamline resource use and service delivery. The plan must integrate climate-resilient nutrition strategies into the ICDS programming. Climate change has considerable impacts on food security, agricultural productivity and public health, all of which directly affect child nutrition. Integrating sustainable nutrition strategies focusing on climate-resilient farming practices, local foods promotion, and strategies for tackling disruptions in food supply into ICDS frameworks. Ultimately, this will require contingency plans for distributing food during climate-related disasters, as well as embracing green technologies to help implement such programs sustainably in the future.

ICDS Scheme has shown noticeable results towards achievement of the health status of the people particularly vulnerable groups in the country. But that progress will require continuous innovation and adaptation to ensure it effectively meets emerging challenges and maximizes its potential impact. These adaptations would ensure that, through embracing technology, personalizing interventions, fostering community participation, adopting interdisciplinary strategies and integrating climate resilience, the ICDS Scheme remains a robust and effective framework for early childhood development and nutrition security. Responding to the burden of preventing childhood morbidity and mortality. This will strengthen the program and enable it to remain as one of the pillars of public health and social welfare in India in the years to come, and contribute to a healthier and prosperous future for the country's children. The Integrated Child Development Services Scheme is a flagship initiative in the nutritional policy paradigm reshaping India. Artist's impression of Ziylo / Image courtesy of UCLNourished has also had a profound impact on solving complex nutritional challenges, particularly for mothers and children in our most vulnerable communities. As India progresses, the ICDS Scheme must innovate, harnessing technological advancements, responding to demographic changes, while reinforcing its primary focus MATS Center For Distance & Online Education, MATS University

Notes



on holistic child and maternal health. We are only halfway through the ICDS saga. The Nurturing Early Learners Framework 2018 (Nurturing framework2021) is an adaptable tool for responding to children's health, wellbeing and developmental needs. Mid-day Meal Programme (MDMP), National programmes for prevention of Anaemia, NDMP and National Programmes for Prevention of Anaemia in India

Historical Background and Development of Mid Day Meal Programme

The Mid Day Meal Programme (MDMP) is one of the largest and most ambitious social innovative programs of the Government of India in the area of educational and nutritional upliftment of the children. This programme is based on the fundamental understanding that nutrition and education are intrinsically linked, and has quickly become a critical intervention in addressing several socio-economic challenges confronted by the nation's children, especially among those from marginalised and economically disadvantaged backgrounds. Although there were some examples of school meal schemes in some parts of the country even before independence, the Mid Day Meal Programme as it came to be known began in India on a scalable basis somewhere between the late 1960s and the mid-1970s. But the post-independence period saw the idea blossom as a strategic instrument for enhancing education and fighting malnutrition. The programme was conceived with the understanding that hunger and poverty were major obstacles to children maintaining their schooling and achieving academic success. In the first few decades after independence of India, state governments introduced localized school meal programme experiments. Tamil Nadu led the way as the first state to implement a universal mid-day meal Programme in 1962, which became the model for other states. The state initiative showed how such programmes helped improve school enrollment, lower dropout rates and reduce nutritional deficiencies among school-going children. A significant milestone for the Mid Day Meal Programme was in 1995 when the Supreme Court of India directed all the state governments to implement some kind of school meal programme in response to a petition filed for public interest. This judicial intervention elevated the programme from a state initiative to a national strategic intervention, asserting education and nutrition as basic rights of children.

Objectives and Holistic Goals

The Mid Day Meal Programme has so many objectives that are interlinked and are not limited to food only. The programme itself is at the heart of solving a number of pressing social issues in parallel. Its primary objective is to enhance the nutritional status of school going children, especially those from socio-economically backward and marginalized communities. The programme plays a vital role in the health and well-being of children by providing a balanced and nutritious meal within the school environment, catering to the nutritious requirements of the children for proper physical and mental development. This programme is purposely aimed specifically to increase engagement and retention in education. Through providing a free meal, it is a compelling motivation for all, and particularly for children from economically stressed families to attend school every day. The program helps by lowering the opportunity cost of sending children to school (the family could be using the same time for child labour) and by relieving hunger-induced challenges that could lead to labour or simply dropping out of schools. In addition to combating the mobility gap, the programme is also a catalyst for social justice and inclusion. Serving mill in schools, it creates a sense of a communal dining environment that goes a long way in dismantling old world social barriers linked to caste, class and religious differences. Kids from different backgrounds eat together, building a sense of community and shared respect. Additionally, the Mid Day Meal Programme supports wider gender equity goals. The programme also promotes gender equity by encouraging parents to send boys and girls to school by providing nutritious meals. The meals form an integral part of a support structure for girl children who could otherwise have been pulled out of schools owing to economic constraints or social stigma.

Element of Evaluation Framework and Operational Mechanism

It has a multi-tiered administrative structure both at the central and state levels involving numerous local bodies and school administrations along with community stakeholders for effective execution of the Mid Day Meal Programme. The programme is mainly implemented under the National Food Security Act and is managed by the Ministry of Education, with technical assistance from the Ministry of Women and Child Development. As per provisions of the programme, students studying in primary and upper primary classes are entitled to receive hot and cooked meals in schools. The

Notes



meal is made up to provide around 1/3 of the recommended daily nutritional intake. There is also typically rice or dal or both in addition to some vegetables or eggs for protein so you have a nutrient dense but oftentimes cheap diet as well. The cooking and preparation of meals is generally delegated to self-help groups of local women or school-level committees, providing employment opportunities while encouraging community involvement. This decentralized model ensures food quality and hygiene, while enabling the local communities to take ownership of the programme. The Mid Day Meal Programme is funded jointly by the centre and the state, with the central government contributing a sizeable share of the expenditure. This financial allocation is going to pay for food grains, cooking, cooking utensils, and infrastructure development for preparing and running the meal.

Impacts on Nutrition and Health Outcomes

Pivotal and multi-dimensional impact of Nutritional status of Mid-Day Meal Programme Several studies and research works have highlighted improvements in health parameters of children, with decreases in malnutrition, increased growth median scores and improvements in micronutrient status. The programme has been effective in addressing chronic malnutrition, especially among children of economically weaker sections, by supplementing a regular and nutritionally balanced meal. The meals prevent and fight against protein-energy malnutrition, micronutrient deficiencies, as well as support physical and cognitive development.

National Programmes for Prevention of Anaemia

India has introduced comprehensive national programmes addressing anaemia prevention along with the Mid Day Meal Programme, since it is acknowledged as a serious public health problem. Anaemia, defined as low hemoglobin levels, is a major health problem among different population groups, but children and women are disproportionately affected. National anaemia control policies adopt a multi-level policy approach that includes dietary interventions, supplementation programmes, health education and targeted medical interventions. Such programmes address multiple and interrelated physiological, dietary and socio-economic factors that lead to the high prevalence of anaemia.

Targeted Interventions and Strategies

National anaemia prevention programmes are targeted towards specific demographic groups, which they must be nuanced and tailored to. Some of the strategies to combat malnutrition among school-aged children include dietary diversification and micronutrient supplementation (such as iron and folic acid), deworming activities, and health education. Targeted supplementary programmes have a specific focus on adolescent girls. It is supplied with iron and folic acid supplementation weekly along with education modules on nutrition awareness, menstrual hygiene, and importance of proper nutrition. By breaking the cycle of inter-generational nutritional deficiencies, these interventions ultimately lead to better health outcomes. Anaemia prevention programmes should also focus on pregnant women. Regular hemoglobin monitoring, iron and folic acid supplementation, nutrition counseling, and medical supervision are included in comprehensive antenatal care packages. The objective is to avoid maternal and child health risks associated with anaemia.

Advances in Technology and Medicine

Anaemia preventative strategy has seen enormous technology and medical innovation hemoglobin quantitation, and targeted nutritional strategies capitalize on in-depth knowledge of micronutrient metabolism. Anaemia screening and management programmes were extended to remote and underserved areas by telemedicine platforms and digital health initiatives. Mobile health applications offer real-time nutritional advice, supplement tracking and individualized health recommendations.

Further Perspectives and Challenges

Incredible strides forward have been made, yet intricate implementation hurdles remain in the Mid Day Meal Programme and national anaemia prevention measures. Food quality, limitations in infrastructure, logistics and differences in capacities between regions require ongoing enhancement of the programme. New nutritional paradigms point towards highly individualised interventions using technology to address unique metabolic characteristics, genetic polymorphisms and nutritional needs. Bringing together advanced nutritional science, digital technologies and community-driven

Notes



approaches will redefine the future of these type of programmes. The Mid Day Meal Programme and national anaemia prevention initiatives are a powerful testament to India's commitment to child welfare, education and public health. These programmes address nutritional challenges with extensive, tailored approaches, and have resulted in improved health outcomes for individuals, as well as social transformation. As India progresses, these programmes will evolve, innovate, and respond to unique challenges, reaffirming the fundamental premise that nutrition, education, and social equity are interlinked pathways to national development and individual empowerment. Read on to discover more about how these programmes have continued to thrive, and what it means for the country at large, as they reflect truly significant investments into India's most precious resource — its children — as they provide the most basic pillars: investment in health, education, and opportunity. In recent years, these initiatives have shown the power of long-term investment, the results of focused investments, and most importantly, the benefits of an all-encompassing approach to increasing the potential of poor communities across the globe.

Vitamin A deficiency, Iodine Deficiency Disorders

The deficiency of vitamin A is a major global public health problem that affects millions of people, especially people in developing countries in Africa and Asia. A disease resulting from an inadequate dietary supply of vitamin A, a fat-soluble micronutrient necessary for many, if not all physiological processes. Vitamin A deficiency is not just a matter of inadequate nutrition, but it has implications on several biological systems with serious health implications that can greatly affect the health- and health-related quality of life of affected individuals. The metabolic role of vitamin A in human biochemistry is extremely complex and multifaceted. An essential compound, it plays multiple roles in vision, immune function, cellular differentiation, reproduction and embryonic development. Vitamin A occurs in multiple forms, including retinol, retinal, retinoic acid and provitamin, A carotenoids. These molecular types are essential to good health, and each form performs unique roles in different physiological processes. The most active form of vitamin A is called retinol, and it is found primarily in animal-based food sources (liver, eggs, dairy products, fatty fish). Provitan A carotenoids, by contrast, can be found in plant-based foods such as carrots, sweet potatoes, spinach,

and other dark green leafy vegetables.

Absorption and metabolism of vitamin A in the human body is a complex process that starts in the gastrointestinal tract. Absorption of dietary vitamin A occurs in the small intestine through specialized mechanisms that require proper fat intake and function of digestive enzymes. After absorption, vitamin A is carried via the bloodstream in specific carrier proteins and stored in the liver, where it may be mobilized as necessary. This reservoir permits the human organism to store vitamin A for months or years, thus protecting it from short-term dietary changes. The communities at highest risk of vitamin A deficiency tend to be in areas that face food insecurity, low dietary diversity and limited nutrition education. The most vulnerable demographic groups are children under five years of age and pregnant women. The impact of protracted vitamin A deficiency within these populations can be catastrophic. Younger children can suffer from stunted growth, impaired immune function, and greater vulnerability to infectious illnesses. Given vitamin A's necessity for the maintenance of mucosal barriers and for perfecting lymphocyte development, deficiency states are associated with an increased susceptibility to respiratory and gastrointestinal infections.

Ocular manifestations of vitamin A deficiency are especially vivid and often irreversible. Night blindness is an early and classic symptom, as patients have great difficulty viewing visual information in dimly lit situations. The 20mg/ml stock solution can be utilized to supplement the deficiency of these micronutrients in animal models of deficiency due to malabsorption or malnutrition. The clinical presentations vary widely, but more serious ophthalmological complications arise as the deficiency progresses, including xerophthalmia, which presents with progressive eye dryness, corneal ulceration, and complete blindness. Vitamin A deficiency is responsible for estimates of roughly 250,000 to 500,000 children going blind per year, according to the World Health Organization, and half the children who go blind will die within months of it. Comprehensive public health interventions have introduced strategies to prevent and treat vitamin A deficiency. Implementation of large-scale vitamin A supplementation programs has been remarkably successful at decreasing morbidity and mortality in at-risk populations. These programs often consist of giving children high-dose vitamin A capsules at regular intervals, sometimes during immunization campaigns. Nutritional

Notes



education activities are also being conducted to promote the diversification of diet and awareness about food sources of vitamin A. Dietary strategies include biofortification — a process in which the genome of a crop is manipulated to increase its nutrients. Golden Rice, a genetically modified variety of rice enriched with betacarotene, is perhaps the most notable attempt at this approach. Researchers have developed a potentially game-changing method for populations that rely heavily on rice as a staple food by adding provitamin A carotangenes to rice plants!

Beyond infectious disease alone, vitamin A deficiency has immunological consequences. However, vitamin A is also important for lymphocyte development, antibody production and integrity of the mucosal immune barriers. Individuals who are deficient have decreased T-cell proliferation, reduced natural killer cell activity, insufficient inflammatory responses. Improved nutritional status can therefore enhance immune function, while chronic infection can impair nutritional status, resulting in detrimental consequences in which malnutrition and infections become intertwined and mutually self-reinforcing and exacerbating problems, with the overarching consequence being the numerous comorbidities resulting from these nutritional and infective changes. From an economic perspective, vitamin A deficiency represents a major public health problem, with high costs for society. Lost workforce productivity, rising healthcare costs, and long-term developmental impacts impose significant economic burdens on communities experiencing these consequences. The cognitive development of children suffering from chronic vitamin A deficiency may be compromised, subsequently reducing their future prospects in the classroom and workplace.

Giant Odema

Another serious global nutrition challenge impacting health is micronutrient deficiency, one of which is iodine deficiency disorders. Whereas vitamin A deficiency only affects vision, iodine deficiency affects the thyroid: a metabolic system responsible for several bodily processes. The thyroid gland relies on bioactive iodine for synthesizing crucial hormones, so failure to consume sufficient amounts through food may initiate a cascade of harmful changes leading to multiorgan dysfunction. Iodine Biochemical Importance The biochemistry of iodine (I) in human metabolism is associated with the attainment of thyroid hormones, thyroxine (T4) and triiodothyronine (T3). These hormones form

fundamental regulators of metabolic rate, cellular energy production, neurological development, and many other biological processes. Thus, iodine cannot be synthesized from other substances in the human body, and that is why it relies on food sources or supplements that are intended to provide adequate amounts of this nutrient. The presence of iodine deficiency shows great variation geographically, with some areas falling more significantly behind. Areas that are mountainous and/or situated further inland are often characterised by lower soil iodine concentrations, thus presenting important nutritional risks to resident populations. Widespread iodine deficiency disorders are especially prevalent in areas with wide scale agricultural production on iodine depleted soils. Coastal and marine ecosystems, on the other hand, tend to have greater iodine availability via seafood and marine plants.

Fetal and early childhood stages are the critical periods for developmental effects of iodine deficiency. Maternal iodine status, in turn, has a direct impact on embryonic and fetal neurological development; inadequate intake can lead to major cognitive deficits. Congenital hypothyroidism is a severe clinical consequence of prenatal iodine deficiency that can lead to irreversible intellectual disabilities, growth retardation, and neurological impairment. Goiter, or an abnormal enlargement of the thyroid gland, is a classic and readily observable marker of chronic iodine deficiency. The thyroid becomes progressively enlarged, forming a characteristic swelling of the neck, as the thyroid tries to compensate for decreased production of the hormone. Goiter alone, however, is not life threatening; rather, it is a symptom of metabolic dysregulation that can lead to long-term health impairments. Public health interventions for iodine deficiency have resulted primarily from universal salt iodization programs. Governments can efficiently rectify population-level nutrition deficits by requiring appropriate minimum iodine levels in commercially distributed salt. These programs have proven highly effective at preventing iodine deficiency disorders, with many countries on track to eradicate health risk completely.

And the metabolic disruptions of iodine deficiency extend beyond those immediate workings of iodine in the body. Chronic iodine deficiency during these important development windows can cause permanent reductions in cognition, which can result in decreased economic productivity for the individual and society. Chronic iodine deficiency–which according to researches, leads to reduced average IQ scores for MATS Center For Distance & Online Education, MATS University

Notes



populations affected by it-could prove an enormous long-term burden on human society. There are various strategies in methodology for the diagnosis of iodine deficiency. Urinary iodine concentration is the main screening tool, giving relatively quick information about the nutritional status of the population. Evaluations of thyroid hormone levels - particularly TSH, thyroxine and triiodothyronine - provide broader metabolic insights. Protocols for management of iodine deficiency disorders usually include a combination of explored in emerging research. A new generation of interventions targeting vitamin A and iodine deficiency disorders is anticipated with the application of agricultural biotechnology, nutritional science, and public health interventions. Deficiencies in vitamin A and iodine are complex nutritional challenges with multiple causal factors, encompassing biology, culture, governance, and systems, and accordingly lead to complex solutions that require multisectoral, multidisciplinary, and cross-discipline strategies and interactions. Effective interventions require complex strategies that combine medical science, public health policy, agricultural innovation and community-based nutritional education. knowledge and research can be leveraged to create informed health policies and interventions.

SELFASSESSMENT QUESTIONS

Multiple Choice Questions (MCQs):

- 1. What does the term "aetiology" refer to?
- a) Study of nutrition
- b) Study of disease causes
- c) Study of food habits
- d) Study of vitamins
- 2. Which of the following is a major cause of undernutrition?
- a) Overeating
- b) Lack of physical activity

- c) Inadequate intake of essential nutrients
- d) Genetic factors
- 3. What is a common clinical feature of undernutrition in children?
- a) Obesity
- b) Stunted growth
- c) High energy levels
- d) Increased muscle mass
- 4. The Integrated Child Development Services (ICDS) Scheme primarily focuses on:
- a) Higher education
- b) Food processing
- c) Maternal and child nutrition
- d)Adult employment
- 5. Which program is designed to improve nutrition levels among school-going children?
- a) National Rural Health Mission
- b) Mid-Day Meal Programme
- c) Swachh Bharat Abhiyan
- d) Pradhan Mantri Awas Yojana
- 6. Anaemia is caused due to a deficiency of:
- a) Vitamin A

b) Iron





c) Calcium d) Protein 7. Which vitamin deficiency leads to night blindness? a) Vitamin C b) Vitamin B12 c) Vitamin A d) Vitamin D 8. The major cause of Iodine Deficiency Disorder (IDD) is: a) Excessive protein intake b) Lack of iodine in the diet c) Overeating carbohydrates d) High cholesterol levels 9. The Mid-Day Meal Programme (MDMP) aims to: a) Provide employment opportunities b) Improve school attendance and nutrition c) Reduce obesity among children d) Promote higher education in rural areas 10. Which organization is responsible for implementing the National Nutrition Policy in India? a) WHO

b) Ministry of Health and Family Welfare

d) NITI Aayog

Short Answer Type Questions:

- 1. Define the term "aetiology" and its importance in nutrition.
- 2. What are the major causes of undernutrition in children?
- 3. List three clinical features of undernutrition in adults.
- 4. Explain the role of ICDS in improving child nutrition.
- 5. What is the objective of the Mid-Day Meal Programme?
- 6. Mention two national programs for the prevention of anaemia.
- 7. How does Vitamin A deficiency affect human health?
- 8. What are the major symptoms of iodine deficiency?
- 9. Why is undernutrition a major public health concern in India?
- 10. How can government policies help in reducing undernutrition?

Long Answer Type Questions:

- Define undernutrition and discuss its causes, prevalence, clinical features, and preventive strategies.
- Explain the significance of the Integrated Child Development Services (ICDS) Scheme in addressing malnutrition.
- 3. Discuss the Mid-Day Meal Programme (MDMP) and its impact on child nutrition and education.
- 4. What are the national programs for the prevention of anaemia, and how do they help in improving public health?





5. Describe the effects of Vitamin A deficiency and the initiatives taken to prevent it in India. NU
6. Explain the causes, effects, and prevention

of iodine deficiency



REFERENCES

Nutrition for Health (Generic Elective Course)

Module 1: Basic Concepts in Food and Nutrition

- 1. Whitney, E., & Rolfes, S.R. (2023). Understanding Nutrition (16th ed.). Cengage Learning.
- McGuire, M., & Beerman, K.A. (2022). Nutritional Sciences: From Fundamentals to Food (4th ed.). Cengage Learning.
- 3. Srilakshmi, B. (2020). Nutrition Science (6th ed.). New Age International Publishers.
- 4. Gibney, M.J., Lanham-New, S.A., Cassidy, A., & Vorster, H.H. (2021). Introduction to Human Nutrition (3rd ed.). Wiley-Blackwell.
- 5. Shils, M.E., & Shike, M. (2019). Modern Nutrition in Health and Disease (11th ed.). Lippincott Williams & Wilkins.

Module 2: Nutrients

- 1. Gropper, S.S., & Smith, J.L. (2022). Advanced Nutrition and Human Metabolism (8th ed.). Cengage Learning.
- 2. Stipanuk, M.H., & Caudill, M.A. (2018). Biochemical, Physiological, and Molecular Aspects of Human Nutrition (4th ed.). Elsevier.
- 3. Wardlaw, G.M., & Smith, A.M. (2021). Contemporary Nutrition (11th ed.). McGraw-Hill Education.
- 4. Thompson, J., & Manore, M. (2020). Nutrition: An Applied Approach (6th ed.). Pearson.
- 5. Byrd-Bredbenner, C., Moe, G., Beshgetoor, D., & Berning, J. (2019). Wardlaw's Perspectives in Nutrition (11th ed.). McGraw-Hill Education.

Module 3: Food Adulteration

- 1. Lawley, R., Curtis, L., & Davis, J. (2021). Food Safety Hazards and Controls (3rd ed.). Royal Society of Chemistry.
- 2. Mudambi, S.R., & Rajagopal, M.V. (2019). Food Science (3rd ed.). New Age International Publishers.
- 3. Srilakshmi, B. (2022). Food Science (8th ed.). New Age International.



- 4. Schmidt, R.H., & Rodrick, G.E. (2020). Food Safety Handbook. Wiley-Interscience.
- 5. Jha, S.N. (2021). Rapid Detection of Food Adulterants and Contaminants. Academic Press.

Module 4: Nutritional Problems and Related Nutrition Programmes

- 1. Shekar, M., & Kakietek, J. (2021). Nutrition and Health in a Developing World (2nd ed.). Humana Press.
- 2. Mehta, R. (2019). Textbook of Nutrition in Health and Disease. Jaypee Brothers Medical Publishers.
- 3. Bamji, M.S., Krishnaswamy, K., & Brahmam, G.N.V. (2023). Textbook of Human Nutrition (5th ed.). Oxford & IBH Publishing.
- 4. Swaminathan, M. (2018). Advanced Textbook on Food and Nutrition (Vol. 1 & 2). The Bangalore Printing and Publishing Co. Ltd.
- 5. Vir, S.C. (2022). Public Health Nutrition in Developing Countries. Woodhead Publishing India.

MATS UNIVERSITY MATS CENTER FOR OPEN & DISTANCE EDUCATION

UNIVERSITY CAMPUS : Aarang Kharora Highway, Aarang, Raipur, CG, 493 441 RAIPUR CAMPUS: MATS Tower, Pandri, Raipur, CG, 492 002

T : 0771 4078994, 95, 96, 98 M : 9109951184, 9755199381 Toll Free : 1800 123 819999 eMail : admissions@matsuniversity.ac.in Website : www.matsodl.com

